



Statistical Publication

NSW Inmate Census 2024

Summary of Characteristics

Crichton Smith Helen Tang

Statistical Publication No. 53 May 2025 ISSN 2653-8164

Corrections Research Evaluation and Statistics
Corrective Services NSW

About the NSW Inmate Census

This publication contains summary statistics of inmates managed by Corrective Services NSW (CSNSW) held in full-time custody in gazetted correctional centres, transitional centres and police/court complexes in New South Wales at **midnight on 30 June**. Detailed statistics for the Inmate Census and technical notes for data in this publication are provided in the Inmate Census download file at:

https://correctiveservices.dcj.nsw.gov.au/resources/research-and-reports/corrections-research-evaluation-and-statistics.html.

Part A: Full-time custody inmates

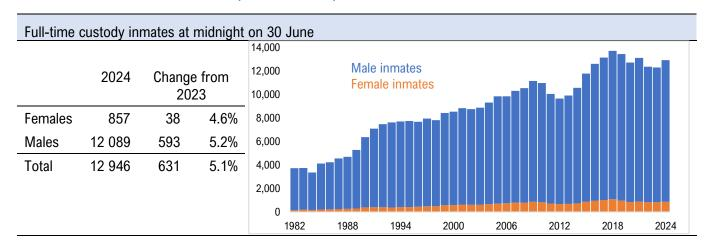
1.	Inmate characteristics	. 4
2.	Legal characteristics	. 7
3.	Inmate management	11
Part	B: Aboriginal inmates in full-time custody	
4.	Inmate characteristics	14
5.	Legal characteristics	17
6.	Inmate management	20

Part A

Full-time Custody Inmates

Inmates held in gazetted correctional centres, transitional centres and police/court complexes in NSW at Midnight 30 June

1. Inmate Characteristics (all inmates)

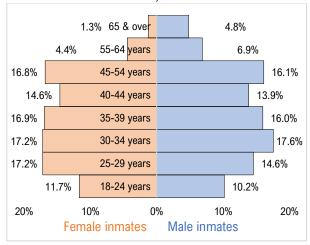


Age of inmates, 2024

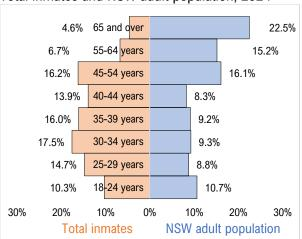
Median age

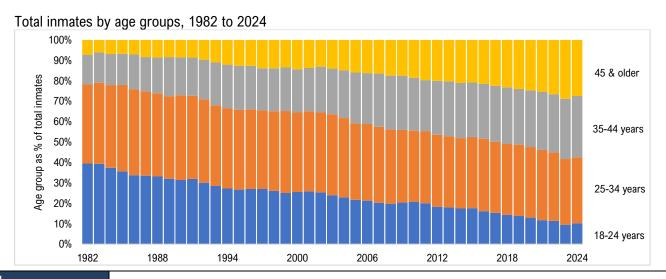
Female inmates 36 years 3 months Male inmates 37 years 5 months

Female and male inmates, 2024

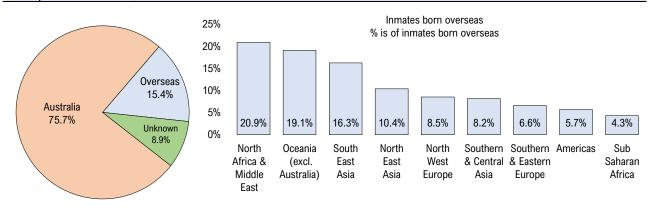


Total inmates and NSW adult population, 2024



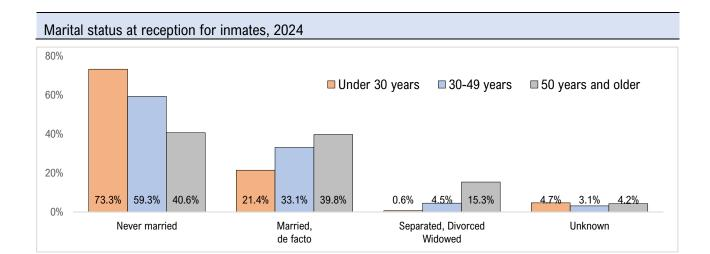


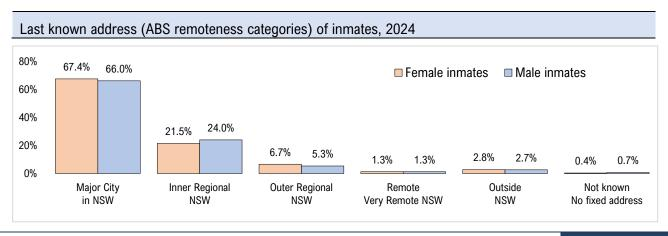
Birthplace of inmates, 2024

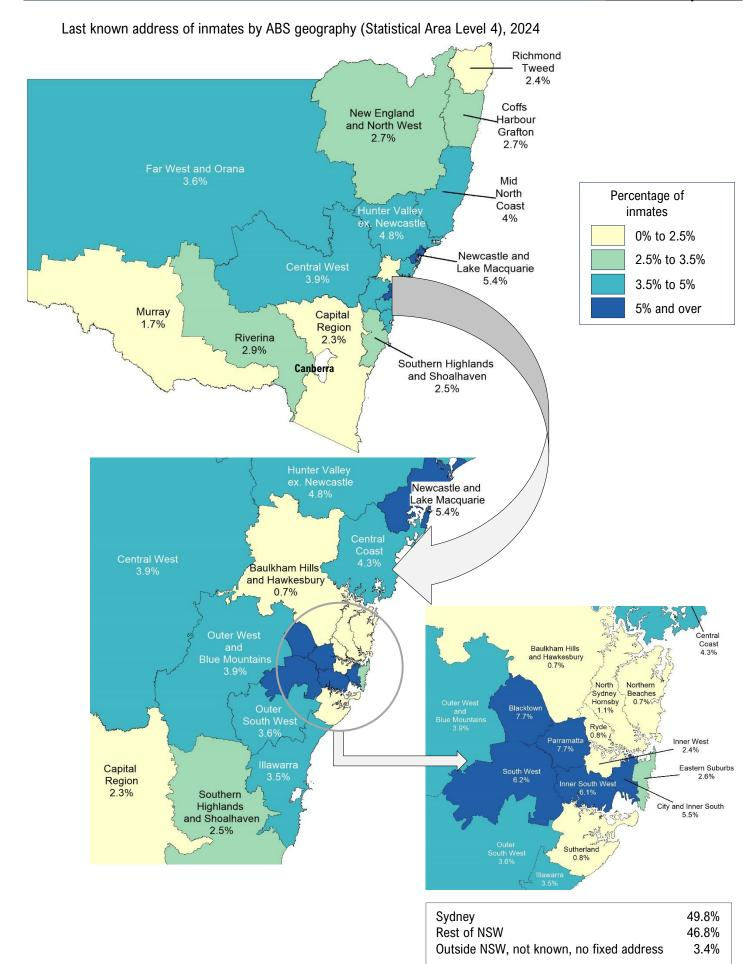


Most common countries of birth for female and male inmates, 2024

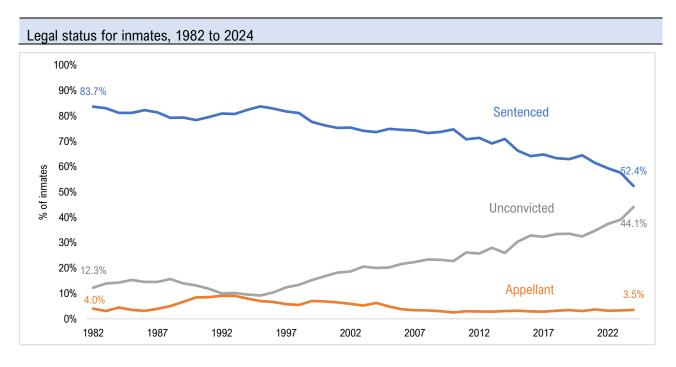
Females	No.	Males	No.
Australia	666	Australia	9 140
Vietnam	14	New Zealand	192
New Zealand	13	Vietnam	142
China (excludes SARs and Taiwan)	12	China (excludes SARs and Taiwan)	132
Philippines	7	Lebanon	117
Sudan	6	England	89
United States of America	6	Iraq	80
		Iran	73
		Fiji	62

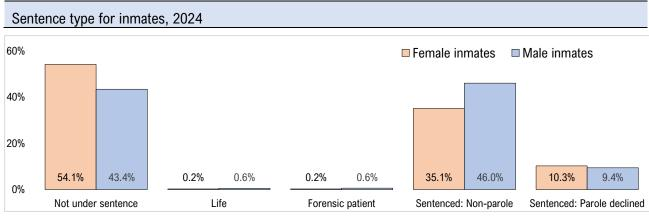


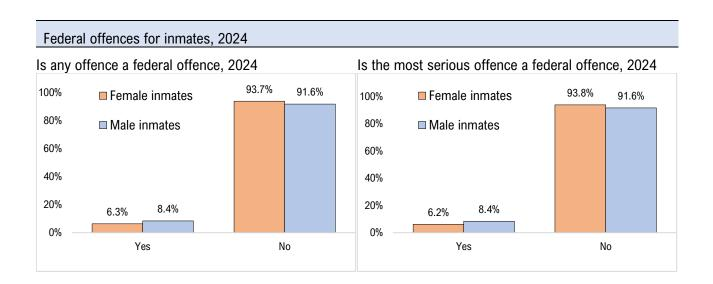




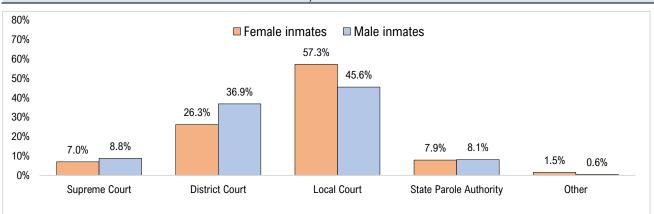
2. Legal Characteristics (all inmates)



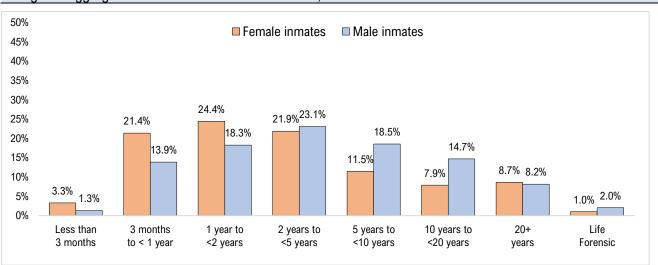




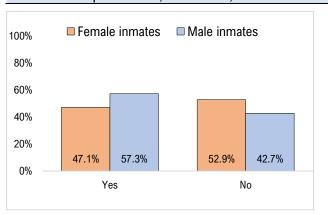
Level of court for most serious offence for inmates, 2024



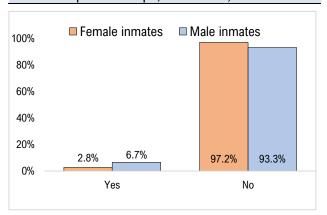
Length of aggregate sentence for sentenced inmates, 2024



Prior adult imprisonment, all inmates, 2024

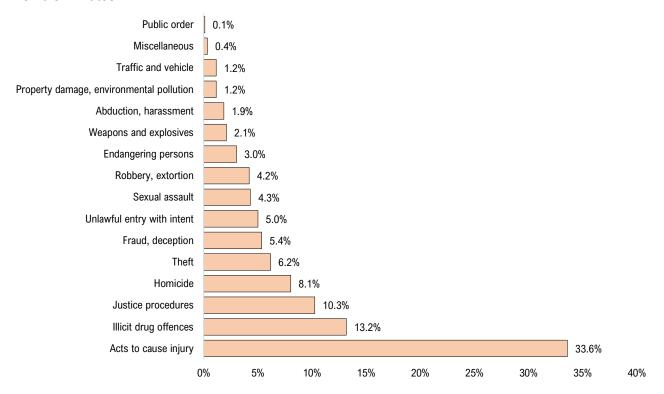


Breach of parole/escape, all inmates, 2024

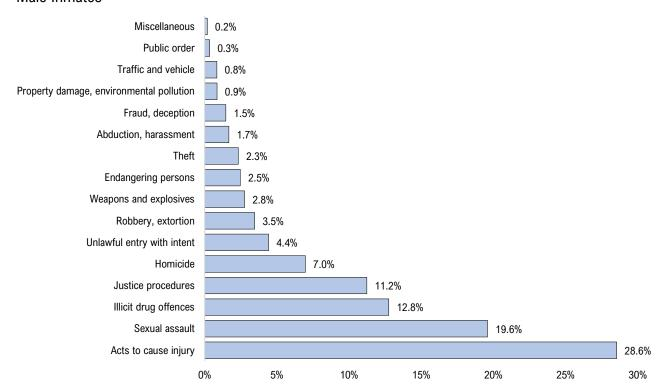


Most serious offence for inmates, 2024

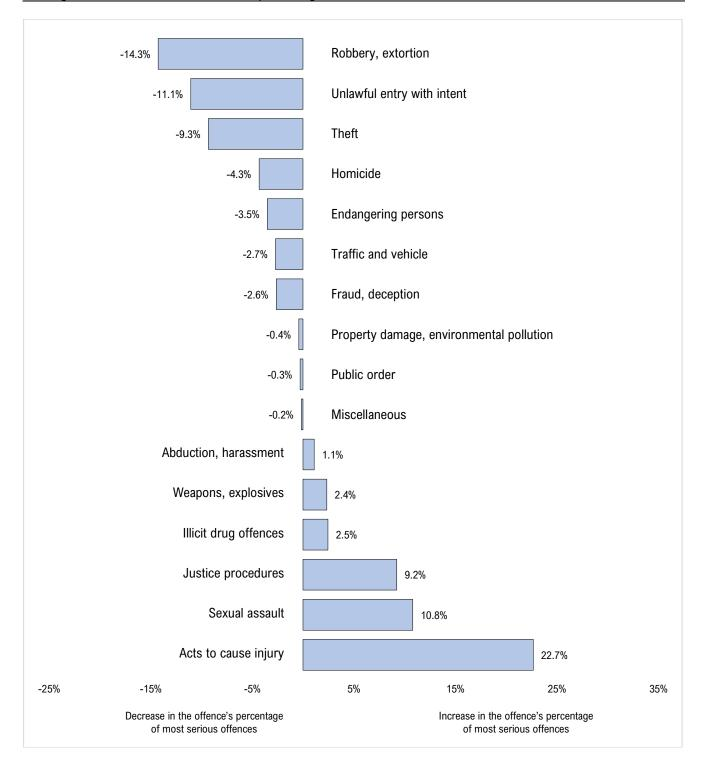
Female Inmates



Male Inmates

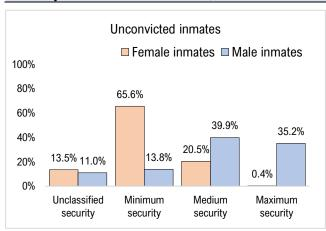


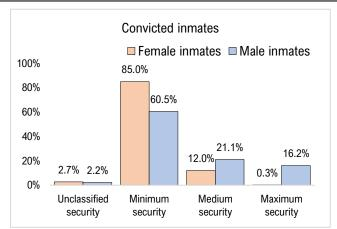
Change from 1982 to 2024 in the total percentage of most serious offence for all inmates

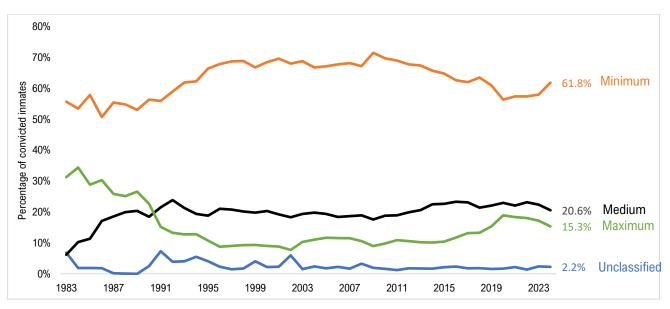


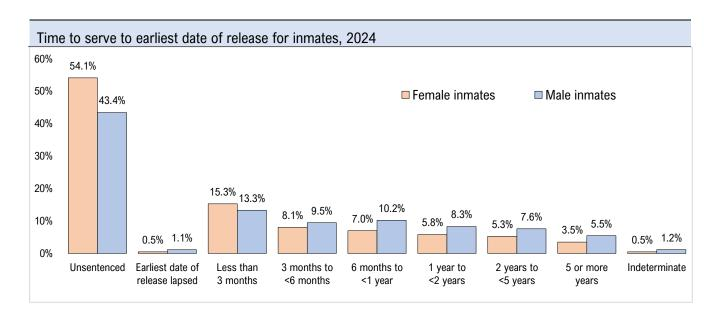
3. Inmate management (all inmates)

Security classification for inmates, 2024

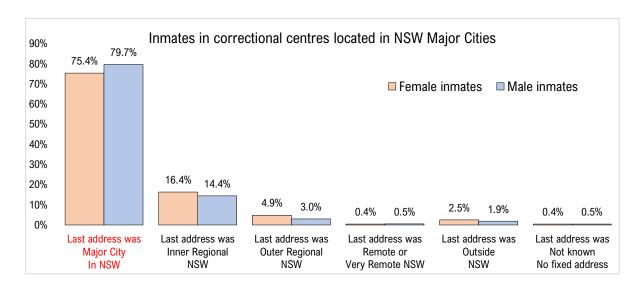


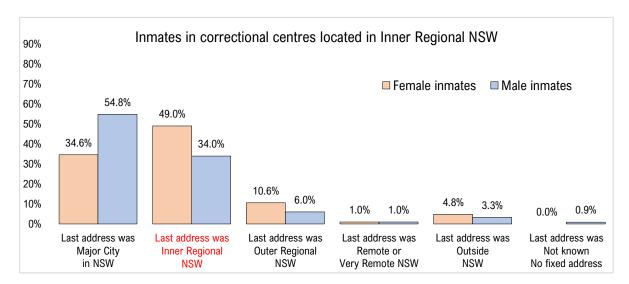


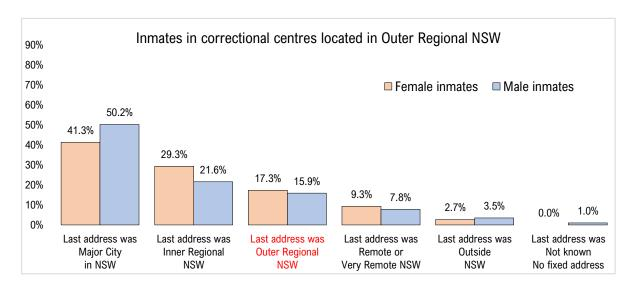




Last known address for inmates in correctional centres (remoteness categories), 2024







Part B

Aboriginal Inmates

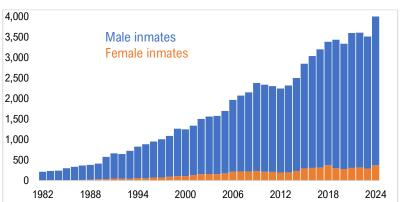
Aboriginal inmates held in gazetted correctional centres, transitional centres and police/court complexes in NSW at Midnight 30 June

An inmate is recorded as Aboriginal where they have identified as such by self-report in any current or previous episode of imprisonment. Aboriginal includes Aboriginal and/or Torres Strait Islander inmates.

4. Inmate Characteristics (Aboriginal inmates)

Full-time custody Aboriginal inmates at midnight on 30 June

	2024	Change from 2023		
Females	375	81	27.6%	
Males	3 813	594	18.5%	
Total	4 188	675	19.2%	

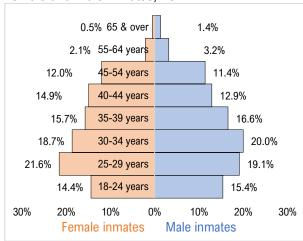


Age of Aboriginal inmates, 2024

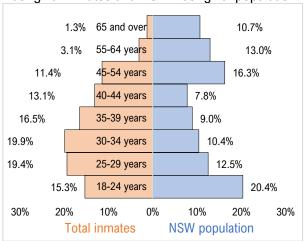
Median age

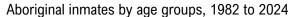
Female inmates 33 years 4 months Male inmates 33 years 9 months

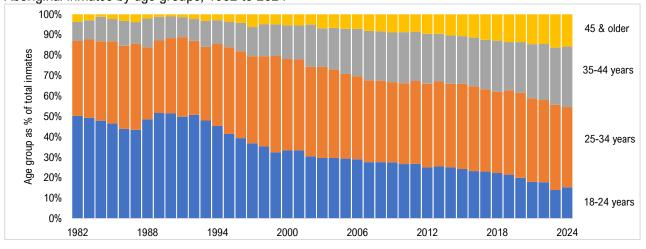
Female and male inmates, 2024



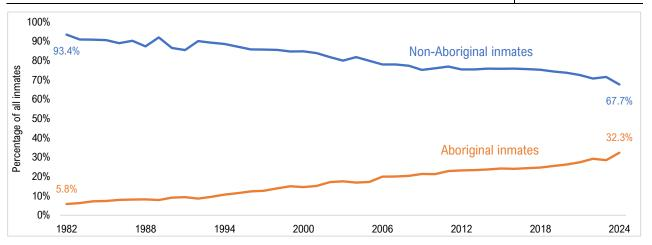
Aboriginal inmates and NSW Aboriginal population

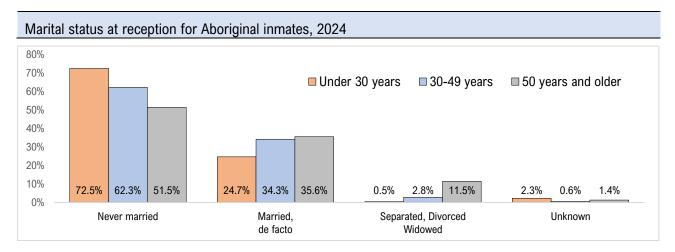


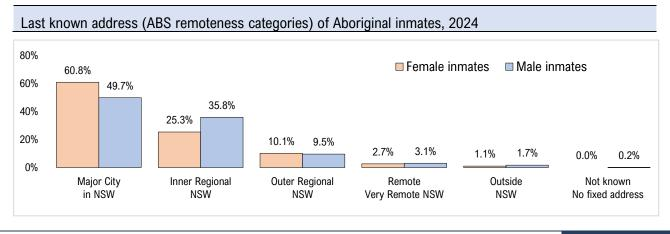


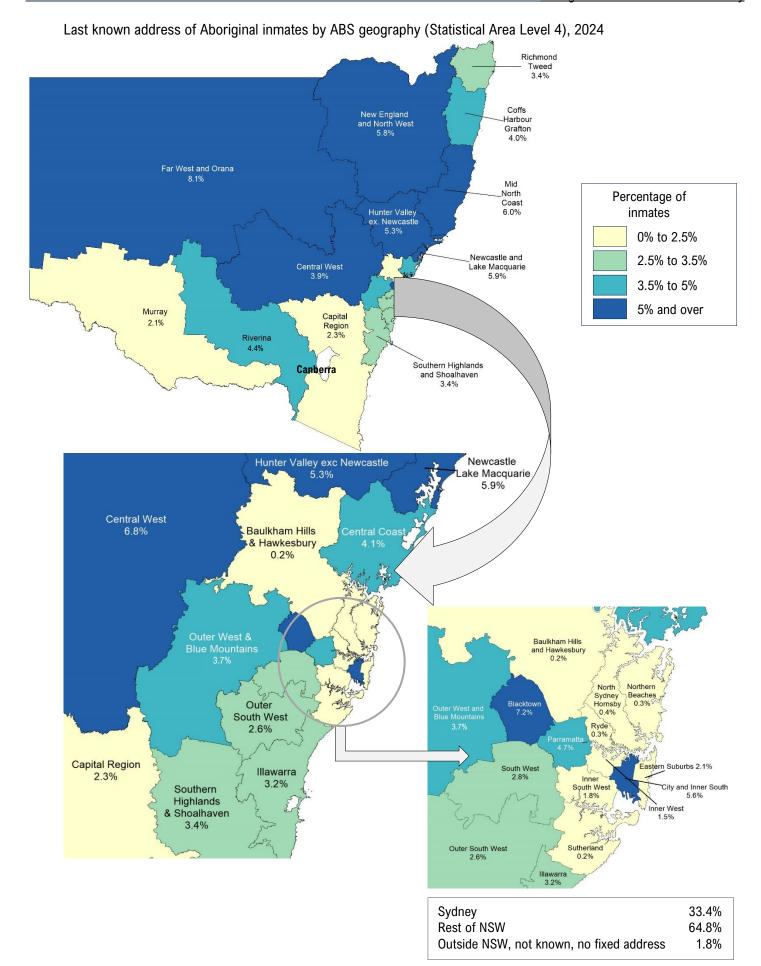


Indigenous status of all inmates, 2024										
	Female		Male		Total					
Aboriginal	269	31.4%	2 137	17.7%	2 406	18.6%				
Torres Strait Islander	3	0.4%	102	0.8%	105	0.8%				
Aboriginal and Torres Strait Islander	103	12.0%	1 574	13.0%	1 677	13.0%				
Total Aboriginal	375	43.8%	3 813	31.5%	4 188	32.3%				
Non-Aboriginal	478	55.8%	8 228	68.1%	8 706	67.2%				
Status unknown/not stated	4	0.5%	48	0.4%	52	0.4%				
Total	857	100%	12 089	100%	12 946	100%				

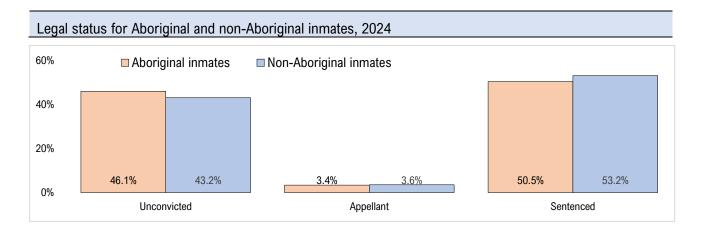


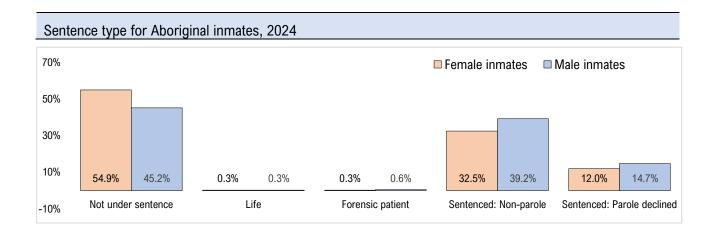


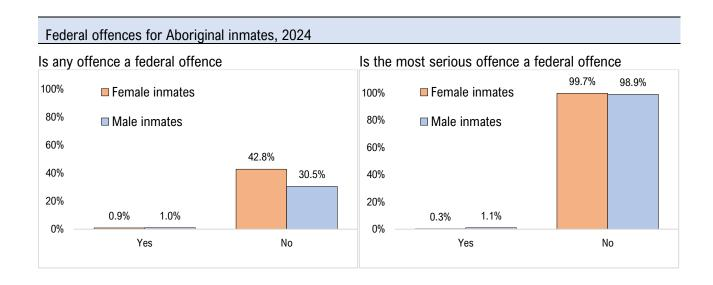




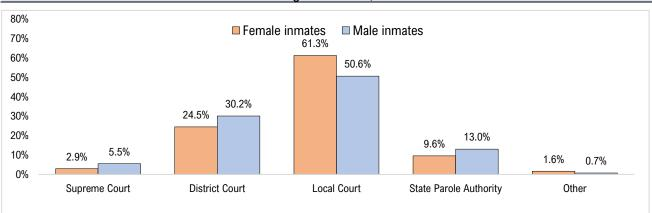
5. Legal Characteristics (Aboriginal inmates)



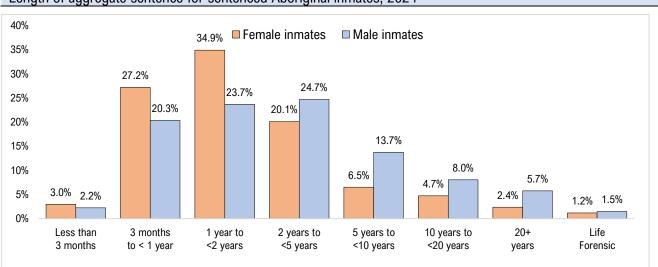




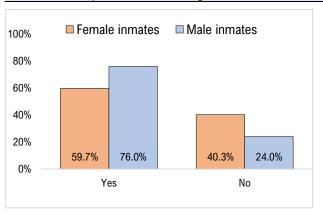




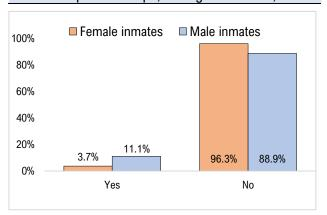
Length of aggregate sentence for sentenced Aboriginal inmates, 2024



Prior adult imprisonment, Aboriginal inmates, 2024

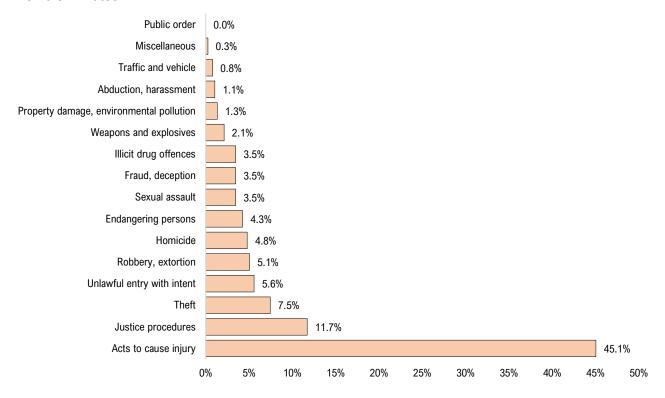


Breach of parole/escape, Aboriginal inmates, 2024

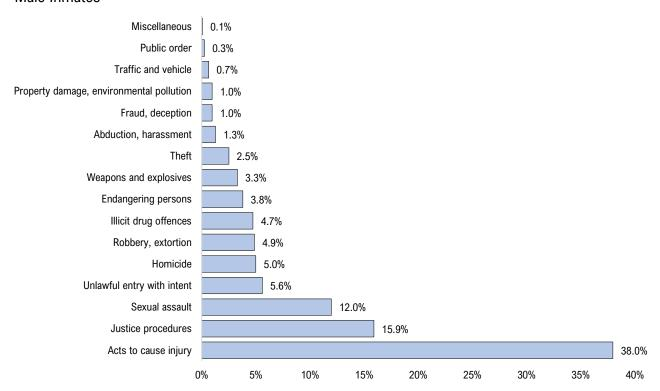


Most serious offence for Aboriginal inmates, 2024

Female Inmates

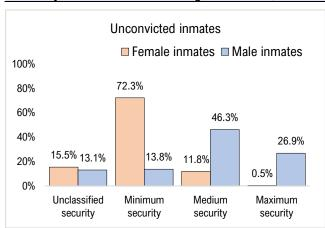


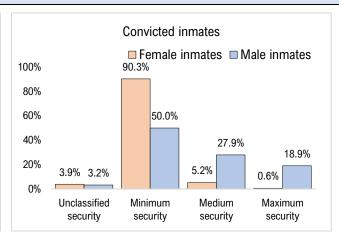
Male Inmates

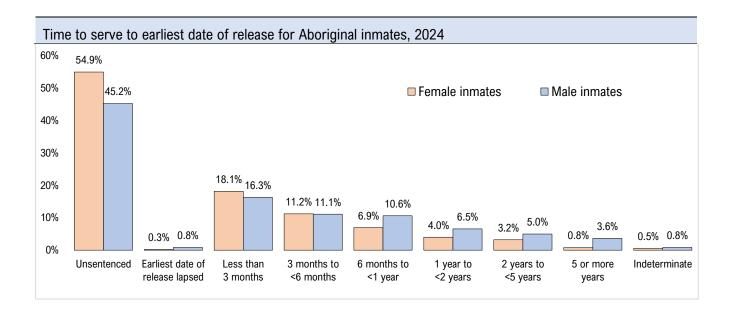


6. Inmate management (Aboriginal inmates)

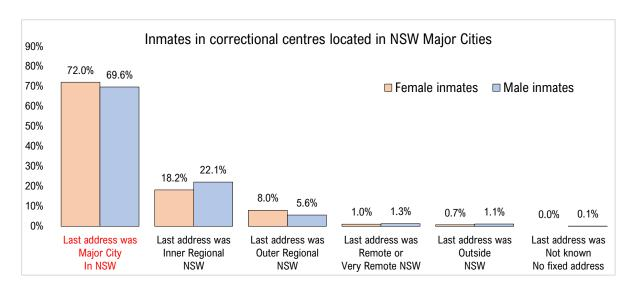
Security classification for Aboriginal inmates, 2024

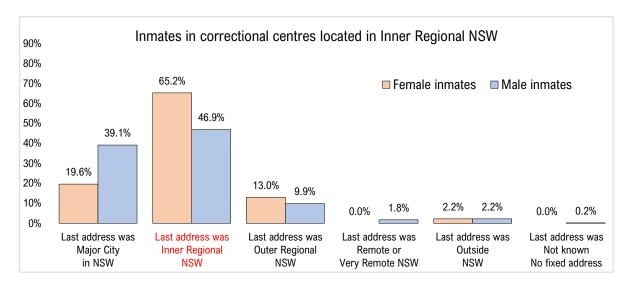


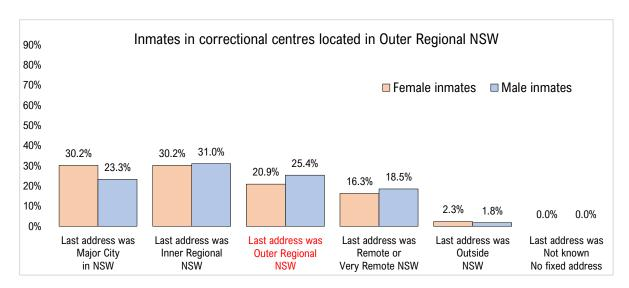




Last known address for Aboriginal inmates in correctional centres (remoteness categories), 2024











Statistical Publication No. 53 ISSN 2653-8164 © Corrective Services NSW

Corrections Research, Evaluation & Statistics Delivery Performance & Culture Corrective Services NSW Locked Bag 5000 Parramatta NSW Australia 2124 Telephone: (02) 8346 1556 Email:

research. enquiries @corrective services.nsw.gov. au