

Statistical Publication

NSW Inmate Census 2001: Summary of Characteristics

Simon Corben

Statistical Publication No.23 April 2002 ISSN 0814 1215

NSW Department of Corrective Services

NSW INMATE CENSUS 2001

Summary of Characteristics

Simon Corben Data Manager Research and Statistics Unit

April 2002

Statistical Publication No. 23 ISSN 0814 1215

© NSW Department of Corrective Services

Research and Statistics Unit NSW Department of Corrective Services Level 11, 24 Campbell Street, SYDNEY NSW 2000

Telephone: (02) 9289 - 1553Facsimile: (02) 9289 - 1590E-mail:simon.corben@dcs.nsw.gov.au
research.enquiries@dcs.nsw.gov.auWeb:http://www.dcs.nsw.gov.au

Table of Contents

| Explan | atory notes | | İ |
|--------|-----------------|---|----|
| 1. | All inmates (in | cludes periodic detainees) | |
| | | Statistical summary | |
| | Table 1.1 | Demographic characteristics | |
| | Table 1.2 | Legal status characteristics | |
| | Table 1.3 | Characteristics of offences and sentences | |
| | Table 1.4 | Inmate security classification | |
| | Table 1.5 | Location and correctional centre security classification | |
| | Table 1.6 | Country of birth | |
| | Table 1.7 | Statistical subdivision (SSD) of last known address | 16 |
| 2. | Full-time custo | ody inmates | |
| | | Statistical summary | 21 |
| | Table 2.1 | Demographic characteristics | 22 |
| | Table 2.2 | Legal status characteristics | |
| | Table 2.3 | Characteristics of offences and sentences | 24 |
| | Table 2.4 | Inmate security classification | 26 |
| | Table 2.5 | Location and correctional centre security classification | 27 |
| | Table 2.6 | Country of birth | 28 |
| | Table 2.7 | Statistical subdivision (SSD) of last known address | 33 |
| 3. | Periodic detair | nees | |
| | | Statistical summary | 37 |
| | Table 3.1 | Demographic characteristics | |
| | Table 3.2 | Legal status characteristics | |
| | Table 3.3 | Characteristics of offences and sentences | |
| | Table 3.4 | Location and classification of detainees | 41 |
| | Table 3.5 | Country of birth | 42 |
| | Table 3.6 | Statistical subdivision (SSD) of last known address | 45 |
| 4. | Parramatta Tra | Insitional Centre | 49 |
| 5. | Police/court co | omplexes | 53 |
| 6. | Most serious o | offence by aggregate sentence length (sentenced inmates) or | |
| | | time in custody (unsentenced inmates) | |
| | Table 6.1.1 | Most serious offence by aggregate sentence imposed - | |
| | | Sentenced male inmates in full-time custody | 57 |
| | Table 6.1.2 | Most serious offence by aggregate sentence imposed - | |
| | | Sentenced female inmates in full-time custody | 58 |
| | Table 6.1.3 | Most serious offence by aggregate sentence imposed - | |
| | | All sentenced inmates in full-time custody | 59 |
| | Table 6.2.1 | Most serious offence by aggregate sentence imposed - | |
| | | Sentenced male inmates in full-time custody (percentage) | 60 |

| Table 6.2.2 | Most serious offence by aggregate sentence imposed - | |
|-------------|--|----|
| | Sentenced female inmates in full-time custody (percentage) | 61 |
| Table 6.2.3 | Most serious offence by aggregate sentence imposed - | |
| | All sentenced inmates in full-time custody (percentage) | 62 |
| Table 6.3.1 | Most serious offence by aggregate sentence imposed - | |
| | Sentenced male detainees in periodic detention | 63 |
| Table 6.3.2 | Most serious offence by aggregate sentence imposed - | |
| | Sentenced female detainees in periodic detention | 64 |
| Table 6.3.3 | Most serious offence by aggregate sentence imposed - | |
| | All sentenced detainees in periodic detention | 65 |
| Table 6.4.1 | Most serious offence by time in custody - | |
| | Unsentenced male inmates in full-time custody | 66 |
| Table 6.4.2 | Most serious offence by time in custody - | |
| | Unsentenced female inmates in full-time custody | 67 |
| Table 6.4.3 | Most serious offence by time in custody - | |
| | All unsentenced inmates in full-time custody | 68 |
| | | |

7. Population trends

| Trends in the gender of the inmate population | |
|--|---|
| (includes periodic detainees) | 71 |
| Trends in inmate custodial programs (includes period detainees) | 71 |
| Trends in the Aboriginal/TSI status of inmates (includes period detainees) | 72 |
| Trends in the legal status of inmates (includes period detainees) | 72 |
| Trends in the security classification of convicted inmates | |
| (excludes period detainees) | 73 |
| Trends in the most serious offence (includes period detainees) | 73 |
| Trends in the Aboriginality status of inmates, 1982 to 2001 | 74 |
| Trends in the Aboriginal and Torres Strait Islander inmate population; | |
| 1982 to 2001 (all inmates) | 75 |
| | (includes periodic detainees) Trends in inmate custodial programs (includes period detainees) Trends in the Aboriginal/TSI status of inmates (includes period detainees) Trends in the legal status of inmates (includes period detainees) Trends in the security classification of convicted inmates (excludes period detainees) Trends in the most serious offence (includes period detainees) Trends in the Aboriginality status of inmates, 1982 to 2001 |

Appendix

EXPLANATORY NOTES

(a) General information

The New South Wales Inmate Census was conducted as part of the National Australian Prison Census for the 30th June 2001. The proposal for a National Prison Census first emerged at a Correctional Administrators meeting in Melbourne in September 1980 as an offshoot from a review of correctional statistics. Preliminary technical discussions were held in December 1980 and a formal proposal went to the Ministers Conference held in New Zealand in April/May 1981. The Ministers discussed the proposed census at some length and finally agreed to conduct the first Australian National Prison Census on 30th June 1982 and that an inmate census should continue to be conducted annually.

(b) Scope of data collection

This publication contains summary statistics of inmates held in full-time custody in gazetted correctional centres in New South Wales at midnight on the 30th June 2001 and of inmates with a "live" order for periodic detention for the week ending Sunday 1st July 2001. Full-time inmates on the Work Release II programme (where the inmate lives at home and works at a correctional centre) have been included. Inmates temporarily absent from a correctional centre under s26 of the Crimes (Administration of Sentences) Act, 1999 have been excluded with the exception of those inmates housed at the Parramatta Transitional Centre. These inmates are shown separately (see Section 4) and are not included in any totals. Inmates housed in police/court complexes (places of detention not gazetted as correctional centres) under the supervision of Departmental staff have been included separately (Section 5). These inmates have not been included in any totals for inmates held in gazetted correctional centres.

(c) Concept of an episode of imprisonment

Statistical information describing inmate legal status, type of sentence, court type, sentence terms, most serious offence etc. all relate to the episode of imprisonment current at the 30th June 2001. For the purposes of this publication, an episode of imprisonment is taken as a continuous period of imprisonment within an adult correctional centre in NSW.

In distinguishing between the current and any previous episode of imprisonment the following rules were applied:

- i. for inmates held in custody for breach of a parole or licence order relating to a previous period(s) of imprisonment, the previous period(s) of imprisonment is/are excluded from the current episode (this rule changed in 1998, refer to explanatory note (k));
- ii. any period of imprisonment prior to a release to a court where the inmate was subsequently freed without having been returned to a correctional centre within 1 day, was excluded from the current episode;
- iii. any period of imprisonment prior to a release to police custody where the inmate was subsequently freed without having been returned to a correctional centre within 5 days, was excluded from the current episode;
- iv. any period of imprisonment prior to release on bail, on a bond or to immigration authorities was excluded from the current episode;

- v. any period of imprisonment prior to transfer to an institution other than a NSW correctional centre (e.g. a psychiatric hospital, juvenile or interstate institution) was excluded from the current episode;
- vi. for inmates who had escaped from a correctional centre and had been subsequently returned to custody, the episode of imprisonment current at the time of the escape was included in the current episode.

(d) Known prior imprisonment as an adult

For the purposes of this publication known prior imprisonment includes any episode of imprisonment within a gazetted NSW adult correctional centre, including periodic detention centres. Prior to 1999, this category was based simply on whether a person had any known episode of prior imprisonment as an adult in a gazetted correctional centre in NSW. A hierarchy of sub-categories of known prior imprisonment based on custodial program and legal status was introduced in 1999. Where there is more than one period of prior imprisonment of a particular sub-category, the highest sub-category is used. The sub-categories, from lowest to highest, are:

- i. an episode of periodic detention;
- ii an episode on remand in a full-time correctional centre;
- iii. an episode in full-time custody for fine default;
- iv. an episode in full-time custody under sentence.

(e) English speaking status of country of birth

Country of birth classification is based on the Standard Australian Classification of Countries (SACC) (Australian Bureau of Statistics Catalogue No: 1269.0, ABS 1998). English speaking status of the country of birth is based on the "Main English speaking countries" as identified in ABS publication "Australian Standard Classification of Countries for Social Statistics" (ASCCSS) (ABS Catalogue No. 1269.0). The main English speaking countries comprise: Australia, Canada, New Zealand, Republic of Ireland, South Africa, United Kingdom (Channel Islands, England, Scotland, Wales and Northern Ireland) and the United States of America.

(f) Legal status

For the purpose of this publication, inmates have been classified to the following eight legal status categories:

- i. under sentence no appeal;
- ii. convicted but awaiting sentence;
- iii. awaiting result of appeal against conviction or sentence;
- iv. detained as a forensic patient;
- v. unconvicted (awaiting court hearing/trial);
- vi. awaiting deportation;
- vii. awaiting extradition to another jurisdiction; or
- viii. civil inmate (held in custody for an offence other than a criminal offence).

(g) Type of sentence

This item relates to the aggregate sentence imposed (see explanatory note (I)). The category "Life sentence" includes (a) persons with an "existing Life sentence" (i.e. those sentenced to Life imprisonment under the legislation preceding the Life Sentences Amendment Act, 1989 and who have yet to have the sentence redetermined by the Supreme Court), (b) persons sentenced to "Natural Life" under the Crimes Act, 1900 as amended by the Life Sentences Amendment Act, 1989 and (c) persons who have had an "existing Life sentence" redetermined to a sentence composed of a non-parole period of a term of years and a balance of sentence (i.e. parole period) of "Life".

The category "Forensic patient" includes persons found not guilty by reason of mental illness, persons found unfit to be tried and persons certified to be mentally ill (in terms of the Mental Health Act 1990) whilst being held in custody on remand or under sentence.

Inmates held in full-time custody (convicted or unconvicted) who also have a current order for periodic detention are counted as full-time custody inmates.

Significant legislative amendments affecting the Department came into force on 3 April 2000, repealing a number of Acts of Parliament which the Department administered, namely:

- Correctional Centres Act 1952
- Sentencing Act 1989
- Periodic Detention of Prisoners Act 1981
- Home Detention Act 1996
- Community Service Orders Act 1979.

These Acts were replaced by the following Acts:

- Crimes (Sentencing Procedure) Act 1999
- Crimes (Administration of Sentences) Act 1999.

The consolidation of the sentencing legislation into two Acts was achieved with only minor changes of substance to existing law. With regard to this publication, one effect of the legislative amendments was the removal of the terms "minimum", "additional" and "fixed" used in describing sentence types. Under the new legislation a court, in setting a term of imprisonment, is required to set a "Sentence" period and a "Non-Parole" period. Alternatively, after setting a sentence period a court may decline to set a "Non-Parole" period. In this publication, these sentences are referred to as "Sentence/Non-Parole" and "Sentence/Parole declined" sentence types respectively.

Amendments to the Periodic Detention of Prisoners Act 1981 (Periodic Detention of Prisoners Amendment Act 1998 (No. 43)) enabled courts to set "minimum" and "additional" terms when imposing a sentence to be served by way of periodic detention. These changes were incorporated in the new legislation (Crimes (Sentencing Procedure) Act 1999) with respective changes to the sentence type terminology, as explained above. In this publication, periodic detention sentences are described as either "Periodic (Sentence/Non-Parole)" or "Periodic (Sentence/Parole declined)".

A new fine enforcement system for NSW was introduced from 27 January 1998 under the Fines Act 1996 and is based on a hierarchy of civil and non-custodial sanctions with imprisonment as a sanction of last resort. Inmates with a sentence type of "Fine default" are held only for reason of fine default (i.e. there are no outstanding charges or current sentences).

(h) Level and State of court

This item represents the level and State of court at which the current sentence for the most serious offence was imposed. For unsentenced inmates, the court at which the most recent order for detention for the most serious offence (see explanatory note below) is used. Appeal courts were recorded only where such courts have altered the length of sentence relating to the most serious offence. The court of conviction is shown as Parole Board where the court of most serious offence was recorded as such. Inmates detained for reason of deportation only are shown under "Immigration Authority".

The NSW Drug Court program commenced on February 8, 1999 as a non-custodial program for illicit drug dependant offenders charged with non-violent offences. Inmates shown with a court of "Drug Court" are convicted offenders either (a) held in custody as unsentenced inmates by the Drug Court pending determination of or placement on their program, (b) in custody serving a "sanction" for a breach of the Drug Court order or (c) had had their program terminated and were subsequently ordered by the Drug Court to serve the original suspended sentence by imprisonment in full-time custody.

(i) Classification of offences

In this publication offences have been classified according to the Second Revision of the New South Wales Classification of Offences and of Care and Protection Orders for Children. This classification was developed by the NSW Office of the Australian Bureau of Statistics in collaboration with State authorities and has been used in NSW Correctional Centres and courts statistics since 1973.

As a general rule, a legal charge of attempting, conspiring, or inciting to commit a crime, or aiding in the commission of, or participating as an accessory before the fact to a crime is classified to the offence category to which the crime so attempted, etc. is assigned. However, cases of accessory after the fact to a crime are assigned to the category "Accessory after the fact". While the classification has, of necessity, been abbreviated in the tables that follow, detail of the specific offence groups included within each offence category are given in the Appendix.

(j) Most serious offence

Although an inmate may be held in a correctional centre for a number of different offences, only the most serious offence in the current imprisonment episode has been recorded in these statistics. The most serious offence is the offence for which the longest sentence was imposed for a single count regardless of the possible result of any appeals. Where no sentence had been imposed at 30 June 2001, or two different offences had equal sentences, the offence with the lowest (NSW) offence code number was chosen. Prior to 1998 "Breach of parole/licence" was only taken as the most serious offence when there were no other current convictions for another offence, and was included in the category "Offences against order". Under new counting rules introduced in 1998 (see explanatory note (k)) the offence of "Breach of parole/licence" is treated the same as any other offence.

The counting rule for federal offences changed in 2000. Due to a lack of available information, in previous years all unsentenced inmates were excluded from the count of federal offences (both the counts for any federal offence and a federal most serious offence) regardless of the offence. Since 2000, unsentenced inmates whose most serious offence is a federal offence have been included in this count.

(k) Breach of parole/licence order - new counting rule

A new counting rule for inmates held in custody for offences relating to a breach of parole or licence order was introduced in 1998. In previous years all inmates discharged to parole/licence that had been returned to custody prior to expiration of the parole/licence term were classified as "breach of parole/licence" inmates. Since 1998, only those inmates who had a conviction for Breach of Parole or Licence at the time of the census are classified as "breach of parole/licence" inmates. As in previous years breaches relating to juvenile orders or orders from other jurisdictions (with the exception of the ACT) are excluded from this count.

A new rule for determining "current episode" for inmates held in custody for offences relating to a breach of parole or licence order was also introduced in 1998. In previous publications the current imprisonment episode for these inmates included the previous period(s) of imprisonment relating to the breached order(s). In this publication, these prior episodes are excluded from the current episode of imprisonment. This new rule makes it possible for the most serious offence to be "Breach of Parole" or "Breach of Licence". A new offence category has been created to identify these offenders.

(I) Aggregate sentence

This item represents the longest period that a person may be detained under sentence in the current episode and includes any "balance of sentence" terms. Pending charges that are likely to extend the aggregate sentence are ignored. In the case of an inmate serving the balance of a sentence after revocation of parole or licence, only the balance of the sentence is included, as distinct from publications previous to 1998 where the whole of the original sentence was included (refer to explanatory note (k) above).

The category "Forensic patient" includes all persons with a legal status or sentence type of "Forensic patient". The aggregate sentence length for "Life" and certain "Forensic patient" sentence types is indeterminate as the sentencing court does not impose a sentence expiry date for these sentences (refer to explanatory note (g) above).

(m) Inmate security classification

Inmates in full-time custody are classified in accordance with the Crimes (Administration of Sentences) (Correctional Centres Routine) Regulation 1995 (Clauses 10, 11 and 15), incorporating the classification system for female inmates introduced on 4 July 1997. Inmate classification sub-categories for unsentenced inmates who have been classified were introduced into this publication in 1999. In previous publications all unsentenced inmates were counted as "Remand/Trial" inmates regardless of whether they had been otherwise classified by the Department. In this publication the inmate classification current at the 30 June 2001 is shown. It should be noted that some convicted inmates may have an "unconvicted" inmate classification if they were facing further and more serious charges or they had not been re-classified at the time of the Census.

An administratively based classification system for periodic detainees was introduced into this publication in 1999. Stage 1 classification refers to detainees who are required to attend a periodic detention centre during each detention period. Stage 2 detainees are not required to attend a periodic detention centre during each detention period, instead these detainees stay overnight in their own home and report to a work site or detention centre each day as required. On summary sheets, Maximum security includes all unclassified inmates and both convicted and unconvicted inmates classified as A1, A2, E1. Medium security includes both convicted and unconvicted inmates classified as B, E2 and Category 4 and Minimum security includes both convicted and unconvicted inmates classified as C1, C2, C3 and Category 1, 2 and 3.

Symbols

* represents percentage values of less than 0.05%

Section 1

ALL INMATES

- inmates held in gazetted correctional centres

| 2 2 2 2 |
|------------------|
| 2 |
| 2 |
| 2 |
| 2 |
| 2 |
| |

ALL INMATES Statistical Summary

| 2 2 | TOTAL NUMBER OF GENDER | PERSONS | Male Female | Ç | 81 | '80 87 (93.2% 93 (6.8% | |
|--------|---------------------------|-------------|---|--|------------|--|---|
| 2 | Aboriginality | | | nal/TSI poriginal/TSI wn | 13. 73 | , | 6) |
| 2 | AGE | | 011110 | | | 02 (0.77 | •) |
| | Age group | Mal | е | Fem | ale | Tot | al |
| | Under 18 years | - | - | - | - | - | - |
| | 18 - 24 years | 2113 | 25.8% | 160 | 27.0% | 2273 | 25.9% |
| | 25 - 34 years | 3201 | 39.1% | 231 | 39.0% | 3432 | 39.1% |
| | 35 - 44 years | 1724 | 21.1% | 147 | 24.8% | 1871 | 21.3% |
| | 45 years + | 1149 | 14.0% | 55 | 9.3% | 1204 | 13.7% |
| | Total | 8187 | 100.0% | 593 | 100% | 8780 | 100% |
| 2 | Country of Birth | ł | | ian born eas born wn | | 5988 1836 956 | (68.2%) (20.9%) (10.9%) |
| 2 | ENGLISH SPEAKING | S STATUS OF | COUNTRY | | | | |
| - | | | Austral Other E Non-Er | ian born English speak nglish speakin wn country of | ng country | 5988 495 1341 956 | (68.2%) (5.6%) (15.3%) (10.9%) |
| 2 | PRIOR ADULT IMPR | | | 5 | | | . , |
| 2 | | | Yes | emanu) | | 6022 | (68.6%) |
| | | | No | | | 2758 | (31.4%) |
| 2 | MAXIMUM PERIOD | of Imprison | IMENT | | | | |
| | | | Unsent Periodi Less th 2 to 5 y 5 to 20 20 yea | c detention an 2 years /ears years | ent | 1595 1045 2458 1433 1892 192 165 | (18.2%) (11.9%) (28.0%) (16.3%) (21.5%) (2.2%) (1.9%) |
| 2 | INMATE SECURITY | CLASSIFICAT | | | | | |
| Se | curity level | Convicted | | Unconvict | od | Total | |

| Security level | ecurity level Convicted | | Unco | nvicted | Total | |
|--------------------|-------------------------|-------|------|---------|-------|-------|
| Maximum | 482 | 6.9% | 658 | 37.0% | 1140 | 13.0% |
| Medium | 1137 | 16.2% | 432 | 24.3% | 1569 | 17.9% |
| Minimum | 4197 | 59.9% | 348 | 19.6% | 4545 | 51.8% |
| Unclassified | 141 | 2.0% | 340 | 19.1% | 481 | 5.5% |
| Periodic detention | 1045 | 14.9% | - | - | 1045 | 11.9% |
| Total | 7002 | 100% | 1778 | 100% | 8780 | 100% |

| | | GENDER OF | TOTAL | | | |
|-----------------------------------|-----------|----------------------|---------|--------|------|----------------------|
| | N | lale | Female | | | |
| Age at Census date (years) | | | | | | |
| 18 | 107 | 1.3% | 6 | 1.0% | 113 | 1.3% |
| 19 | 213 | 2.6% | 13 | 2.2% | 226 | 2.6% |
| 20 | 330 | 4.0% | 22 | 3.7% | 352 | 4.0% |
| 21-22 | 725 | 8.9% | 68 | 11.5% | 793 | 9.0% |
| 23-24 | 738 | 9.0% | 51 | 8.6% | 789 | 9.0% |
| 25-29 | 1756 | 21.4% | 138 | 23.3% | 1894 | 21.6% |
| 30-34 | 1445 | 17.7% | 93 | 15.7% | 1538 | 17.5% |
| 35-39 | 1021 | 12.5% | 93 | 15.7% | 1114 | 12.7% |
| 40-44 | 703 | 8.6% | 54 | 9.1% | 757 | 8.6% |
| 45-49 | 456 | 5.6% | 36 | 6.1% | 492 | 5.6% |
| 50-54 | 342 | 4.2% | 10 | 1.7% | 352 | 4.0% |
| 55-59 | 188 | 2.3% | 5 | 0.8% | 193 | 2.2% |
| 60-64 | 101 | 1.2% | 2 | 0.3% | 103 | 1.2% |
| 65 + | 62 | 0.8% | 2 | 0.3% | 64 | 0.7% |
| Aboriginality | | | | | | |
| Aboriginal/Torres Strait Is. | 1189 | 14.5% | 138 | 23.3% | 1327 | 15.1% |
| Non-Aboriginal | 6917 | 84.5% | 454 | 76.6% | 7371 | 84.0% |
| Unknown | 81 | 1.0% | 1 | 0.2% | 82 | 0.9% |
| Known prior imprisonment as | an adult | | | | | |
| Known prior imprisonment | 5628 | 68.7% | 394 | 66.4% | 6022 | 68.6% |
| - full-time custody (convicted) | 4167 | 50.9% | 262 | 44.2% | 4429 | 50.4% |
| - full-time custody (fines) only) | 211 | 2.6% | 23 | 3.9% | 234 | 2.7% |
| - full-time custody (remand) | 1145 | 14.0% | 100 | 16.9% | 1245 | 14.2% |
| - periodic detention | 105 | 1.3% | 9 | 1.5% | 114 | 1.3% |
| No prior imprisonment | 2559 | 31.3% | 199 | 33.6% | 2758 | 31.4% |
| Marital status at reception | 2007 | 011070 | .,, | 001070 | 2700 | 011110 |
| Never married | 4760 | 58.1% | 315 | 53.1% | 5075 | 57.8% |
| Married/de-facto | 2624 | 32.1% | 207 | 34.9% | 2831 | 32.2% |
| Separated | 263 | 3.2% | 29 | 4.9% | 292 | 3.3% |
| Divorced | 380 | 4.6% | 28 | 4.7% | 408 | 4.6% |
| Widowed | 53 | 4.0 <i>%</i> 0.6% | 28 9 | 4.7% | 62 | 4.0 <i>%</i> 0.7% |
| Unknown | 53 107 | | 9 5 | | | |
| | | 1.3% | 5 | 0.8% | 112 | 1.3% |
| English speaking status of co | , | | | | | 10 |
| Australian born | 5570 | 68.0% | 418 | 70.5% | 5988 | 68.2% |
| Other English speaking | 453 | 5.5% | 42 | 7.1% | 495 | 5.6% |
| Non-English speaking | 1284 | 15.7% | 57 | 9.6% | 1341 | 15.3% |
| Country of birth unknown | 880 | 10.7% | 76 | 12.8% | 956 | 10.9% |
| TOTAL | 8187 | 100.0% | 593 | 100.0% | 8780 | 100.0% |

Table 1.1: Demographic characteristics

| | GENDER OF INMATE | | | TOTAL | | |
|--------------------------------|------------------|--------|--------|--------|------|--------|
| | Male | | Female | | | |
| Legal status | | | | | | |
| Under sentence - no appeal | 6146 | 75.1% | 396 | 66.8% | 6542 | 74.5% |
| Appellant | 516 | 6.3% | 51 | 8.6% | 567 | 6.5% |
| Forensic patient | 72 | 0.9% | 4 | 0.7% | 76 | 0.9% |
| Remand/trial | 1419 | 17.3% | 141 | 23.8% | 1560 | 17.8% |
| Awaiting deportation | 31 | 0.4% | 1 | 0.2% | 32 | 0.4% |
| Awaiting extradition | 3 | * | - | - | 3 | * |
| Type of sentence 1 | | | | | | |
| Not under sentence | 1453 | 17.7% | 142 | 23.9% | 1595 | 18.2% |
| Life | 88 | 1.1% | 1 | - | 89 | 1.0% |
| Forensic patient | 72 | 0.9% | 4 | 0.7% | 76 | 0.9% |
| Sentence/Non Parole | 4417 | 54.0% | 256 | 43.2% | 4673 | 53.2% |
| Sentence/Parole declined | 1187 | 14.5% | 112 | 18.9% | 1299 | 14.8% |
| Fine default ² | 3 | * | - | - | 3 | * |
| Periodic (Sen/Non Parole) | 308 | 3.8% | 28 | 4.7% | 336 | 3.8% |
| Periodic (Sen/Parole declined) | 659 | 8.0% | 50 | 8.4% | 709 | 8.1% |
| Level of Court of most seriou | s offence | | | | | |
| Supreme | 1055 | 12.9% | 44 | 7.4% | 1099 | 12.5% |
| District | 3522 | 43.0% | 231 | 39.0% | 3753 | 42.7% |
| Local | 3060 | 37.4% | 264 | 44.5% | 3324 | 37.9% |
| Parole Board | 441 | 5.4% | 45 | 7.6% | 486 | 5.5% |
| Drug Court ³ | 68 | 0.8% | 7 | 1.2% | 75 | 0.9% |
| Children's Court | 5 | 0.1% | - | - | 5 | 0.1% |
| Federal/Other | 4 | * | 2 | 0.3% | 6 | 0.1% |
| Immigration | 32 | 0.4% | - | - | 32 | 0.4% |
| State of Court of most seriou | s offence | | | | | |
| New South Wales | 8024 | 98.0% | 580 | 97.8% | 8604 | 98.0% |
| Victoria | 5 | 0.1% | - | - | 5 | 0.1% |
| Queensland | 13 | 0.2% | - | - | 13 | 0.1% |
| South Australia | 3 | * | - | - | 3 | * |
| Western Australia | 4 | * | 1 | 0.2% | 5 | 0.1% |
| Tasmania | - | - | - | - | - | - |
| Northern Territory | - | - | - | - | - | - |
| Australian Capital Territory | 138 | 1.7% | 12 | 2.0% | 150 | 1.7% |
| TOTAL | 8187 | 100.0% | 593 | 100.0% | 8780 | 100.0% |

| Table | 1.2: Legal | status | characteristics |
|-------|------------|--------|--------------------|
| TUNIO | The Logar | Juna | 01101 00101 151105 |

* Less than 0.05%

1. New legislation (Crimes (Administration of Sentences) Act, 1999) introduced in 2000. See explanatory note (g).

2. New legislation relating to the Fines Act, 1996 was introduced in 1998. See explanatory note (g).

3. Drug Court program commenced on February 8, 1999. See explanatory note (h).

| | GENDER OF INMATE | | | | TOTAL | |
|---------------------------------------|------------------|--------------|--------------|----------------|----------------|--------|
| | N | lale | Fe | male | | |
| Most serious offence ¹ | - | | - | | | |
| Murder | 480 | 5.9% | 22 | 3.7% | 502 | 5.7% |
| Attempt murder | 79 | 1.0% | 1 | 0.2% | 80 | 0.9% |
| Conspiracy to murder | 18 | 0.2% | 2 | 0.3% | 20 | 0.2% |
| Manslaughter | 106 | 1.3% | 15 | 2.5% | 121 | 1.4% |
| Major assault | 776 | 9.5% | 33 | 5.6% | 809 | 9.2% |
| Other assault | 398 | 4.9% | 32 | 5.4% | 430 | 4.9% |
| Rape | 4 | * | - | - | 4 | * |
| Serious sexual assault | 424 | 5.2% | 3 | 0.5% | 427 | 4.9% |
| Incest/carnal knowledge | 107 | 1.3% | - | - | 107 | 1.2% |
| Indecent assault | 92 | 1.1% | - | - | 92 | 1.0% |
| Buggery/bestiality | 31 | 0.4% | - | - | 31 | 0.4% |
| Robbery with major assault | 811 | 9.9% | 50 | 8.4% | 861 | 9.8% |
| Other robbery | 426 | 5.2% | 28 | 4.7% | 454 | 5.2% |
| Fraud | 281 | 3.4% | 56 | 9.4% | 337 | 3.8% |
| Break, enter and steal | 957 | 11.7% | 68 | 11.5% | 1025 | 11.7% |
| Other steal | 704 | 8.6% | 89 | 15.0% | 793 | 9.0% |
| Driving/traffic | 696 | 8.5% | 34 | 5.7% | 730 | 8.3% |
| Offences against order | 363 | 4.4% | 32 | 5.4% | 395 | 4.5% |
| Breach of parole/licence ² | 338 | 4.1% | 42 | 7.1% | 380 | 4.3% |
| Drug offences | 935 | 11.4% | 75 | 12.6% | 1010 | 11.5% |
| Other offences | 161 | 2.0% | 11 | 1.9% | 172 | 2.0% |
| Are there any other offences f | for inmates | whose most s | erious offen | ce is breach o | f parole/licer | nce? |
| Not Breach of Parole | 7849 | 95.9% | 551 | 92.9% | 8400 | 95.7% |
| No other offence (excl. fines) | 111 | 1.4% | 14 | 2.4% | 125 | 1.4% |
| Remand for other offence(s) | 84 | 1.0% | 8 | 1.3% | 92 | 1.0% |
| Convicted for other offence(s) | 143 | 1.7% | 20 | 3.4% | 163 | 1.9% |
| Is any offence a federal offence | ce ? | | | | | |
| Yes ³ | 523 | 6.4% | 51 | 8.6% | 574 | 6.5% |
| No | 7664 | 93.6% | 542 | 91.4% | 8206 | 93.5% |
| Is the most serious offence a | federal offe | nce ? | | | | |
| Yes ³ | 417 | 5.1% | 42 | 7.1% | 459 | 5.2% |
| No | 7770 | 94.9% | 551 | 92.9% | 8321 | 94.8% |
| TOTAL | 8187 | 100.0% | 593 | 100.0% | 8780 | 100.0% |

Table 1.3: Characteristics of offences and sentences

1. A new definition of current episode for "Breach of parole/licence" inmates was introduced in 1998. See explanatory note (k).

2. New category in 1998. Previously included in "Offences against order". See explanatory note (j).

3. New counting rule in 2000, now includes remand inmates whose most serious charge is a federal offence. See explanatory note (j).

| MaleFemaleIs the inmate serving a term for breach of parole, licence or escape ?No breaches 7222 88.2% 531 89.5% 7753 Breach of parole 818 10.0% 56 9.4% 874 Breach of parole 4 \cdot $ 4$ Escape 100 1.2% 5 0.8% 105 Breach of parole and escape 43 0.5% 1 0.2% 44 Length of aggregate sentence 'Volumer sentence 1.7 days 7 0.1% 1 0.2% 8 $s < 1$ month 25 0.3% 7 1.2% 32 $s < 1$ month 25 0.3% 7 1.2% 32 $s < 1$ month 25 0.3% 7 1.2% 350 $s < 1$ month 464 5.7% 42 7.1% 506 g months 4133 3.9% 32 5.4% 350 s months 464 5.7% 42 7.1% 506 g months - < 1 year 561 6.9% 44 7.4% 605 $1 < < 2$ years 812 9.9% 70 11.8% 882 $2 < < 5$ years 1338 16.3% 95 16.0% 1433 $5 < 7$ years 606 7.4% 17 2.9% 623 $1 < < 2$ years 368 4.5% 13 2.2% 89 $5 < 20$ years 188 < | | | GENDER (| TOTAL | | | | | | | | | | | | | | | | | | | | | | | | | | | | | | | | | | | | | | | | | | | | | | | | | | | | | | | | | | | | | | | | | | | | | | | | | | | | | | | | | | | | | | | | | | | | | | | | | | | | | | | | | | | | | | | | | | | | | | | | | | | | | | | | | | | | | | | | | | | | | | | | | | | | | | | | | | | | | | | | | | | | | | | | | | | | | | | | | | | | | | | | | | | | | | | | | | | | | | | | | | | | | | | | | | | | | | | | | | | | | | | | | | | |
|--|--|--------------|----------------|-------------|--------|------|--------|--|-----------|----|------|---|------|----|------|--|--------------------|----|------|---|------|----|------|---|---------------------|-----|------|----|------|-----|------|---|---------------------|-----|------|----|------|-----|------|--|-------------------|-----|------|----|------|-----|------|--|-------------|-----|------|----|-------|-----|-------|---|---|------|-------|----|-------|------|-------|---|---|-----|------|----|------|-----|------|---|----------|-----|--|----|--|--|------|--|---|-----|------|----|------|-----|------|--|---|-----|------|---|------|-----|------|---|---|-----|--|---|------|-----|------|--|---|----|--|---|------|----|------|--|--|--|--|---|--|--|------|--|--|--|--|----|--|------|-------|--|--------------------------------|-------------|-----------|--|--|--|--|---|-----------------------------|------|-------|-----|-------|------|-------|---|------------------|----|------|---|---|----|------|--|----------------------------|----|------|---|---|----|------|--|-----------------------|----|------|---|------|----|------|--|------------------------------|---|---|---|---|---|---|--|---|--|---|---|---|--|---|---|--|--|------|---|---|---|---|---|-----|--|--|---|---|--|------|---|--|--|--|---|------|--|------|--|---------|--|--|---|--|--|------|--|---------------------------------|----|------|---|---|----|------|-----------------------------------|--|--|--|-----|--------|--|--------|
| No breaches722288.2%53189.5%7753Breach of parole81810.0%569.4%874Breach of licence44Escape1001.2%50.8%105Breach of parole and escape430.5%10.2%44Length of aggregate sentenceInvolve sentence1145317.7%14223.9%15951- days70.1%10.2%88 - < 1 month250.3%71.2%321 month - < 3 months670.8%81.3%753 months - < 6 months3183.9%325.4%3506 months - < 9 months4645.7%427.1%5069 months - < 1 year5616.9%447.4%6051 - < 2 years8129.9%7011.8%8822 - < 5 years133816.3%9516.0%14335 - < 7 years6738.2%284.7%7017 - < 10 years3684.5%132.2%38115 - < 20 years1802.2%71.2%18720 years +1882.3%40.7%192Life881.1%10.2%8632Life Natural Life*170.2%-17Life Non Parole period310.4%-31Life Non Pa | | М | ale | Female | | | | | | | | | | | | | | | | | | | | | | | | | | | | | | | | | | | | | | | | | | | | | | | | | | | | | | | | | | | | | | | | | | | | | | | | | | | | | | | | | | | | | | | | | | | | | | | | | | | | | | | | | | | | | | | | | | | | | | | | | | | | | | | | | | | | | | | | | | | | | | | | | | | | | | | | | | | | | | | | | | | | | | | | | | | | | | | | | | | | | | | | | | | | | | | | | | | | | | | | | | | | | | | | | | | | | | | | | | | | | | | | | | | |
| Breach of parole 818 10.0% 56 9.4% 874 Breach of licence 4 * - 4 Escape 100 1.2% 5 0.8% 105 Breach of parole and escape 43 0.5% 1 0.2% 44 Length of aggregate sentence 1 0.2% 44 4 0.2% 44 Length of aggregate sentence 1 0.2% 8 3 1595 1.7 days 7 0.1% 1 0.2% 8 8 - < 1 month 25 0.3% 7 1.2% 32 3 3 months - < 6 months 318 3.9% 32 5.4% 350 6 months - < 9 months 464 5.7% 42 7.1% 605 1 - < 2 years 812 9.9% 70 11.8% 882 2 - < 5 years 1338 16.3% 95 16.0% 1433 5 - < 7 years 673 8.2% 28 4.7% 70 <th>the inmate serving a term for I</th> <th>breach of pa</th> <th>arole, licence</th> <th>or escape ?</th> <th></th> <th></th> <th></th> | the inmate serving a term for I | breach of pa | arole, licence | or escape ? | | | | | | | | | | | | | | | | | | | | | | | | | | | | | | | | | | | | | | | | | | | | | | | | | | | | | | | | | | | | | | | | | | | | | | | | | | | | | | | | | | | | | | | | | | | | | | | | | | | | | | | | | | | | | | | | | | | | | | | | | | | | | | | | | | | | | | | | | | | | | | | | | | | | | | | | | | | | | | | | | | | | | | | | | | | | | | | | | | | | | | | | | | | | | | | | | | | | | | | | | | | | | | | | | | | | | | | | | | | | | | | | | | | |
| Breach of licence 4 - - 4 Escape 100 1.2% 5 0.8% 105 Breach of parole and escape 43 0.5% 1 0.2% 44 Length of aggregate sentence 1 0.2% 44 Length of aggregate sentence 1 0.5% 1 0.2% 44 Length of aggregate sentence 1 0.1% 1 0.2% 8 s - 1 month 25 0.3% 7 1.2% 32 1 month - <3 months 67 0.8% 8 1.3% 75 3 months - <6 months 318 3.9% 32 5.4% 350 6 months - <1 year 561 6.9% 44 7.4% 605 1 - <2 years 812 9.9% 70 11.8% 882 2 - <5 years 1338 16.3% 95 16.0% 1433 5 - <7 years 606 7.4% 17 2.9% 623 10 - <15 years< | breaches | | 88.2% | | 89.5% | 7753 | 88.3% | | | | | | | | | | | | | | | | | | | | | | | | | | | | | | | | | | | | | | | | | | | | | | | | | | | | | | | | | | | | | | | | | | | | | | | | | | | | | | | | | | | | | | | | | | | | | | | | | | | | | | | | | | | | | | | | | | | | | | | | | | | | | | | | | | | | | | | | | | | | | | | | | | | | | | | | | | | | | | | | | | | | | | | | | | | | | | | | | | | | | | | | | | | | | | | | | | | | | | | | | | | | | | | | | | | | | | | | | | | | | | | | |
| Detection inclusion44Escape1001.2%50.8%105Breach of parole and escape430.5%10.2%44Length of aggregate sentence170.1%10.2%88- < 1 month | each of parole | 818 | | 56 | 9.4% | 874 | 10.0% | | | | | | | | | | | | | | | | | | | | | | | | | | | | | | | | | | | | | | | | | | | | | | | | | | | | | | | | | | | | | | | | | | | | | | | | | | | | | | | | | | | | | | | | | | | | | | | | | | | | | | | | | | | | | | | | | | | | | | | | | | | | | | | | | | | | | | | | | | | | | | | | | | | | | | | | | | | | | | | | | | | | | | | | | | | | | | | | | | | | | | | | | | | | | | | | | | | | | | | | | | | | | | | | | | | | | | | | | | | | | | | | |
| Breach of parole and escape 43 0.5% 1 0.2% 44 Length of aggregate sentence 1 1453 17.7% 142 23.9% 1595 1 - 7 days 7 0.1% 1 0.2% 8 8 - <1 month | each of licence | 4 | * | - | - | 4 | * | | | | | | | | | | | | | | | | | | | | | | | | | | | | | | | | | | | | | | | | | | | | | | | | | | | | | | | | | | | | | | | | | | | | | | | | | | | | | | | | | | | | | | | | | | | | | | | | | | | | | | | | | | | | | | | | | | | | | | | | | | | | | | | | | | | | | | | | | | | | | | | | | | | | | | | | | | | | | | | | | | | | | | | | | | | | | | | | | | | | | | | | | | | | | | | | | | | | | | | | | | | | | | | | | | | | | | | | | | | | | | | | |
| Length of aggregate sentence Image: sentence < | | 100 | 1.2% | 5 | 0.8% | 105 | 1.2% | | | | | | | | | | | | | | | | | | | | | | | | | | | | | | | | | | | | | | | | | | | | | | | | | | | | | | | | | | | | | | | | | | | | | | | | | | | | | | | | | | | | | | | | | | | | | | | | | | | | | | | | | | | | | | | | | | | | | | | | | | | | | | | | | | | | | | | | | | | | | | | | | | | | | | | | | | | | | | | | | | | | | | | | | | | | | | | | | | | | | | | | | | | | | | | | | | | | | | | | | | | | | | | | | | | | | | | | | | | | | | | | |
| Not under sentence145317.7%14223.9%15951 - 7 days70.1%10.2%88 - <1 month | each of parole and escape | 43 | 0.5% | 1 | 0.2% | 44 | 0.5% | | | | | | | | | | | | | | | | | | | | | | | | | | | | | | | | | | | | | | | | | | | | | | | | | | | | | | | | | | | | | | | | | | | | | | | | | | | | | | | | | | | | | | | | | | | | | | | | | | | | | | | | | | | | | | | | | | | | | | | | | | | | | | | | | | | | | | | | | | | | | | | | | | | | | | | | | | | | | | | | | | | | | | | | | | | | | | | | | | | | | | | | | | | | | | | | | | | | | | | | | | | | | | | | | | | | | | | | | | | | | | | | |
| 1 - 7 days 7 0.1% 1 0.2% 8 8 - < 1 month | ength of aggregate sentence ¹ | | | | | | | | | | | | | | | | | | | | | | | | | | | | | | | | | | | | | | | | | | | | | | | | | | | | | | | | | | | | | | | | | | | | | | | | | | | | | | | | | | | | | | | | | | | | | | | | | | | | | | | | | | | | | | | | | | | | | | | | | | | | | | | | | | | | | | | | | | | | | | | | | | | | | | | | | | | | | | | | | | | | | | | | | | | | | | | | | | | | | | | | | | | | | | | | | | | | | | | | | | | | | | | | | | | | | | | | | | | | | | | | | | | | | | |
| 8 - < 1 month 25 $0.3%$ 7 $1.2%$ 32 1 month - < 3 months | ot under sentence | 1453 | 17.7% | 142 | 23.9% | 1595 | 18.2% | | | | | | | | | | | | | | | | | | | | | | | | | | | | | | | | | | | | | | | | | | | | | | | | | | | | | | | | | | | | | | | | | | | | | | | | | | | | | | | | | | | | | | | | | | | | | | | | | | | | | | | | | | | | | | | | | | | | | | | | | | | | | | | | | | | | | | | | | | | | | | | | | | | | | | | | | | | | | | | | | | | | | | | | | | | | | | | | | | | | | | | | | | | | | | | | | | | | | | | | | | | | | | | | | | | | | | | | | | | | | | | | |
| 1 month - < 3 months670.8%81.3%753 months - < 6 months | - 7 days | 7 | 0.1% | 1 | 0.2% | 8 | 0.1% | 3 months - < 6 months3183.9%325.4%3506 months - < 9 months | < 1 month | 25 | 0.3% | 7 | 1.2% | 32 | 0.4% | 6 months - < 9 months4645.7%427.1%5069 months - < 1 year | month - < 3 months | 67 | 0.8% | 8 | 1.3% | 75 | 0.9% | 9 months - < 1 year561 6.9% 44 7.4% 605 1 - < 2 years | months - < 6 months | 318 | 3.9% | 32 | 5.4% | 350 | 4.0% | $1 - < 2$ years 812 9.9% 70 11.8% 882 $2 - < 5$ years 1338 16.3% 95 16.0% 1433 $5 - < 7$ years 673 8.2% 28 4.7% 701 $7 - < 10$ years 606 7.4% 17 2.9% 623 $10 - < 15$ years 368 4.5% 13 2.2% 381 $15 - < 20$ years 180 2.2% 7 1.2% 187 20 years + 188 2.3% 4 0.7% 192 Life 888 1.1% 1 0.2% 89 Forensic patient 72 0.9% 4 0.7% 76 Periodic detention 967 1.8% 78 13.2% 1045 Indeterminate sentences - Life and Forensic PatientNot Life or Forensic patient 8043 98.2% 589 99.3% 8632 Life 'Natural Life' 17 0.2% $ 17$ Life e Torensic patient 8043 98.2% $ 31$ Life /Non Parole period 31 0.4% $ 31$ Life /Non Parole period 31 0.4% $ -$ Life (ACT) 4 \star $ 2$ Life (Federal) 3 0.0% $ 34$ Forensic patient - Type $A(1)^2$ 34 0.4% $ -$ Forensic patient - Type $B(1)^3$ 16 0.2% 3 0.5% 19 | months - < 9 months | 464 | 5.7% | 42 | 7.1% | 506 | 5.8% | 2 - < 5 years133816.3%9516.0%1433 $5 - < 7$ years 673 $8.2%$ 28 $4.7%$ 701 $7 - < 10$ years 606 $7.4%$ 17 $2.9%$ 623 $10 - < 15$ years 368 $4.5%$ 13 $2.2%$ 381 $15 - < 20$ years 180 $2.2%$ 7 $1.2%$ 187 20 years + 188 $2.3%$ 4 $0.7%$ 192 Life 88 $1.1%$ 1 $0.2%$ 89 Forensic patient 72 $0.9%$ 4 $0.7%$ 76 Periodic detention 967 $11.8%$ 78 $13.2%$ 1045 Indeterminate sentences - Life and Forensic PatientNot Life or Forensic patient 8043 $98.2%$ 589 $99.3%$ 8632 Life 'Natural Life" 17 $0.2%$ $ 17$ Life or Forensic patient 31 $0.4%$ $ 31$ Life /Non Parole period 31 $0.4%$ $ 2$ Life (ACT) 4 $*$ $ 2$ Life (ACT) 4 $*$ $ 34$ Forensic patient - Type A(1) ² 34 $0.4%$ $ 34$ Forensic patient - Type B(1) ³ 16 $0.2%$ 3 $0.5%$ 19 | months - < 1 year | 561 | 6.9% | 44 | 7.4% | 605 | 6.9% | 2 - < 5 years133816.3%9516.0%1433 $5 - < 7$ years 673 $8.2%$ 28 $4.7%$ 701 $7 - < 10$ years 606 $7.4%$ 17 $2.9%$ 623 $10 - < 15$ years 368 $4.5%$ 13 $2.2%$ 381 $15 - < 20$ years 180 $2.2%$ 7 $1.2%$ 187 20 years + 188 $2.3%$ 4 $0.7%$ 192 Life 88 $1.1%$ 1 $0.2%$ 89 Forensic patient 72 $0.9%$ 4 $0.7%$ 76 Periodic detention 967 $11.8%$ 78 $13.2%$ 1045 Indeterminate sentences - Life and Forensic PatientNot Life or Forensic patient 8043 $98.2%$ 589 $99.3%$ 8632 Life 'Natural Life" 17 $0.2%$ $ 17$ Life or Forensic patient 31 $0.4%$ $ 31$ Life /Non Parole period 31 $0.4%$ $ 2$ Life (ACT) 4 $*$ $ 2$ Life (ACT) 4 $*$ $ 34$ Forensic patient - Type A(1) ² 34 $0.4%$ $ 34$ Forensic patient - Type B(1) ³ 16 $0.2%$ 3 $0.5%$ 19 | - < 2 years | 812 | 9.9% | 70 | 11.8% | 882 | 10.0% | $5 - < 7$ years 673 8.2% 28 4.7% 701 $7 - < 10$ years 606 7.4% 17 2.9% 623 $10 - < 15$ years 368 4.5% 13 2.2% 381 $15 - < 20$ years 180 2.2% 7 1.2% 187 20 years + 188 2.3% 4 0.7% 192 Life 88 1.1% 1 0.2% 89 Forensic patient 72 0.9% 4 0.7% 76 Periodic detention 967 11.8% 78 13.2% 1045 Indeterminate sentences - Life and Forensic PatientNot Life or Forensic patient 8043 98.2% 589 99.3% 8632 Life 'Natural Life" 17 0.2% $ 17$ 117 Life - speach of parole/licence 2 * $ 31$ Life (ACT) 4 * $ 2$ Life (ACT) 4 * $ 3$ Life (Federal) 3 0.0% $ 34$ Forensic patient - Type $A(1)^2$ 34 0.4% $ -$ Forensic patient - Type $B(1)^3$ 16 0.2% 3 0.5% 19 | , | 1338 | 16.3% | 95 | 16.0% | 1433 | 16.3% | $7 - < 10$ years 606 7.4% 17 2.9% 623 $10 - < 15$ years 368 4.5% 13 2.2% 381 $15 - < 20$ years 180 2.2% 7 1.2% 187 20 years + 188 2.3% 4 0.7% 192 Life 88 1.1% 1 0.2% 89 Forensic patient 72 0.9% 4 0.7% 76 Periodic detention 967 11.8% 78 13.2% 1045 Indeterminate sentences - Life and Forensic PatientNot Life or Forensic patient 8043 98.2% 589 99.3% 8632 Life "Natural Life" 17 0.2% $ 17$ Life - yet to be redetermined 31 0.4% $ 31$ Life / Non Parole period 31 0.4% 1 0.2% 32 Life - Breach of parole/licence 2 $*$ $ 2$ Life (ACT) 4 $*$ $ 4$ Life (Federal) 3 0.0% $ 34$ Forensic patient - Type A(1)2 34 0.4% $ 34$ Forensic patient - Type B(1)^3 16 0.2% 3 0.5% 19 | 5 | 673 | 8.2% | 28 | 4.7% | 701 | 8.0% | $10 - < 15$ years 368 4.5% 13 2.2% 381 $15 - < 20$ years 180 2.2% 7 1.2% 187 20 years + 188 2.3% 4 0.7% 192 Life 88 1.1% 1 0.2% 89 Forensic patient 72 0.9% 4 0.7% 76 Periodic detention 967 11.8% 78 13.2% 1045 Indeterminate sentences - Life and Forensic PatientNot Life or Forensic patient 8043 98.2% 589 99.3% 8632 Life "Natural Life" 17 0.2% $ 17$ Life - yet to be redetermined 31 0.4% $ 31$ Life / Non Parole period 31 0.4% 1 0.2% 32 Life (ACT) 4 $*$ $ 2$ Life (Federal) 3 0.0% $ 34$ Forensic patient - Type A(1)^2 34 0.4% $ -$ Forensic patient - Type B(1)^3 16 0.2% 3 0.5% 19 | , | 606 | | 17 | | | 7.1% | $15 - < 20$ years 180 2.2% 7 1.2% 187 20 years + 188 2.3% 4 0.7% 192 Life 88 1.1% 1 0.2% 89 Forensic patient 72 0.9% 4 0.7% 76 Periodic detention 967 11.8% 78 13.2% 1045 Indeterminate sentences - Life and Forensic Patient 78 13.2% 1045 Not Life or Forensic patient 8043 98.2% 589 99.3% 8632 Life "Natural Life" 17 0.2% $ 17$ Life - syet to be redetermined 31 0.4% $ 31$ Life / Non Parole period 31 0.4% 1 0.2% 32 Life - Breach of parole/licence 2 $*$ $ 2$ Life (ACT) 4 $*$ $ 3$ Life (Federal) 3 0.0% $ 34$ Forensic patient - Type $A(1)^2$ 34 0.4% $ 34$ Forensic patient - Type $B(1)^3$ 16 0.2% 3 0.5% 19 | 3 | 368 | 4.5% | 13 | 2.2% | 381 | 4.3% | 20 years +1882.3%40.7%192Life881.1%10.2%89Forensic patient720.9%40.7%76Periodic detention96711.8%7813.2%1045Indeterminate sentences - Life and Forensic PatientNot Life or Forensic patient804398.2%58999.3%8632Life "Natural Life"170.2%17Life - yet to be redetermined310.4%-3131Life - Non Parole period310.4%10.2%32Life - Breach of parole/licence2*-24Life (ACT)4*-333Life (Federal)30.0%33Forensic patient - Type A(1)2340.4%-343Forensic patient - Type B(1)3160.2%30.5%19 | 2 | 180 | 2.2% | 7 | 1.2% | 187 | 2.1% | Life88 1.1% 1 0.2% 89Forensic patient72 0.9% 4 0.7% 76Periodic detention967 11.8% 78 13.2% 1045 Indeterminate sentences - Life and Forensic PatientNot Life or Forensic patient 8043 98.2% 589 99.3% 8632 Life "Natural Life"17 0.2% 17Life - yet to be redetermined 31 0.4% 31 Life / Non Parole period 31 0.4% 1 0.2% 32 Life - Breach of parole/licence 2 * 4 Life (ACT) 4 * 4 Life (Federal) 3 0.0% 34 Forensic patient - Type A(1)2 34 0.4% 34 Forensic patient - Type B(1)3 16 0.2% 3 0.5% 19 | 5 | 188 | | 4 | 0.7% | 192 | 2.2% | Forensic patient Periodic detention 72 967 0.9% 11.8% 4 78 0.7% 13.2% 76 1045 Indeterminate sentences - Life and Forensic PatientNot Life or Forensic patient Life "Natural Life" 8043 17 98.2% 0.2% 589 $ 99.3\%$ $ 8632$ Life "Natural Life" 17 0.2% 0.2% $ 17$ Life - yet to be redetermined Life / Non Parole period 31 31 0.4% 0.4% $ 31$ Life / Non Parole period 31 0.4% 0.4% 1 0.2% 0.2% 32 32 Life / Reach of parole/licence Life (ACT) 4 4 $*$ $ 4$ Life (Federal) 3 0.0% 0.0% $ 34$ Forensic patient - Type A(1)2 Forensic patient - Type B(1)3 16 0.2% 0.2% 3 0.5% 19 | - | 88 | | 1 | 0.2% | 89 | 1.0% | Periodic detention96711.8%7813.2%1045Indeterminate sentences - Life and Forensic PatientNot Life or Forensic patient804398.2%58999.3%8632Life "Natural Life"170.2%17Life - yet to be redetermined310.4%31Life / Non Parole period310.4%10.2%32Life - Breach of parole/licence2*-2Life (ACT)4*-4Life (Federal)30.0%-3Forensic patient - Type A(1)2340.4%-34Forensic patient - Type B(1)3160.2%30.5%19 | | | | 4 | | | 0.9% | Not Life or Forensic patient804398.2%58999.3%8632Life "Natural Life"17 0.2% 17Life - yet to be redetermined31 0.4% 31Life / Non Parole period31 0.4% 1 0.2% 32Life - Breach of parole/licence2*2Life (ACT)4*4Life (Federal)3 0.0% 3Forensic patient - Type A(1)234 0.4% 34Forensic patient - Type B(1)316 0.2% 3 0.5% 19 | | | | 78 | | 1045 | 11.9% | Life "Natural Life"17 0.2% 17Life - yet to be redetermined31 0.4% 31Life / Non Parole period31 0.4% 1 0.2% 32Life - Breach of parole/licence2*-2Life (ACT)4*4Life (Federal)3 0.0% 3Forensic patient - Type A(1)234 0.4% 34Forensic patient - Type B(1)316 0.2% 3 0.5% 19 | determinate sentences - Life a | and Forensi | c Patient | | | | | Life - yet to be redetermined 31 0.4% 31 Life / Non Parole period 31 0.4% 1 0.2% 32 Life - Breach of parole/licence 2 *- 2 Life (ACT) 4 *- 2 Life (Federal) 3 0.0% - $-$ Forensic patient - Type A(1) ² 34 0.4% - $-$ Forensic patient - Type A(2) ² 6 0.1% 1 0.2% 7 Forensic patient - Type B(1) ³ 16 0.2% 3 0.5% 19 | ot Life or Forensic patient | 8043 | 98.2% | 589 | 99.3% | 8632 | 98.3% | Life / Non Parole period31 0.4% 1 0.2% 32Life - Breach of parole/licence2*-2Life (ACT)4*4Life (Federal)3 0.0% 3Forensic patient - Type A(1) ² 34 0.4% 34Forensic patient - Type A(2) ² 6 0.1% 1 0.2% 7Forensic patient - Type B(1) ³ 16 0.2% 3 0.5% 19 | e "Natural Life" | 17 | 0.2% | - | - | 17 | 0.2% | Life - Breach of parole/licence2*2Life (ACT)4*-4Life (Federal)3 0.0% 3Forensic patient - Type A(1) ² 34 0.4% 34Forensic patient - Type A(2) ² 6 0.1% 1 0.2% 7Forensic patient - Type B(1) ³ 16 0.2% 3 0.5% 19 | e - yet to be redetermined | 31 | 0.4% | - | - | 31 | 0.4% | Life - Breach of parole/licence22Life (ACT)4*4Life (Federal)3 0.0% 3Forensic patient - Type A(1) ² 34 0.4% 34Forensic patient - Type A(2) ² 6 0.1% 1 0.2% 7Forensic patient - Type B(1) ³ 16 0.2% 3 0.5% 19 | e / Non Parole period | 31 | 0.4% | 1 | 0.2% | 32 | 0.4% | Life (ACT)44Life (Federal)3 0.0% 3Forensic patient - Type A(1) ² 34 0.4% 34Forensic patient - Type A(2) ² 6 0.1% 1 0.2% 7Forensic patient - Type B(1) ³ 16 0.2% 3 0.5% 19 | e - Breach of parole/licence | 2 | * | - | - | 2 | * | Life (Federal)3 0.0% 3Forensic patient - Type A(1) ² 34 0.4% 34Forensic patient - Type A(2) ² 6 0.1% 1 0.2% 7Forensic patient - Type B(1) ³ 16 0.2% 3 0.5% 19 | • | | * | - | - | | * | Forensic patient - Type $A(1)^2$ 340.4%34Forensic patient - Type $A(2)^2$ 60.1%10.2%7Forensic patient - Type $B(1)^3$ 160.2%30.5%19 | | | 0.0% | - | - | 3 | * | Forensic patient - Type A(2) ² 6 0.1% 1 0.2% 7 Forensic patient - Type B(1) ³ 16 0.2% 3 0.5% 19 | , , | | | - | - | | 0.4% | Forensic patient - Type B(1) ³ 16 0.2% 3 0.5% 19 | | | | 1 | 0.2% | | 0.1% | | 1 21 17 | | | 3 | | | 0.2% | Forensic patient - Type B(2)° 16 0.2% - 16 | prensic patient - Type $B(2)^3$ | 16 | 0.2% | - | - | 16 | 0.2% | TOTAL 8187 100.0% 593 100.0% 8780 | | | | 593 | 100.0% | | 100.0% |
| - 7 days | 7 | 0.1% | 1 | 0.2% | 8 | 0.1% | | | | | | | | | | | | | | | | | | | | | | | | | | | | | | | | | | | | | | | | | | | | | | | | | | | | | | | | | | | | | | | | | | | | | | | | | | | | | | | | | | | | | | | | | | | | | | | | | | | | | | | | | | | | | | | | | | | | | | | | | | | | | | | | | | | | | | | | | | | | | | | | | | | | | | | | | | | | | | | | | | | | | | | | | | | | | | | | | | | | | | | | | | | | | | | | | | | | | | | | | | | | | | | | | | | | | | | | | | | | | | | | | |
| 3 months - < 6 months3183.9%325.4%3506 months - < 9 months | < 1 month | 25 | 0.3% | 7 | 1.2% | 32 | 0.4% | | | | | | | | | | | | | | | | | | | | | | | | | | | | | | | | | | | | | | | | | | | | | | | | | | | | | | | | | | | | | | | | | | | | | | | | | | | | | | | | | | | | | | | | | | | | | | | | | | | | | | | | | | | | | | | | | | | | | | | | | | | | | | | | | | | | | | | | | | | | | | | | | | | | | | | | | | | | | | | | | | | | | | | | | | | | | | | | | | | | | | | | | | | | | | | | | | | | | | | | | | | | | | | | | | | | | | | | | | | | | | | | |
| 6 months - < 9 months4645.7%427.1%5069 months - < 1 year | month - < 3 months | 67 | 0.8% | 8 | 1.3% | 75 | 0.9% | | | | | | | | | | | | | | | | | | | | | | | | | | | | | | | | | | | | | | | | | | | | | | | | | | | | | | | | | | | | | | | | | | | | | | | | | | | | | | | | | | | | | | | | | | | | | | | | | | | | | | | | | | | | | | | | | | | | | | | | | | | | | | | | | | | | | | | | | | | | | | | | | | | | | | | | | | | | | | | | | | | | | | | | | | | | | | | | | | | | | | | | | | | | | | | | | | | | | | | | | | | | | | | | | | | | | | | | | | | | | | | | |
| 9 months - < 1 year561 6.9% 44 7.4% 605 1 - < 2 years | months - < 6 months | 318 | 3.9% | 32 | 5.4% | 350 | 4.0% | | | | | | | | | | | | | | | | | | | | | | | | | | | | | | | | | | | | | | | | | | | | | | | | | | | | | | | | | | | | | | | | | | | | | | | | | | | | | | | | | | | | | | | | | | | | | | | | | | | | | | | | | | | | | | | | | | | | | | | | | | | | | | | | | | | | | | | | | | | | | | | | | | | | | | | | | | | | | | | | | | | | | | | | | | | | | | | | | | | | | | | | | | | | | | | | | | | | | | | | | | | | | | | | | | | | | | | | | | | | | | | | |
| $1 - < 2$ years 812 9.9% 70 11.8% 882 $2 - < 5$ years 1338 16.3% 95 16.0% 1433 $5 - < 7$ years 673 8.2% 28 4.7% 701 $7 - < 10$ years 606 7.4% 17 2.9% 623 $10 - < 15$ years 368 4.5% 13 2.2% 381 $15 - < 20$ years 180 2.2% 7 1.2% 187 20 years + 188 2.3% 4 0.7% 192 Life 888 1.1% 1 0.2% 89 Forensic patient 72 0.9% 4 0.7% 76 Periodic detention 967 1.8% 78 13.2% 1045 Indeterminate sentences - Life and Forensic PatientNot Life or Forensic patient 8043 98.2% 589 99.3% 8632 Life 'Natural Life' 17 0.2% $ 17$ Life e Torensic patient 8043 98.2% $ 31$ Life /Non Parole period 31 0.4% $ 31$ Life /Non Parole period 31 0.4% $ -$ Life (ACT) 4 \star $ 2$ Life (Federal) 3 0.0% $ 34$ Forensic patient - Type $A(1)^2$ 34 0.4% $ -$ Forensic patient - Type $B(1)^3$ 16 0.2% 3 0.5% 19 | months - < 9 months | 464 | 5.7% | 42 | 7.1% | 506 | 5.8% | | | | | | | | | | | | | | | | | | | | | | | | | | | | | | | | | | | | | | | | | | | | | | | | | | | | | | | | | | | | | | | | | | | | | | | | | | | | | | | | | | | | | | | | | | | | | | | | | | | | | | | | | | | | | | | | | | | | | | | | | | | | | | | | | | | | | | | | | | | | | | | | | | | | | | | | | | | | | | | | | | | | | | | | | | | | | | | | | | | | | | | | | | | | | | | | | | | | | | | | | | | | | | | | | | | | | | | | | | | | | | | | |
| 2 - < 5 years133816.3%9516.0%1433 $5 - < 7$ years 673 $8.2%$ 28 $4.7%$ 701 $7 - < 10$ years 606 $7.4%$ 17 $2.9%$ 623 $10 - < 15$ years 368 $4.5%$ 13 $2.2%$ 381 $15 - < 20$ years 180 $2.2%$ 7 $1.2%$ 187 20 years + 188 $2.3%$ 4 $0.7%$ 192 Life 88 $1.1%$ 1 $0.2%$ 89 Forensic patient 72 $0.9%$ 4 $0.7%$ 76 Periodic detention 967 $11.8%$ 78 $13.2%$ 1045 Indeterminate sentences - Life and Forensic PatientNot Life or Forensic patient 8043 $98.2%$ 589 $99.3%$ 8632 Life 'Natural Life" 17 $0.2%$ $ 17$ Life or Forensic patient 31 $0.4%$ $ 31$ Life /Non Parole period 31 $0.4%$ $ 2$ Life (ACT) 4 $*$ $ 2$ Life (ACT) 4 $*$ $ 34$ Forensic patient - Type A(1) ² 34 $0.4%$ $ 34$ Forensic patient - Type B(1) ³ 16 $0.2%$ 3 $0.5%$ 19 | months - < 1 year | 561 | 6.9% | 44 | 7.4% | 605 | 6.9% | | | | | | | | | | | | | | | | | | | | | | | | | | | | | | | | | | | | | | | | | | | | | | | | | | | | | | | | | | | | | | | | | | | | | | | | | | | | | | | | | | | | | | | | | | | | | | | | | | | | | | | | | | | | | | | | | | | | | | | | | | | | | | | | | | | | | | | | | | | | | | | | | | | | | | | | | | | | | | | | | | | | | | | | | | | | | | | | | | | | | | | | | | | | | | | | | | | | | | | | | | | | | | | | | | | | | | | | | | | | | | | | |
| 2 - < 5 years133816.3%9516.0%1433 $5 - < 7$ years 673 $8.2%$ 28 $4.7%$ 701 $7 - < 10$ years 606 $7.4%$ 17 $2.9%$ 623 $10 - < 15$ years 368 $4.5%$ 13 $2.2%$ 381 $15 - < 20$ years 180 $2.2%$ 7 $1.2%$ 187 20 years + 188 $2.3%$ 4 $0.7%$ 192 Life 88 $1.1%$ 1 $0.2%$ 89 Forensic patient 72 $0.9%$ 4 $0.7%$ 76 Periodic detention 967 $11.8%$ 78 $13.2%$ 1045 Indeterminate sentences - Life and Forensic PatientNot Life or Forensic patient 8043 $98.2%$ 589 $99.3%$ 8632 Life 'Natural Life" 17 $0.2%$ $ 17$ Life or Forensic patient 31 $0.4%$ $ 31$ Life /Non Parole period 31 $0.4%$ $ 2$ Life (ACT) 4 $*$ $ 2$ Life (ACT) 4 $*$ $ 34$ Forensic patient - Type A(1) ² 34 $0.4%$ $ 34$ Forensic patient - Type B(1) ³ 16 $0.2%$ 3 $0.5%$ 19 | - < 2 years | 812 | 9.9% | 70 | 11.8% | 882 | 10.0% | | | | | | | | | | | | | | | | | | | | | | | | | | | | | | | | | | | | | | | | | | | | | | | | | | | | | | | | | | | | | | | | | | | | | | | | | | | | | | | | | | | | | | | | | | | | | | | | | | | | | | | | | | | | | | | | | | | | | | | | | | | | | | | | | | | | | | | | | | | | | | | | | | | | | | | | | | | | | | | | | | | | | | | | | | | | | | | | | | | | | | | | | | | | | | | | | | | | | | | | | | | | | | | | | | | | | | | | | | | | | | | | |
| $5 - < 7$ years 673 8.2% 28 4.7% 701 $7 - < 10$ years 606 7.4% 17 2.9% 623 $10 - < 15$ years 368 4.5% 13 2.2% 381 $15 - < 20$ years 180 2.2% 7 1.2% 187 20 years + 188 2.3% 4 0.7% 192 Life 88 1.1% 1 0.2% 89 Forensic patient 72 0.9% 4 0.7% 76 Periodic detention 967 11.8% 78 13.2% 1045 Indeterminate sentences - Life and Forensic PatientNot Life or Forensic patient 8043 98.2% 589 99.3% 8632 Life 'Natural Life" 17 0.2% $ 17$ 117 Life - speach of parole/licence 2 * $ 31$ Life (ACT) 4 * $ 2$ Life (ACT) 4 * $ 3$ Life (Federal) 3 0.0% $ 34$ Forensic patient - Type $A(1)^2$ 34 0.4% $ -$ Forensic patient - Type $B(1)^3$ 16 0.2% 3 0.5% 19 | , | 1338 | 16.3% | 95 | 16.0% | 1433 | 16.3% | | | | | | | | | | | | | | | | | | | | | | | | | | | | | | | | | | | | | | | | | | | | | | | | | | | | | | | | | | | | | | | | | | | | | | | | | | | | | | | | | | | | | | | | | | | | | | | | | | | | | | | | | | | | | | | | | | | | | | | | | | | | | | | | | | | | | | | | | | | | | | | | | | | | | | | | | | | | | | | | | | | | | | | | | | | | | | | | | | | | | | | | | | | | | | | | | | | | | | | | | | | | | | | | | | | | | | | | | | | | | | | | |
| $7 - < 10$ years 606 7.4% 17 2.9% 623 $10 - < 15$ years 368 4.5% 13 2.2% 381 $15 - < 20$ years 180 2.2% 7 1.2% 187 20 years + 188 2.3% 4 0.7% 192 Life 88 1.1% 1 0.2% 89 Forensic patient 72 0.9% 4 0.7% 76 Periodic detention 967 11.8% 78 13.2% 1045 Indeterminate sentences - Life and Forensic PatientNot Life or Forensic patient 8043 98.2% 589 99.3% 8632 Life "Natural Life" 17 0.2% $ 17$ Life - yet to be redetermined 31 0.4% $ 31$ Life / Non Parole period 31 0.4% 1 0.2% 32 Life - Breach of parole/licence 2 $*$ $ 2$ Life (ACT) 4 $*$ $ 4$ Life (Federal) 3 0.0% $ 34$ Forensic patient - Type A(1)2 34 0.4% $ 34$ Forensic patient - Type B(1)^3 16 0.2% 3 0.5% 19 | 5 | 673 | 8.2% | 28 | 4.7% | 701 | 8.0% | | | | | | | | | | | | | | | | | | | | | | | | | | | | | | | | | | | | | | | | | | | | | | | | | | | | | | | | | | | | | | | | | | | | | | | | | | | | | | | | | | | | | | | | | | | | | | | | | | | | | | | | | | | | | | | | | | | | | | | | | | | | | | | | | | | | | | | | | | | | | | | | | | | | | | | | | | | | | | | | | | | | | | | | | | | | | | | | | | | | | | | | | | | | | | | | | | | | | | | | | | | | | | | | | | | | | | | | | | | | | | | | |
| $10 - < 15$ years 368 4.5% 13 2.2% 381 $15 - < 20$ years 180 2.2% 7 1.2% 187 20 years + 188 2.3% 4 0.7% 192 Life 88 1.1% 1 0.2% 89 Forensic patient 72 0.9% 4 0.7% 76 Periodic detention 967 11.8% 78 13.2% 1045 Indeterminate sentences - Life and Forensic PatientNot Life or Forensic patient 8043 98.2% 589 99.3% 8632 Life "Natural Life" 17 0.2% $ 17$ Life - yet to be redetermined 31 0.4% $ 31$ Life / Non Parole period 31 0.4% 1 0.2% 32 Life (ACT) 4 $*$ $ 2$ Life (Federal) 3 0.0% $ 34$ Forensic patient - Type A(1)^2 34 0.4% $ -$ Forensic patient - Type B(1)^3 16 0.2% 3 0.5% 19 | , | 606 | | 17 | | | 7.1% | | | | | | | | | | | | | | | | | | | | | | | | | | | | | | | | | | | | | | | | | | | | | | | | | | | | | | | | | | | | | | | | | | | | | | | | | | | | | | | | | | | | | | | | | | | | | | | | | | | | | | | | | | | | | | | | | | | | | | | | | | | | | | | | | | | | | | | | | | | | | | | | | | | | | | | | | | | | | | | | | | | | | | | | | | | | | | | | | | | | | | | | | | | | | | | | | | | | | | | | | | | | | | | | | | | | | | | | | | | | | | | | |
| $15 - < 20$ years 180 2.2% 7 1.2% 187 20 years + 188 2.3% 4 0.7% 192 Life 88 1.1% 1 0.2% 89 Forensic patient 72 0.9% 4 0.7% 76 Periodic detention 967 11.8% 78 13.2% 1045 Indeterminate sentences - Life and Forensic Patient 78 13.2% 1045 Not Life or Forensic patient 8043 98.2% 589 99.3% 8632 Life "Natural Life" 17 0.2% $ 17$ Life - syet to be redetermined 31 0.4% $ 31$ Life / Non Parole period 31 0.4% 1 0.2% 32 Life - Breach of parole/licence 2 $*$ $ 2$ Life (ACT) 4 $*$ $ 3$ Life (Federal) 3 0.0% $ 34$ Forensic patient - Type $A(1)^2$ 34 0.4% $ 34$ Forensic patient - Type $B(1)^3$ 16 0.2% 3 0.5% 19 | 3 | 368 | 4.5% | 13 | 2.2% | 381 | 4.3% | | | | | | | | | | | | | | | | | | | | | | | | | | | | | | | | | | | | | | | | | | | | | | | | | | | | | | | | | | | | | | | | | | | | | | | | | | | | | | | | | | | | | | | | | | | | | | | | | | | | | | | | | | | | | | | | | | | | | | | | | | | | | | | | | | | | | | | | | | | | | | | | | | | | | | | | | | | | | | | | | | | | | | | | | | | | | | | | | | | | | | | | | | | | | | | | | | | | | | | | | | | | | | | | | | | | | | | | | | | | | | | | |
| 20 years +1882.3%40.7%192Life881.1%10.2%89Forensic patient720.9%40.7%76Periodic detention96711.8%7813.2%1045Indeterminate sentences - Life and Forensic PatientNot Life or Forensic patient804398.2%58999.3%8632Life "Natural Life"170.2%17Life - yet to be redetermined310.4%-3131Life - Non Parole period310.4%10.2%32Life - Breach of parole/licence2*-24Life (ACT)4*-333Life (Federal)30.0%33Forensic patient - Type A(1)2340.4%-343Forensic patient - Type B(1)3160.2%30.5%19 | 2 | 180 | 2.2% | 7 | 1.2% | 187 | 2.1% | | | | | | | | | | | | | | | | | | | | | | | | | | | | | | | | | | | | | | | | | | | | | | | | | | | | | | | | | | | | | | | | | | | | | | | | | | | | | | | | | | | | | | | | | | | | | | | | | | | | | | | | | | | | | | | | | | | | | | | | | | | | | | | | | | | | | | | | | | | | | | | | | | | | | | | | | | | | | | | | | | | | | | | | | | | | | | | | | | | | | | | | | | | | | | | | | | | | | | | | | | | | | | | | | | | | | | | | | | | | | | | | |
| Life88 1.1% 1 0.2% 89Forensic patient72 0.9% 4 0.7% 76Periodic detention967 11.8% 78 13.2% 1045 Indeterminate sentences - Life and Forensic PatientNot Life or Forensic patient 8043 98.2% 589 99.3% 8632 Life "Natural Life"17 0.2% 17Life - yet to be redetermined 31 0.4% 31 Life / Non Parole period 31 0.4% 1 0.2% 32 Life - Breach of parole/licence 2 * 4 Life (ACT) 4 * 4 Life (Federal) 3 0.0% 34 Forensic patient - Type A(1)2 34 0.4% 34 Forensic patient - Type B(1)3 16 0.2% 3 0.5% 19 | 5 | 188 | | 4 | 0.7% | 192 | 2.2% | | | | | | | | | | | | | | | | | | | | | | | | | | | | | | | | | | | | | | | | | | | | | | | | | | | | | | | | | | | | | | | | | | | | | | | | | | | | | | | | | | | | | | | | | | | | | | | | | | | | | | | | | | | | | | | | | | | | | | | | | | | | | | | | | | | | | | | | | | | | | | | | | | | | | | | | | | | | | | | | | | | | | | | | | | | | | | | | | | | | | | | | | | | | | | | | | | | | | | | | | | | | | | | | | | | | | | | | | | | | | | | | |
| Forensic patient Periodic detention 72 967 0.9% 11.8% 4 78 0.7% 13.2% 76 1045 Indeterminate sentences - Life and Forensic PatientNot Life or Forensic patient Life "Natural Life" 8043 17 98.2% 0.2% 589 $ 99.3\%$ $ 8632$ Life "Natural Life" 17 0.2% 0.2% $ 17$ Life - yet to be redetermined Life / Non Parole period 31 31 0.4% 0.4% $ 31$ Life / Non Parole period 31 0.4% 0.4% 1 0.2% 0.2% 32 32 Life / Reach of parole/licence Life (ACT) 4 4 $*$ $ 4$ Life (Federal) 3 0.0% 0.0% $ 34$ Forensic patient - Type A(1)2 Forensic patient - Type B(1)3 16 0.2% 0.2% 3 0.5% 19 | - | 88 | | 1 | 0.2% | 89 | 1.0% | | | | | | | | | | | | | | | | | | | | | | | | | | | | | | | | | | | | | | | | | | | | | | | | | | | | | | | | | | | | | | | | | | | | | | | | | | | | | | | | | | | | | | | | | | | | | | | | | | | | | | | | | | | | | | | | | | | | | | | | | | | | | | | | | | | | | | | | | | | | | | | | | | | | | | | | | | | | | | | | | | | | | | | | | | | | | | | | | | | | | | | | | | | | | | | | | | | | | | | | | | | | | | | | | | | | | | | | | | | | | | | | |
| Periodic detention96711.8%7813.2%1045Indeterminate sentences - Life and Forensic PatientNot Life or Forensic patient804398.2%58999.3%8632Life "Natural Life"170.2%17Life - yet to be redetermined310.4%31Life / Non Parole period310.4%10.2%32Life - Breach of parole/licence2*-2Life (ACT)4*-4Life (Federal)30.0%-3Forensic patient - Type A(1)2340.4%-34Forensic patient - Type B(1)3160.2%30.5%19 | | | | 4 | | | 0.9% | | | | | | | | | | | | | | | | | | | | | | | | | | | | | | | | | | | | | | | | | | | | | | | | | | | | | | | | | | | | | | | | | | | | | | | | | | | | | | | | | | | | | | | | | | | | | | | | | | | | | | | | | | | | | | | | | | | | | | | | | | | | | | | | | | | | | | | | | | | | | | | | | | | | | | | | | | | | | | | | | | | | | | | | | | | | | | | | | | | | | | | | | | | | | | | | | | | | | | | | | | | | | | | | | | | | | | | | | | | | | | | | |
| Not Life or Forensic patient804398.2%58999.3%8632Life "Natural Life"17 0.2% 17Life - yet to be redetermined31 0.4% 31Life / Non Parole period31 0.4% 1 0.2% 32Life - Breach of parole/licence2*2Life (ACT)4*4Life (Federal)3 0.0% 3Forensic patient - Type A(1)234 0.4% 34Forensic patient - Type B(1)316 0.2% 3 0.5% 19 | | | | 78 | | 1045 | 11.9% | | | | | | | | | | | | | | | | | | | | | | | | | | | | | | | | | | | | | | | | | | | | | | | | | | | | | | | | | | | | | | | | | | | | | | | | | | | | | | | | | | | | | | | | | | | | | | | | | | | | | | | | | | | | | | | | | | | | | | | | | | | | | | | | | | | | | | | | | | | | | | | | | | | | | | | | | | | | | | | | | | | | | | | | | | | | | | | | | | | | | | | | | | | | | | | | | | | | | | | | | | | | | | | | | | | | | | | | | | | | | | | | |
| Life "Natural Life"17 0.2% 17Life - yet to be redetermined31 0.4% 31Life / Non Parole period31 0.4% 1 0.2% 32Life - Breach of parole/licence2*-2Life (ACT)4*4Life (Federal)3 0.0% 3Forensic patient - Type A(1)234 0.4% 34Forensic patient - Type B(1)316 0.2% 3 0.5% 19 | determinate sentences - Life a | and Forensi | c Patient | | | | | | | | | | | | | | | | | | | | | | | | | | | | | | | | | | | | | | | | | | | | | | | | | | | | | | | | | | | | | | | | | | | | | | | | | | | | | | | | | | | | | | | | | | | | | | | | | | | | | | | | | | | | | | | | | | | | | | | | | | | | | | | | | | | | | | | | | | | | | | | | | | | | | | | | | | | | | | | | | | | | | | | | | | | | | | | | | | | | | | | | | | | | | | | | | | | | | | | | | | | | | | | | | | | | | | | | | | | | | | | | | | | | |
| Life - yet to be redetermined 31 0.4% 31 Life / Non Parole period 31 0.4% 1 0.2% 32 Life - Breach of parole/licence 2 *- 2 Life (ACT) 4 *- 2 Life (Federal) 3 0.0% - $-$ Forensic patient - Type A(1) ² 34 0.4% - $-$ Forensic patient - Type A(2) ² 6 0.1% 1 0.2% 7 Forensic patient - Type B(1) ³ 16 0.2% 3 0.5% 19 | ot Life or Forensic patient | 8043 | 98.2% | 589 | 99.3% | 8632 | 98.3% | | | | | | | | | | | | | | | | | | | | | | | | | | | | | | | | | | | | | | | | | | | | | | | | | | | | | | | | | | | | | | | | | | | | | | | | | | | | | | | | | | | | | | | | | | | | | | | | | | | | | | | | | | | | | | | | | | | | | | | | | | | | | | | | | | | | | | | | | | | | | | | | | | | | | | | | | | | | | | | | | | | | | | | | | | | | | | | | | | | | | | | | | | | | | | | | | | | | | | | | | | | | | | | | | | | | | | | | | | | | | | | | |
| Life / Non Parole period31 0.4% 1 0.2% 32Life - Breach of parole/licence2*-2Life (ACT)4*4Life (Federal)3 0.0% 3Forensic patient - Type A(1) ² 34 0.4% 34Forensic patient - Type A(2) ² 6 0.1% 1 0.2% 7Forensic patient - Type B(1) ³ 16 0.2% 3 0.5% 19 | e "Natural Life" | 17 | 0.2% | - | - | 17 | 0.2% | | | | | | | | | | | | | | | | | | | | | | | | | | | | | | | | | | | | | | | | | | | | | | | | | | | | | | | | | | | | | | | | | | | | | | | | | | | | | | | | | | | | | | | | | | | | | | | | | | | | | | | | | | | | | | | | | | | | | | | | | | | | | | | | | | | | | | | | | | | | | | | | | | | | | | | | | | | | | | | | | | | | | | | | | | | | | | | | | | | | | | | | | | | | | | | | | | | | | | | | | | | | | | | | | | | | | | | | | | | | | | | | |
| Life - Breach of parole/licence2*2Life (ACT)4*-4Life (Federal)3 0.0% 3Forensic patient - Type A(1) ² 34 0.4% 34Forensic patient - Type A(2) ² 6 0.1% 1 0.2% 7Forensic patient - Type B(1) ³ 16 0.2% 3 0.5% 19 | e - yet to be redetermined | 31 | 0.4% | - | - | 31 | 0.4% | | | | | | | | | | | | | | | | | | | | | | | | | | | | | | | | | | | | | | | | | | | | | | | | | | | | | | | | | | | | | | | | | | | | | | | | | | | | | | | | | | | | | | | | | | | | | | | | | | | | | | | | | | | | | | | | | | | | | | | | | | | | | | | | | | | | | | | | | | | | | | | | | | | | | | | | | | | | | | | | | | | | | | | | | | | | | | | | | | | | | | | | | | | | | | | | | | | | | | | | | | | | | | | | | | | | | | | | | | | | | | | | |
| Life - Breach of parole/licence22Life (ACT)4*4Life (Federal)3 0.0% 3Forensic patient - Type A(1) ² 34 0.4% 34Forensic patient - Type A(2) ² 6 0.1% 1 0.2% 7Forensic patient - Type B(1) ³ 16 0.2% 3 0.5% 19 | e / Non Parole period | 31 | 0.4% | 1 | 0.2% | 32 | 0.4% | | | | | | | | | | | | | | | | | | | | | | | | | | | | | | | | | | | | | | | | | | | | | | | | | | | | | | | | | | | | | | | | | | | | | | | | | | | | | | | | | | | | | | | | | | | | | | | | | | | | | | | | | | | | | | | | | | | | | | | | | | | | | | | | | | | | | | | | | | | | | | | | | | | | | | | | | | | | | | | | | | | | | | | | | | | | | | | | | | | | | | | | | | | | | | | | | | | | | | | | | | | | | | | | | | | | | | | | | | | | | | | | |
| Life (ACT)44Life (Federal)3 0.0% 3Forensic patient - Type A(1) ² 34 0.4% 34Forensic patient - Type A(2) ² 6 0.1% 1 0.2% 7Forensic patient - Type B(1) ³ 16 0.2% 3 0.5% 19 | e - Breach of parole/licence | 2 | * | - | - | 2 | * | | | | | | | | | | | | | | | | | | | | | | | | | | | | | | | | | | | | | | | | | | | | | | | | | | | | | | | | | | | | | | | | | | | | | | | | | | | | | | | | | | | | | | | | | | | | | | | | | | | | | | | | | | | | | | | | | | | | | | | | | | | | | | | | | | | | | | | | | | | | | | | | | | | | | | | | | | | | | | | | | | | | | | | | | | | | | | | | | | | | | | | | | | | | | | | | | | | | | | | | | | | | | | | | | | | | | | | | | | | | | | | | |
| Life (Federal)3 0.0% 3Forensic patient - Type A(1) ² 34 0.4% 34Forensic patient - Type A(2) ² 6 0.1% 1 0.2% 7Forensic patient - Type B(1) ³ 16 0.2% 3 0.5% 19 | • | | * | - | - | | * | | | | | | | | | | | | | | | | | | | | | | | | | | | | | | | | | | | | | | | | | | | | | | | | | | | | | | | | | | | | | | | | | | | | | | | | | | | | | | | | | | | | | | | | | | | | | | | | | | | | | | | | | | | | | | | | | | | | | | | | | | | | | | | | | | | | | | | | | | | | | | | | | | | | | | | | | | | | | | | | | | | | | | | | | | | | | | | | | | | | | | | | | | | | | | | | | | | | | | | | | | | | | | | | | | | | | | | | | | | | | | | | |
| Forensic patient - Type $A(1)^2$ 340.4%34Forensic patient - Type $A(2)^2$ 60.1%10.2%7Forensic patient - Type $B(1)^3$ 160.2%30.5%19 | | | 0.0% | - | - | 3 | * | | | | | | | | | | | | | | | | | | | | | | | | | | | | | | | | | | | | | | | | | | | | | | | | | | | | | | | | | | | | | | | | | | | | | | | | | | | | | | | | | | | | | | | | | | | | | | | | | | | | | | | | | | | | | | | | | | | | | | | | | | | | | | | | | | | | | | | | | | | | | | | | | | | | | | | | | | | | | | | | | | | | | | | | | | | | | | | | | | | | | | | | | | | | | | | | | | | | | | | | | | | | | | | | | | | | | | | | | | | | | | | | |
| Forensic patient - Type A(2) ² 6 0.1% 1 0.2% 7 Forensic patient - Type B(1) ³ 16 0.2% 3 0.5% 19 | , , | | | - | - | | 0.4% | | | | | | | | | | | | | | | | | | | | | | | | | | | | | | | | | | | | | | | | | | | | | | | | | | | | | | | | | | | | | | | | | | | | | | | | | | | | | | | | | | | | | | | | | | | | | | | | | | | | | | | | | | | | | | | | | | | | | | | | | | | | | | | | | | | | | | | | | | | | | | | | | | | | | | | | | | | | | | | | | | | | | | | | | | | | | | | | | | | | | | | | | | | | | | | | | | | | | | | | | | | | | | | | | | | | | | | | | | | | | | | | |
| Forensic patient - Type B(1) ³ 16 0.2% 3 0.5% 19 | | | | 1 | 0.2% | | 0.1% | | | | | | | | | | | | | | | | | | | | | | | | | | | | | | | | | | | | | | | | | | | | | | | | | | | | | | | | | | | | | | | | | | | | | | | | | | | | | | | | | | | | | | | | | | | | | | | | | | | | | | | | | | | | | | | | | | | | | | | | | | | | | | | | | | | | | | | | | | | | | | | | | | | | | | | | | | | | | | | | | | | | | | | | | | | | | | | | | | | | | | | | | | | | | | | | | | | | | | | | | | | | | | | | | | | | | | | | | | | | | | | | |
| | 1 21 17 | | | 3 | | | 0.2% | | | | | | | | | | | | | | | | | | | | | | | | | | | | | | | | | | | | | | | | | | | | | | | | | | | | | | | | | | | | | | | | | | | | | | | | | | | | | | | | | | | | | | | | | | | | | | | | | | | | | | | | | | | | | | | | | | | | | | | | | | | | | | | | | | | | | | | | | | | | | | | | | | | | | | | | | | | | | | | | | | | | | | | | | | | | | | | | | | | | | | | | | | | | | | | | | | | | | | | | | | | | | | | | | | | | | | | | | | | | | | | | |
| Forensic patient - Type B(2)° 16 0.2% - 16 | prensic patient - Type $B(2)^3$ | 16 | 0.2% | - | - | 16 | 0.2% | | | | | | | | | | | | | | | | | | | | | | | | | | | | | | | | | | | | | | | | | | | | | | | | | | | | | | | | | | | | | | | | | | | | | | | | | | | | | | | | | | | | | | | | | | | | | | | | | | | | | | | | | | | | | | | | | | | | | | | | | | | | | | | | | | | | | | | | | | | | | | | | | | | | | | | | | | | | | | | | | | | | | | | | | | | | | | | | | | | | | | | | | | | | | | | | | | | | | | | | | | | | | | | | | | | | | | | | | | | | | | | | |
| TOTAL 8187 100.0% 593 100.0% 8780 | | | | 593 | 100.0% | | 100.0% | | | | | | | | | | | | | | | | | | | | | | | | | | | | | | | | | | | | | | | | | | | | | | | | | | | | | | | | | | | | | | | | | | | | | | | | | | | | | | | | | | | | | | | | | | | | | | | | | | | | | | | | | | | | | | | | | | | | | | | | | | | | | | | | | | | | | | | | | | | | | | | | | | | | | | | | | | | | | | | | | | | | | | | | | | | | | | | | | | | | | | | | | | | | | | | | | | | | | | | | | | | | | | | | | | | | | | | | | | | | | | | | |

Table 1.3: Characteristics of offences and sentences (continued)

A new definition of current episode for "Breach of parole/licence" was introduced in 1998 (see explanatory note (k). 1.

2. Forensic patient: Type A - not guilty/unfit to plead by reason of mental illness: (1) Indeterminate term (2) Limiting term.

3. * Forensic patient: Type B - found to be mentally ill during custody: (1) Sentenced (2) Unsentenced.

less than 0.05%.

| | | GENDER (| of inmate | | TOTAL | | |
|---------------------------------|------------------|----------|-----------|--------|-------|--------|--|
| | М | ale | Fe | male | | | |
| Security classification of inma | ate ¹ | | - | | | | |
| A1 | 6 | 0.1% | - | - | 6 | 0.1% | |
| A2 | 411 | 5.0% | - | - | 411 | 4.7% | |
| В | 712 | 8.7% | - | - | 712 | 8.1% | |
| C1 | 1065 | 13.0% | - | - | 1065 | 12.1% | |
| C2 | 2440 | 29.8% | - | - | 2440 | 27.8% | |
| C3 | 399 | 4.9% | - | - | 399 | 4.5% | |
| Category 4 (Female) | - | - | 3 | 0.5% | 3 | * | |
| Category 3 (Female) | 1 | * | 20 | 3.4% | 21 | 0.2% | |
| Category 2 (Female) | - | - | 248 | 41.8% | 248 | 2.8% | |
| Category 1 (Female) | - | - | 24 | 4.0% | 24 | 0.3% | |
| E1 | 65 | 0.8% | - | - | 65 | 0.7% | |
| E2 | 404 | 4.9% | 18 | 3.0% | 422 | 4.8% | |
| Convicted - unclassified | 123 | 1.5% | 18 | 3.0% | 141 | 1.6% | |
| Periodic detainee - Stage 1 | 751 | 9.2% | 53 | 8.9% | 804 | 9.2% | |
| Periodic detainee - Stage 2 | 216 | 2.6% | 25 | 4.2% | 241 | 2.7% | |
| Unconvicted A2 | 642 | 7.8% | - | - | 642 | 7.3% | |
| Unconvicted B | 380 | 4.6% | - | - | 380 | 4.3% | |
| Unconvicted C1 | 215 | 2.6% | - | - | 215 | 2.4% | |
| Unconvicted E1 | 16 | 0.2% | - | - | 16 | 0.2% | |
| Unconvicted E2 | 46 | 0.6% | 5 | 0.8% | 51 | 0.6% | |
| Unconvicted Category 4 | - | - | 1 | 0.2% | 1 | * | |
| Unconvicted Category 3 | - | - | 34 | 5.7% | 34 | 0.4% | |
| Unconvicted Category 2 | - | - | 99 | 16.7% | 99 | 1.1% | |
| Unconvicted - unclassified | 295 | 3.6% | 45 | 7.6% | 340 | 3.9% | |
| TOTAL | 8187 | 100.0% | 593 | 100.0% | 8780 | 100.0% | |

Table 1.4: Inmate security classification

less than 0.05%

1. Some convicted inmates may have an "unconvicted" inmate classification if they were facing further and more serious charges or had not been re-classified at the time of the census. Therefore the total number of inmates with "convicted" inmate classifications may not be equal to the total number of convicted inmates.

| | | GENDER | r of inmate | | TOTAL | | |
|--|-------|----------------------|-------------|--------|---------|----------------------|--|
| | N | lale | Fei | male | | | |
| Correctional centre by security ra | ating | | | | | | |
| Maximum security | | | | | | | |
| Cessnock (Maximum) | 94 | 1.1% | - | - | 94 | 1.1% | |
| Goulburn (Main) | 382 | 4.7% | - | - | 382 | 4.4% | |
| Lithgow | 325 | 4.0% | _ | - | 325 | 3.7% | |
| Long Bay Hospital | 112 | 1.4% | - | - | 112 | 1.3% | |
| - Metropolitan Medical Transient | | | | | | | |
| Centre | 308 | 3.8% | _ | _ | 308 | 3.5% | |
| Malabar Special Programs Centre | 253 | 3.1% | _ | _ | 253 | 2.9% | |
| Metropolitan Remand and | 200 | 5.170 | | | 200 | 2.770 | |
| Reception Centre | 856 | 10.5% | | | 856 | 9.7% | |
| Parklea (Maximum) | 341 | 4.2% | - | - | 341 | 9.7 <i>%</i> 3.9% | |
| | 42 | 4.2 <i>%</i> 0.5% | - | - | 42 | 3.9% 0.5% | |
| Special Purpose Centre - Developmentally Delayed Unit | 42 | 0.5% | - | - | 42 7 | 0.5% | |
| | | | - | - | | | |
| Sub-total Maximum security | 2720 | 33.2% | - | - | 2720 | 31.0% | |
| Medium security | | | | | l | | |
| Bathurst (Main) | 268 | 3.3% | - | - | 268 | 3.1% | |
| Broken Hill | 41 | 0.5% | - | - | 41 | 0.5% | |
| Grafton (Main) | 131 | 1.6% | - | - | 131 | 1.5% | |
| John Morony 1 | 236 | 2.9% | - | - | 236 | 2.7% | |
| Junee - B Units | 481 | 5.9% | - | - | 481 | 5.5% | |
| Mulawa | - | - | 301 | 50.8% | 301 | 3.4% | |
| Tamworth | 58 | 0.7% | - | - | 58 | 0.7% | |
| Sub-total Medium security | 1215 | 14.8% | 301 | 50.8% | 1516 | 17.3% | |
| Minimum security | | | | | | | |
| Bathurst X-Wing | 123 | 1.5% | - | - | 123 | 1.4% | |
| Berrima | 63 | 0.8% | - | _ | 63 | 0.7% | |
| Brewarrina (Yetta Dhinnakkal) | 34 | 0.4% | - | - | 34 | 0.4% | |
| Broken Hill (Minimum) | - | - | 3 | 0.5% | 3 | * | |
| Cessnock (Minimum) | 344 | 4.2% | - | - | 344 | 3.9% | |
| Emu Plains | 577 | - | 192 | 32.4% | 192 | 2.2% | |
| Glen Innes | 122 | 1.5% | 172 | 52.470 | 122 | 1.4% | |
| Goulburn X-Wing | 122 | 1.5% | - | - | 122 | 1.4% | |
| Grafton C-Unit | 117 | 1.4% | 19 | 3.2% | 129 | 1.5% | |
| | | | 19 | J.Z 70 | | | |
| Ivanhoe (Warakirri) Camp | 27 | 0.3% | - | - | 27 | 0.3% | |
| John Morony 2 | 246 | 3.0% | - | - | 246 | 2.8% | |
| Junee - C Units | 97 | 1.2% | - | - | 97 | 1.1% | |
| Kirkconnell | 210 | 2.6% | - | - | 210 | 2.4% | |
| Mannus | 157 | 1.9% | - | - | 157 | 1.8% | |
| Malabar Special Programs Centre | 466 | 5.7% | - | - | 466 | 5.3% | |
| Oberon | 92 | 1.1% | - | - | 92 | 1.0% | |
| Parklea (Minimum) | 88 | 1.1% | - | - | 88 | 1.0% | |
| Parramatta | 324 | 4.0% | - | - | 324 | 3.7% | |
| Silverwater | 427 | 5.2% | - | - | 427 | 4.9% | |
| St. Heliers | 238 | 2.9% | - | - | 238 | 2.7% | |
| Sub-total Minimum security | 3285 | 40.1% | 214 | 36.1% | 3499 | 39.9% | |
| Sub-total Full-time custody | 7220 | 88.2% | 515 | 86.8% | 7735 | 88.1% | |

Table 1.5: Location and correctional centre security classification

| | | GENDER | of inmate | | TOTAL | | |
|------------------------------|------|--------|-----------|--------|-------|--------|--|
| | N | lale | Fe | male | | | |
| Periodic detention centres | | | | | | | |
| PD Administration | 43 | 0.5% | 3 | 0.5% | 46 | 0.5% | |
| Bathurst PDC | 47 | 0.6% | 6 | 1.0% | 53 | 0.6% | |
| Broken Hill PDC | 5 | 0.1% | - | - | 5 | 0.1% | |
| Grafton PDC | 38 | 0.5% | - | - | 38 | 0.4% | |
| Mannus PDC | 37 | 0.5% | 4 | 0.7% | 41 | 0.5% | |
| Metropolitan Mid-Week PDC | 90 | 1.1% | - | - | 90 | 1.0% | |
| Metropolitan Weekend PDC | 282 | 3.4% | - | - | 282 | 3.2% | |
| Metropolitan PDC - Stage 2 | 116 | 1.4% | - | - | 116 | 1.3% | |
| Norma Parker Mid-Week PDC | - | - | 21 | 3.5% | 21 | 0.2% | |
| Norma Parker Weekend PDC | - | - | 30 | 5.1% | 30 | 0.3% | |
| Parklea PDC | 111 | 1.4% | - | - | 111 | 1.3% | |
| Tamworth PDC | 24 | 0.3% | - | - | 24 | 0.3% | |
| Tomago PDC | 105 | 1.3% | 5 | 0.8% | 110 | 1.3% | |
| Wollongong PDC | 69 | 0.8% | 9 | 1.5% | 78 | 0.9% | |
| Sub-total Periodic detention | 967 | 11.8% | 78 | 13.2% | 1045 | 11.9% | |
| TOTAL | 8187 | 100.0% | 593 | 100.0% | 8780 | 100.0% | |

Table 1.5: Location and correctional centre security classification (continued)

| | | GENDER (| | TOTAL | | |
|------------------------------------|------|----------|-----|-------|------|-------|
| | М | ale | Fei | male | | |
| Country of birth | | | | | | |
| OCEANIA AND ANTARCTICA | | | | | | |
| AUSTRALIA (incl. ext. territories) | 5570 | 68.0% | 418 | 70.5% | 5988 | 68.2% |
| - New South Wales | 4243 | 51.8% | 310 | 52.3% | 4553 | 51.9% |
| - Victoria | 205 | 2.5% | 13 | 2.2% | 218 | 2.5% |
| - Queensland | 146 | 1.8% | 14 | 2.4% | 160 | 1.8% |
| - South Australia | 50 | 0.6% | 2 | 0.3% | 52 | 0.6% |
| - Western Australia | 32 | 0.4% | 3 | 0.5% | 35 | 0.4% |
| - Tasmania | 30 | 0.4% | 3 | 0.5% | 33 | 0.4% |
| - Northern Territory | 13 | 0.2% | 1 | 0.2% | 14 | 0.2% |
| - Australian Capital Territory | 75 | 0.9% | 5 | 0.8% | 80 | 0.9% |
| - Australian External Territories | 1 | * | - | - | 1 | * |
| - Australia (not further defined) | 775 | 9.5% | 67 | 11.3% | 842 | 9.6% |
| NEW ZEALAND | 223 | 2.7% | 22 | 3.7% | 245 | 2.8% |
| MELANESIA | 11 | 0.1% | 1 | 0.2% | 12 | 0.1% |
| - Papua New Guinea | 9 | 0.1% | 1 | 0.2% | 10 | 0.1% |
| - Solomon Islands | 1 | * | - | - | 1 | * |
| - Vanuatu | 1 | * | - | - | 1 | * |
| POLYNESIA (excl. Hawaii) | 138 | 1.7% | 4 | 0.7% | 142 | 1.6% |
| - Cook Islands | 7 | 0.1% | - | - | 7 | 0.1% |
| - Fiji | 63 | 0.8% | 2 | 0.3% | 65 | 0.7% |
| - Samoa | 10 | 0.1% | - | - | 10 | 0.1% |
| - Samoa, American | 27 | 0.3% | 1 | 0.2% | 28 | 0.3% |
| - Tonga | 30 | 0.4% | 1 | 0.2% | 31 | 0.4% |
| - Tuvalu | 1 | * | - | - | 1 | * |
| Sub-total | | | | | | |
| OCEANIA AND ANTARCTICA | 5942 | 72.6% | 445 | 75.0% | 6387 | 72.7% |
| NORTH-WEST EUROPE | | | _ | | | |
| UNITED KINGDOM | 172 | 2.1% | 12 | 2.0% | 184 | 2.1% |
| - Channel Islands | 1 | * | - | - | 1 | * |
| - England | 147 | 1.8% | 9 | 1.5% | 156 | 1.8% |
| - Northern Ireland | - | - | 1 | 0.2% | 1 | * |
| - Scotland | 24 | 0.3% | 2 | 0.3% | 26 | 0.3% |
| IRELAND | 11 | 0.1% | _ | - | 11 | 0.1% |
| WESTERN EUROPE | 51 | 0.6% | 3 | 0.5% | 54 | 0.6% |
| - Belgium | 2 | * | - | - | 2 | * |
| - France | 9 | 0.1% | - | - | 9 | 0.1% |
| - Germany | 26 | 0.3% | - | - | 26 | 0.3% |
| - Netherlands | 12 | 0.1% | 3 | 0.5% | 15 | 0.2% |
| - Switzerland | 2 | * | _ | - | 2 | * |

Table 1.6: Country of birth

| | | GENDER (| of inmate | | TOTAL | | |
|---|--------|----------|-----------|------|-------|------|--|
| | М | ale | Fe | male | | | |
| Country of birth (continued) | • | | • | | | | |
| NORTHERN EUROPE | 3 | * | 1 | 0.2% | 4 | * | |
| - Denmark | 1 | * | - | - | 1 | * | |
| - Finland | 1 | * | - | - | 1 | * | |
| - Sweden | 1 | * | 1 | 0.2% | 2 | * | |
| Sub-total NORTH-WEST EUROPE | 237 | 2.9% | 16 | 2.7% | 253 | 2.9% | |
| SOUTHERN AND EASTERN EUROPE | : | | • | | | | |
| SOUTHERN EUROPE | 81 | 1.0% | 3 | 0.5% | 84 | 1.0% | |
| - Italy | 41 | 0.5% | 1 | 0.2% | 42 | 0.5% | |
| - Malta | 17 | 0.2% | - | - | 17 | 0.2% | |
| - Portugal | 7 | 0.1% | - | - | 7 | 0.1% | |
| - Spain | 16 | 0.2% | 2 | 0.3% | 18 | 0.2% | |
| SOUTH EASTERN EUROPE | 126 | 1.5% | 1 | 0.2% | 127 | 1.4% | |
| - Albania | 2 | * | - | - | 2 | * | |
| - Bulgaria | 1 | * | - | - | 1 | * | |
| - Croatia | 11 | 0.1% | - | - | 11 | 0.1% | |
| - Cyprus | 2 | * | - | - | 2 | * | |
| - Fmr Yugoslav Rep. Of Macedonia | 20 | 0.2% | - | - | 20 | 0.2% | |
| - Greece | 29 | 0.4% | - | - | 29 | 0.3% | |
| - Romania | 25 | 0.3% | - | - | 25 | 0.3% | |
| - Yugoslavia, Federal Republic of | 36 | 0.4% | 1 | 0.2% | 37 | 0.4% | |
| EASTERN EUROPE | 36 | 0.4% | 2 | 0.3% | 38 | 0.4% | |
| - Belarus | 8 | 0.1% | 1 | 0.2% | 9 | 0.1% | |
| - Czech Republic | 5 | 0.1% | - | - | 5 | 0.1% | |
| - Hungary | 9 | 0.1% | - | - | 9 | 0.1% | |
| - Poland | 11 | 0.1% | - | - | 11 | 0.1% | |
| - Russian Federation | 2 | * | - | - | 2 | * | |
| - Ukraine | 1 | * | 1 | 0.2% | 2 | * | |
| Sub-total SOUTHERN AND EASTERN EUROPE | 243 | 3.0% | 6 | 1.0% | 249 | 2.8% | |
| NORTH AFRICA AND THE MIDDI | E EAST | | • | | | | |
| NORTH AFRICA | 8 | 0.1% | - | - | 8 | 0.1% | |
| - Algeria | 1 | * | - | - | 1 | * | |
| - Egypt | 3 | * | - | - | 3 | * | |
| - Libya | 1 | * | - | - | 1 | * | |
| - Morocco | 1 | * | - | - | 1 | * | |
| - Sudan | 1 | * | - | - | 1 | * | |
| - Tunisia | 1 | * | _ | - | 1 | * | |

| | | GENDER C | of inmate | | TOTAL | | |
|--|-----|----------|-----------|------|-------|------|--|
| | М | ale | Fe | male | | | |
| Country of birth (continued) | • | | | | | | |
| MIDDLE EAST | 172 | 2.1% | 4 | 0.7% | 176 | 2.0% | |
| - Iran | 7 | 0.1% | 1 | 0.2% | 8 | 0.1% | |
| - Iraq | 14 | 0.2% | 1 | 0.2% | 15 | 0.2% | |
| - Israel | 8 | 0.1% | - | - | 8 | 0.1% | |
| - Jordan | 5 | 0.1% | - | - | 5 | 0.1% | |
| - Kuwait | 2 | * | - | - | 2 | * | |
| - Lebanon | 103 | 1.3% | - | - | 103 | 1.2% | |
| - Saudi Arabia | 2 | * | - | - | 2 | * | |
| - Syria | 3 | * | - | - | 3 | * | |
| - Turkey | 28 | 0.3% | 2 | 0.3% | 30 | 0.3% | |
| Sub-total NORTH AFRICA AND THE MIDDLE EAST | 180 | 2.2% | 4 | 0.7% | 184 | 2.1% | |
| SOUTH-EAST ASIA | | | | | | | |
| MAINLAND SOUTH-EAST ASIA | 329 | 4.0% | 17 | 2.9% | 346 | 3.9% | |
| - Burma (Myanmar) | 4 | * | - | - | 4 | * | |
| - Cambodia | 23 | 0.3% | 2 | 0.3% | 25 | 0.3% | |
| - Laos | 19 | 0.2% | 2 | 0.3% | 21 | 0.2% | |
| - Thailand | 21 | 0.3% | - | - | 21 | 0.2% | |
| - Viet Nam | 262 | 3.2% | 13 | 2.2% | 275 | 3.1% | |
| MARITIME SOUTH-EAST ASIA | 101 | 1.2% | 9 | 1.5% | 110 | 1.3% | |
| - Indonesia | 30 | 0.4% | - | - | 30 | 0.3% | |
| - Malaysia | 28 | 0.3% | 4 | 0.7% | 32 | 0.4% | |
| - Philippines | 21 | 0.3% | 4 | 0.7% | 25 | 0.3% | |
| - Singapore | 22 | 0.3% | 1 | 0.2% | 23 | 0.3% | |
| Sub-total SOUTHEAST ASIA | 430 | 5.3% | 26 | 4.4% | 456 | 5.2% | |
| NORTH-EAST ASIA | | | | | | | |
| CHINESE ASIA (incl. Mongolia) | 95 | 1.2% | 2 | 0.3% | 97 | 1.1% | |
| - China (excl. SAR's and Taiwan) | 60 | 0.7% | 2 | 0.3% | 62 | 0.7% | |
| - Hong Kong (SAR of China) | 35 | 0.4% | - | - | 35 | 0.4% | |
| JAPAN AND THE KOREAS | 22 | 0.3% | 2 | 0.3% | 24 | 0.3% | |
| - Japan | 8 | 0.1% | 1 | 0.2% | 9 | 0.1% | |
| - Korea, Demo. People Repub. of | 2 | * | - | - | 2 | * | |
| - Korea, Republic of (South) | 12 | 0.1% | 1 | 0.2% | 13 | 0.1% | |
| Sub-total NORTH-EAST ASIA | 117 | 1.4% | 4 | 0.7% | 121 | 1.4% | |

| | | GENDER C | of inmate | | TOTAL | | |
|------------------------------|-----|----------|-----------|------|-------|------|--|
| | N | ale | Fe | male | | | |
| Country of birth (continued) | | | | | | | |
| SOUTHERN AND CENTRAL ASIA | | | | | | | |
| SOUTHERN ASIA | 18 | 0.2% | 1 | 0.2% | 19 | 0.2% | |
| - Bangladesh | 1 | * | - | - | 1 | * | |
| - India | 5 | 0.1% | 1 | 0.2% | 6 | 0.1% | |
| - Nepal | 4 | * | - | - | 4 | * | |
| - Pakistan | 5 | 0.1% | - | - | 5 | 0.1% | |
| - Sri Lanka | 3 | * | - | - | 3 | * | |
| CENTRAL ASIA | 7 | 0.1% | - | - | 7 | 0.1% | |
| - Afghanistan | 7 | 0.1% | - | - | 7 | 0.1% | |
| Sub-total | | | | | | | |
| SOUTHERN & CENTRAL ASIA | 25 | 0.3% | 1 | 0.2% | 26 | 0.3% | |
| AMERICAS | | | | | | | |
| NORTHERN AMERICA | 33 | 0.4% | 4 | 0.7% | 37 | 0.4% | |
| - Canada | 11 | 0.1% | - | - | 11 | 0.1% | |
| - United States of America | 22 | 0.3% | 4 | 0.7% | 26 | 0.3% | |
| SOUTH AMERICA | 50 | 0.6% | 6 | 1.0% | 56 | 0.6% | |
| - Argentina | 7 | 0.1% | 1 | 0.2% | 8 | 0.1% | |
| - Bolivia | 1 | * | 1 | 0.2% | 2 | * | |
| - Brazil | 3 | * | 1 | 0.2% | 4 | * | |
| - Chile | 10 | 0.1% | 1 | 0.2% | 11 | 0.1% | |
| - Colombia | 12 | 0.1% | 2 | 0.3% | 14 | 0.2% | |
| - Ecuador | 1 | * | - | - | 1 | * | |
| - Peru | 6 | 0.1% | - | - | 6 | 0.1% | |
| - Uruguay | 8 | 0.1% | - | - | 8 | 0.1% | |
| - Venezuela | 2 | * | - | - | 2 | * | |
| CENTRAL AMERICA | 18 | 0.2% | - | - | 18 | 0.2% | |
| - Costa Rica | 1 | * | - | - | 1 | 0.0% | |
| - El Salvador | 9 | 0.1% | - | - | 9 | 0.1% | |
| - Guatemala | 1 | * | - | - | 1 | * | |
| - Mexico | 4 | * | - | - | 4 | * | |
| - Nicaragua | 3 | * | - | - | 3 | * | |
| CARIBBEAN | 4 | * | 1 | 0.2% | 5 | 0.1% | |
| - Bahamas | 1 | * | - | - | 1 | * | |
| - Cuba | 2 | * | - | - | 2 | * | |
| - Jamaica | 1 | * | - | - | 1 | * | |
| - Puerto Rico | - | - | 1 | 0.2% | 1 | * | |
| Sub-total | | | | | | | |
| AMERICAS | 105 | 1.3% | 11 | 1.9% | 116 | 1.3% | |

| | | GENDER (| of inmate | | TOTAL | | |
|---------------------------------|------|----------|-----------|--------|-------|--------|--|
| | М | ale | Fe | Female | | | |
| Country of birth | | | | | | | |
| SUB-SAHARAN AFRICA | | | | | | | |
| CENTRAL & WEST AFRICA | 7 | 0.1% | - | - | 7 | 0.1% | |
| - Ghana | 1 | * | - | - | 1 | * | |
| - Mauritania | 1 | * | - | - | 1 | * | |
| - Nigeria | 3 | * | - | - | 3 | * | |
| - Sierra Leone | 2 | * | - | - | 2 | * | |
| SOUTHERN & EAST AFRICA | 21 | 0.3% | 4 | 0.7% | 25 | 0.3% | |
| - Mauritius | 1 | * | - | - | 1 | * | |
| - South Africa | 14 | 0.2% | 4 | 0.7% | 18 | 0.2% | |
| - Tanzania | 1 | * | | | | | |
| - Uganda | 1 | * | - | - | 1 | * | |
| - Zambia | 1 | * | - | - | 1 | * | |
| - Zimbabwe | 1 | * | - | - | 1 | * | |
| - Southern & East Africa (nec) | 2 | * | - | - | 2 | * | |
| Sub-total SUB-SAHARAN AFRICA | 28 | 0.3% | 4 | 0.7% | 32 | 0.4% | |
| UNKNOWN | 880 | 10.7% | 76 | 12.8% | 956 | 10.9% | |
| TOTAL | 8187 | 100.0% | 593 | 100.0% | 8780 | 100.0% | |

* Less than 0.05%

nfd not further defined

nec not elsewhere classified

| | | GENDER (| of inmate | | TOTAL | | |
|--|------|----------|-----------|-------|-------|-------|--|
| | М | ale | Fer | male | | | |
| Statistical subdivision (SSD) | | | | | | | |
| New South Wales | | | | | | | |
| Inner Sydney | 612 | 7.5% | 51 | 8.6% | 663 | 7.6% | |
| Eastern Suburbs | 157 | 1.9% | 10 | 1.7% | 167 | 1.9% | |
| St. George - Sutherland | 295 | 3.6% | 19 | 3.2% | 314 | 3.6% | |
| Canterbury - Bankstown | 426 | 5.2% | 28 | 4.7% | 454 | 5.2% | |
| Fairfield - Liverpool | 744 | 9.1% | 61 | 10.3% | 805 | 9.2% | |
| Outer South Western Sydney | 366 | 4.5% | 36 | 6.1% | 402 | 4.6% | |
| Inner Western Sydney | 172 | 2.1% | 8 | 1.3% | 180 | 2.1% | |
| Central Western Sydney | 433 | 5.3% | 35 | 5.9% | 468 | 5.3% | |
| Outer Western Sydney | 379 | 4.6% | 24 | 4.0% | 403 | 4.6% | |
| Blacktown - Baulkham Hills | 574 | 7.0% | 39 | 6.6% | 613 | 7.0% | |
| Lower Northern Sydney | 121 | 1.5% | 9 | 1.5% | 130 | 1.5% | |
| Hornsby - Ku-ring-gai | 72 | 0.9% | 4 | 0.7% | 76 | 0.9% | |
| Northern Beaches | 109 | 1.3% | 6 | 1.0% | 115 | 1.3% | |
| Gosford - Wyong | 296 | 3.6% | 27 | 4.6% | 323 | 3.7% | |
| Sub-total Sydney Statistical Division | 4756 | 58.1% | 357 | 60.2% | 5113 | 58.2% | |
| Newcastle | 524 | 6.4% | 34 | 5.7% | 558 | 6.4% | |
| Hunter S.D. balance | 61 | 0.7% | 3 | 0.5% | 64 | 0.7% | |
| Wollongong | 217 | 2.7% | 19 | 3.2% | 236 | 2.7% | |
| Illawarra S.D. balance | 147 | 1.8% | 12 | 2.0% | 159 | 1.8% | |
| Tweed Heads | 29 | 0.4% | 1 | 0.2% | 30 | 0.3% | |
| Richmond - Tweed S.D. | 123 | 1.5% | 12 | 2.0% | 135 | 1.5% | |
| Clarence | 162 | 2.0% | 6 | 1.0% | 168 | 1.9% | |
| Hastings | 139 | 1.7% | 7 | 1.2% | 146 | 1.7% | |
| Northern Slopes | 95 | 1.2% | 6 | 1.0% | 101 | 1.2% | |
| Northern Tablelands | 70 | 0.9% | 4 | 0.7% | 74 | 0.8% | |
| North Central Plain | 60 | 0.7% | 1 | 0.2% | 61 | 0.7% | |
| Central Macquarie | 137 | 1.7% | 2 | 0.3% | 139 | 1.6% | |
| Macquarie - Barwon | 39 | 0.5% | 5 | 0.8% | 44 | 0.5% | |
| Upper Darling | 29 | 0.4% | - | - | 29 | 0.3% | |
| Bathurst - Orange | 114 | 1.4% | 17 | 2.9% | 131 | 1.5% | |
| Central Tablelands (excl. Bath-Orange) | 41 | 0.5% | 3 | 0.5% | 44 | 0.5% | |
| Lachlan | 73 | 0.9% | 7 | 1.2% | 80 | 0.9% | |
| Queanbeyan | 41 | 0.5% | 2 | 0.3% | 43 | 0.5% | |
| Southern Tablelands (excl. Queanbeyan) | 82 | 1.0% | 4 | 0.7% | 86 | 1.0% | |
| Lower South Coast | 58 | 0.7% | 1 | 0.2% | 59 | 0.7% | |
| Snowy | 10 | 0.1% | - | - | 10 | 0.1% | |
| Central Murrumbidgee | 133 | 1.6% | 9 | 1.5% | 142 | 1.6% | |
| Lower Murrumbidgee | 40 | 0.5% | 2 | 0.3% | 42 | 0.5% | |

Table 1.7: Statistical subdivision (SSD) of last known address

| | | GENDER C | of inmate | | TOTAL | |
|------------------------------------|------|----------|-----------|--------|-------|--------|
| | М | ale | Fei | male | | |
| Statistical subdivision (SSD) | | | | | | |
| New South Wales (continued) | _ | | _ | | _ | |
| Albury | 42 | 0.5% | 1 | 0.2% | 43 | 0.5% |
| Upper Murray (excl. Albury) | 11 | 0.1% | 1 | 0.2% | 12 | 0.1% |
| Central Murray | 11 | 0.1% | 1 | 0.2% | 12 | 0.1% |
| Murray - Darling | 13 | 0.2% | - | - | 13 | 0.1% |
| Far West | 35 | 0.4% | 3 | 0.5% | 38 | 0.4% |
| Sub-total NSW excl. Sydney SD | 2536 | 31.0% | 163 | 27.5% | 2699 | 30.7% |
| Sub-total New South Wales | 7292 | 89.1% | 520 | 87.7% | 7812 | 89.0% |
| Other states/territories | _ | | _ | | _ | |
| Victoria | 59 | 0.7% | 2 | 0.3% | 61 | 0.7% |
| Queensland | 74 | 0.9% | 2 | 0.3% | 76 | 0.9% |
| South Australia | 22 | 0.3% | - | - | 22 | 0.3% |
| Western Australia | 15 | 0.2% | - | - | 15 | 0.2% |
| Tasmania | 11 | 0.1% | 2 | 0.3% | 13 | 0.1% |
| Northern Territory | 2 | * | 2 | 0.3% | 4 | 0.0% |
| Australian Capital Territory | 105 | 1.3% | 13 | 2.2% | 118 | 1.3% |
| Sub-total other states/territories | 288 | 3.5% | 21 | 3.5% | 309 | 3.5% |
| No fixed abode | 237 | 2.9% | 15 | 2.5% | 252 | 2.9% |
| Overseas | 63 | 0.8% | 6 | 1.0% | 69 | 0.8% |
| Unknown | 307 | 3.8% | 31 | 5.2% | 338 | 3.9% |
| TOTAL | 8187 | 100.0% | 593 | 100.0% | 8780 | 100.0% |

Table 1.7: Statistical subdivision (SSD) of last known address (continued)

Section 2

FULL-TIME CUSTODY INMATES

- inmates held in gazetted full-time correctional centres

| 2 | | | | | | i | |
|-------------|--------------------------------------|-------------------------------|------------------------------------|--|--|--|---|
| <u>-</u> | TOTAL NUMBER OF F | PERSONS | | | | 773 | .5 |
| 2 | GENDER | | 7220 515 | • | | | |
| 2 | ABORIGINALITY | | Nor | original/TSI 1-Aboriginal/ ⁷ | rsi | 1244 6430 | (83.1% |
| 2 | AGE | | | known | | 61 | (|
| | | ſ | Male | | Female | | Total |
| | 18 - 24 years | 1846 | 25.6% | 6 15 | 29.3% | 1997 | 25.8% |
| | 25 - 34 years | 2843 | 39.4% | 6 209 | 9 40.6% | 3052 | 39.5% |
| | 35 - 44 years | 1507 | 20.9% | 5 118 | 3 22.9% | 1625 | 21.0% |
| | 45 years + | 1024 | 14.2% | 6 37 | 7.2% | 1061 | 13.7% |
| | Total | 7220 | 100% | | | 7735 | 100.0% |
| 2 2 2 | COUNTRY OF BIRTH ENGLISH SPEAKING | STATUS OF | Aus Oth Nor Unk | 5355 1719 661 5355 454 1265 661 | (22.2% (8.5%) (69.2%) (5.9%) (16.4%) | | |
| | | · | Yes No | | | 5459 2276 | • |
| 2 | MAXIMUM PERIOD O | f Imprisoni | Uns Les 2 to 5 to 20 y | sentenced s than 2 yea 5 years 20 years years + or Forensic | | 1595 2458 1433 1892 192 165 | (31.8%) (18.5%) (24.5%) (2.5%) |
| 2 | INMATE SECURITY C | LASSIFICAT | ION | | | | |
| Se | curity level C | Convicted classification Unco | | Unconvicte | ed classification | Tota | I |
| Ма | iximum | 482 | 8.1% | 658 | 37.0% | 1140 | 14.7% |
| | dium | 1137 | 19.1% | 432 | 24.3% | 1569 | 20.3% |
| Me | nimum | 4197 | 70.5% | 348 | 19.6% | 4545 | 58.8% |
| | | | | 340 | | | 6.2% |
| Mir | classified | 141 | 2.4% | | | | 0.270 |
| | dium | 1137 | 19.1% 70.5% | 432 348 | 24.3% | 1569 | 20 50 |

| | | GENDER | of inmate | | TOTAL | | |
|-----------------------------------|-------|--------|-----------|--------|-------|--------|--|
| | | Male | Fe | male | | | |
| Age at Census date (years) | - | | - | | | | |
| 18 | 99 | 1.4% | 6 | 1.2% | 105 | 1.4% | |
| 19 | 187 | 2.6% | 12 | 2.3% | 199 | 2.6% | |
| 20 | 282 | 3.9% | 21 | 4.1% | 303 | 3.9% | |
| 21-22 | 622 | 8.6% | 64 | 12.4% | 686 | 8.9% | |
| 23-24 | 656 | 9.1% | 48 | 9.3% | 704 | 9.1% | |
| 25-29 | 1549 | 21.5% | 125 | 24.3% | 1674 | 21.6% | |
| 30-34 | 1294 | 17.9% | 84 | 16.3% | 1378 | 17.8% | |
| 35-39 | 891 | 12.3% | 79 | 15.3% | 970 | 12.5% | |
| 40-44 | 616 | 8.5% | 39 | 7.6% | 655 | 8.5% | |
| 45-49 | 402 | 5.6% | 24 | 4.7% | 426 | 5.5% | |
| 50-54 | 311 | 4.3% | 7 | 1.4% | 318 | 4.1% | |
| 55-59 | 162 | 2.2% | 4 | 0.8% | 166 | 2.1% | |
| 60-64 | 90 | 1.2% | 1 | 0.2% | 91 | 1.2% | |
| 65 + | 59 | 0.8% | 1 | 0.2% | 60 | 0.8% | |
| Aboriginality | | | | | | | |
| Aboriginal/Torres Strait Is. | 1114 | 15.4% | 130 | 25.2% | 1244 | 16.1% | |
| Non-Aboriginal | 6046 | 83.7% | 384 | 74.6% | 6430 | 83.1% | |
| Unknown | 60 | 0.8% | 1 | 0.2% | 61 | 0.8% | |
| Known prior imprisonment as an | adult | | | | | | |
| Known prior imprisonment | 5106 | 70.7% | 353 | 68.5% | 5459 | 70.6% | |
| - full-time custody (convicted) | 3919 | 54.3% | 249 | 48.4% | 4168 | 53.9% | |
| - full-time custody (fines only) | 154 | 2.1% | 20 | 3.9% | 174 | 2.3% | |
| - full-time custody (remand only) | 965 | 13.4% | 79 | 15.3% | 1044 | 13.5% | |
| - periodic detention | 68 | 0.9% | 5 | 1.0% | 73 | 0.9% | |
| No prior imprisonment | 2114 | 29.3% | 162 | 31.5% | 2276 | 29.4% | |
| Marital status at reception | | 271070 | | 011070 | 2270 | 271170 | |
| Never married | 4237 | 58.7% | 290 | 56.3% | 4527 | 58.5% | |
| Married/de-facto | 2297 | 31.8% | 176 | 34.2% | 2473 | 32.0% | |
| Separated | 217 | 3.0% | 21 | 4.1% | 2473 | 3.1% | |
| 1 | | | | | | | |
| Divorced | 335 | 4.6% | 18 | 3.5% | 353 | 4.6% | |
| Widowed | 48 | 0.7% | 6 | 1.2% | 54 | 0.7% | |
| Unknown | 86 | 1.2% | 4 | 0.8% | 90 | 1.2% | |
| English speaking status of count | | | | | | | |
| Australian born | 4987 | 69.1% | 368 | 71.5% | 5355 | 69.2% | |
| Other English speaking | 419 | 5.8% | 35 | 6.8% | 454 | 5.9% | |
| Non-English speaking | 1212 | 16.8% | 53 | 10.3% | 1265 | 16.4% | |
| | (02 | 0.20/ | 50 | | //1 | | |
| Unknown | 602 | 8.3% | 59 | 11.5% | 661 | 8.5% | |

Table 2.1: Demographic characteristics

| | | GENDER (| TOTAL | | | |
|---------------------------------------|------------|----------|--------|--------|------|--------|
| | M | ale | Female | | | |
| Legal status | | | | | | |
| Under sentence - no appeal | 5179 | 71.7% | 318 | 61.7% | 5497 | 71.1% |
| Appellant | 516 | 7.1% | 51 | 9.9% | 567 | 7.3% |
| Forensic patient | 72 | 1.0% | 4 | 0.8% | 76 | 1.0% |
| Remand/trial | 1419 | 19.7% | 141 | 27.4% | 1560 | 20.2% |
| Awaiting deportation | 31 | 0.4% | 1 | 0.2% | 32 | 0.4% |
| Awaiting extradition | 3 | * | - | - | 3 | * |
| Type of sentence | | | | | | |
| Not under sentence | 1453 | 20.1% | 142 | 27.6% | 1595 | 20.6% |
| Life | 88 | 1.2% | 1 | 0.2% | 89 | 1.2% |
| Forensic patient | 72 | 1.0% | 4 | 0.8% | 76 | 1.0% |
| Sentence/Non Parole ¹ | 4417 | 61.2% | 256 | 49.7% | 4673 | 60.4% |
| Sentence/Parole declined ¹ | 1187 | 16.4% | 112 | 21.7% | 1299 | 16.8% |
| Fine default ² | 3 | * | - | - | 3 | * |
| Level of Court of most seriou | is offence | | | | | |
| Supreme | 1037 | 14.4% | 41 | 8.0% | 1078 | 13.9% |
| District | 3145 | 43.6% | 193 | 37.5% | 3338 | 43.2% |
| Local | 2488 | 34.5% | 227 | 44.1% | 2715 | 35.1% |
| Parole Board | 441 | 6.1% | 45 | 8.7% | 486 | 6.3% |
| Drug Court ³ | 68 | 0.9% | 7 | 1.4% | 75 | 1.0% |
| Children's Court | 5 | 0.1% | - | - | 5 | 0.1% |
| Federal/Other | 4 | 0.1% | 2 | 0.4% | 6 | 0.1% |
| Immigration | 32 | 0.4% | - | - | 32 | 0.4% |
| State of Court of most seriou | s offence | | | | | |
| New South Wales | 7057 | 97.7% | 502 | 97.5% | 7559 | 97.7% |
| Victoria | 5 | 0.1% | - | - | 5 | 0.1% |
| Queensland | 13 | 0.2% | - | - | 13 | 0.2% |
| South Australia | 3 | * | - | - | 3 | * |
| Western Australia | 4 | 0.1% | 1 | 0.2% | 5 | 0.1% |
| Tasmania | - | - | - | - | - | - |
| Northern Territory | - | - | - | - | - | - |
| Australian Capital Territory | 138 | 1.9% | 12 | 2.3% | 150 | 1.9% |
| TOTAL | 7220 | 100.0% | 515 | 100.0% | 7735 | 100.0% |

Table 2.2: Legal status characteristics

* Less than 0.05%

1. New legislation Crimes (Administration of Sentences Acts), 1999 introduced in March 2000. See explanatory note (g).

2. New legislation relating to the Fines Act, 1996 was introduced in 1998. See explanatory note (g).

3. Drug Court program commenced on February 8, 1999. See explanatory note (h).

| | | GENDER | TOTAL | | | |
|---------------------------------------|---------------|--------------|--------------|-----------------|---------------|--------|
| | N | lale | Fe | Female | | |
| Most serious offence ¹ | | | | | | |
| Murder | 480 | 6.6% | 22 | 4.3% | 502 | 6.5% |
| Attempt murder | 79 | 1.1% | 1 | 0.2% | 80 | 1.0% |
| Conspiracy to murder | 18 | 0.2% | 2 | 0.4% | 20 | 0.3% |
| Manslaughter | 102 | 1.4% | 15 | 2.9% | 117 | 1.5% |
| Major assault | 658 | 9.1% | 27 | 5.2% | 685 | 8.9% |
| Other assault | 337 | 4.7% | 28 | 5.4% | 365 | 4.7% |
| Rape | 4 | 0.1% | - | - | 4 | 0.1% |
| Serious sexual assault | 407 | 5.6% | 3 | 0.6% | 410 | 5.3% |
| Incest/carnal knowledge | 104 | 1.4% | - | - | 104 | 1.3% |
| Indecent assault | 72 | 1.0% | - | - | 72 | 0.9% |
| Buggery/bestiality | 29 | 0.4% | - | - | 29 | 0.4% |
| Robbery with major assault | 787 | 10.9% | 46 | 8.9% | 833 | 10.8% |
| Other robbery | 403 | 5.6% | 26 | 5.0% | 429 | 5.5% |
| Fraud | 203 | 2.8% | 38 | 7.4% | 241 | 3.1% |
| Break, enter and steal | 894 | 12.4% | 63 | 12.2% | 957 | 12.4% |
| Other steal | 621 | 8.6% | 81 | 15.7% | 702 | 9.1% |
| Driving/traffic | 412 | 5.7% | 21 | 4.1% | 433 | 5.6% |
| Offences against order | 291 | 4.0% | 26 | 5.0% | 317 | 4.1% |
| Breach of parole/licence ² | 338 | 4.7% | 42 | 8.2% | 380 | 4.9% |
| Drug offences | 838 | 11.6% | 63 | 12.2% | 901 | 11.6% |
| Other offences | 143 | 2.0% | 11 | 2.1% | 154 | 2.0% |
| Are there any other offences f | for inmates | whose most s | erious offen | ice is breach o | f parole/lice | nce ? |
| Not Breach of Parole | 6882 | 95.3% | 473 | 91.8% | 7355 | 95.1% |
| No other offence (excl. fines) | 111 | 1.5% | 14 | 2.7% | 125 | 1.6% |
| Remand for other offence(s) | 84 | 1.2% | 8 | 1.6% | 92 | 1.2% |
| Convicted for other offence(s) | 143 | 2.0% | 20 | 3.9% | 163 | 2.1% |
| Is any offence a federal offence | ce ? | | | | | |
| Yes ³ | 472 | 6.5% | 38 | 7.4% | 510 | 6.6% |
| No | 6748 | 93.5% | 477 | 92.6% | 7225 | 93.4% |
| Is the most serious offence a | federal offer | nce ? | | | | |
| Yes ³ | 368 | 5.1% | 30 | 5.8% | 398 | 5.1% |
| No | 6852 | 94.9% | 485 | 94.2% | 7337 | 94.9% |
| TOTAL | 7220 | 100.0% | 515 | 100.0% | 7735 | 100.0% |

1. A new definition of current episode for "Breach of parole/licence" inmates was introduced in 1998. See explanatory note (k).

2. New category in 1998. Previously included in "Offences against order". See explanatory note (j).

3. New counting rule in 2000, now includes remand inmates whose most serious charge is a federal offence. See explanatory note (j).

| | | GENDER (| TOTAL | | | | | | | |
|--|--------------|-------------|--------|--------|------|--------|--|--|--|--|
| | М | ale | Female | | | | | | | |
| Is the inmate serving a term for breach of parole, licence or escape ? | | | | | | | | | | |
| No breaches | 6255 | 86.4% | 453 | 88.0% | 6708 | 86.5% | | | | |
| Breach of parole | 818 | 11.3% | 56 | 10.9% | 874 | 11.3% | | | | |
| Breach of licence | 4 | 0.1% | - | - | 4 | 0.1% | | | | |
| Escape | 100 | 1.4% | 5 | 1.0% | 105 | 1.4% | | | | |
| Breach of parole and escape | 43 | 0.6% | 1 | 0.2% | 44 | 0.6% | | | | |
| Breach of licence and escape | - | - | - | - | - | - | | | | |
| Length of aggregate sentence | 1 | | | | | | | | | |
| Not under sentence | 1453 | 20.1% | 142 | 27.6% | 1595 | 20.6% | | | | |
| 1 - 7 days | 7 | 0.1% | 1 | 0.2% | 8 | 0.1% | | | | |
| 8 - < 1 month | 25 | 0.3% | 7 | 1.4% | 32 | 0.4% | | | | |
| 1 month - < 3 months | 67 | 0.9% | 8 | 1.6% | 75 | 1.0% | | | | |
| 3 months - < 6 months | 318 | 4.4% | 32 | 6.2% | 350 | 4.5% | | | | |
| 6 months - < 9 months | 464 | 6.4% | 42 | 8.2% | 506 | 6.5% | | | | |
| 9 months - < 1 year | 561 | 7.8% | 44 | 8.5% | 605 | 7.8% | | | | |
| 1 - < 2 years | 812 | 11.2% | 70 | 13.6% | 882 | 11.4% | | | | |
| 2 - < 5 years | 1338 | 18.5% | 95 | 18.4% | 1433 | 18.5% | | | | |
| 5 - < 7 years | 673 | 9.3% | 28 | 5.4% | 701 | 9.0% | | | | |
| 7 - < 10 years | 606 | 8.4% | 17 | 3.3% | 623 | 8.0% | | | | |
| 10 - < 15 years | 368 | 5.1% | 13 | 2.5% | 381 | 4.9% | | | | |
| 15 - < 20 years | 180 | 2.5% | 7 | 1.4% | 187 | 2.4% | | | | |
| 20 years + | 188 | 2.6% | 4 | 0.8% | 192 | 2.5% | | | | |
| Life | 88 | 1.2% | 1 | 0.2% | 89 | 1.1% | | | | |
| Forensic patient | 72 | 1.0% | 4 | 0.8% | 76 | 1.0% | | | | |
| Indeterminate sentences - Lif | e and Forens | sic Patient | | | | | | | | |
| Not Life or Forensic patient | 7076 | 97.8% | 511 | 99.2% | 7587 | 97.9% | | | | |
| Life "Natural Life" | 17 | 0.2% | - | - | 17 | 0.2% | | | | |
| Life - yet to be redetermined | 31 | 0.4% | - | - | 31 | 0.4% | | | | |
| Life / Non Parole period | 31 | 0.4% | 1 | 0.2% | 32 | 0.4% | | | | |
| Life - Breach of parole/licence | 2 | * | - | - | 2 | * | | | | |
| Life (ACT) | 4 | 0.1% | - | - | 4 | 0.1% | | | | |
| Life (Federal) | 3 | * | - | - | 3 | * | | | | |
| Forensic patient - Type A(1) ² | 34 | 0.5% | - | - | 34 | 0.4% | | | | |
| Forensic patient - Type A(2) ² | 6 | 0.1% | 1 | 0.2% | 7 | 0.1% | | | | |
| Forensic patient - Type B(1) ³ | 16 | 0.2% | 3 | 0.6% | 19 | 0.2% | | | | |
| Forensic patient - Type B(2) ³ | 16 | 0.2% | - | - | 16 | 0.2% | | | | |
| TOTAL | 7236 | 100.0% | 515 | 100.0% | 7751 | 100.0% | | | | |

| Table 2.3: Characteristics of offences and sentences | (continued) |
|--|-------------|
|--|-------------|

A new definition of current episode for "Breach of parole/licence" inmates was introduced in 1998 (see explanatory note (k). 1.

Forensic patient: Type A - not guilty/unfit to plead by reason of mental illness: (1) Indeterminate term (2) Limiting term. 2.

3. * Forensic patient: Type B - found to be mentally ill during custody: (1) Sentenced (2) Unsentenced.

| | | GENDER (| TOTAL | | | | | |
|--|------|----------|--------|--------|------|--------|--|--|
| | М | ale | Female | | | | | |
| Security classification of inmate ¹ | | | | | | | | |
| A1 | 6 | 0.1% | - | - | 6 | 0.1% | | |
| A2 | 411 | 5.7% | - | - | 411 | 5.3% | | |
| В | 712 | 9.9% | - | - | 712 | 9.2% | | |
| C1 | 1065 | 14.8% | - | - | 1065 | 13.8% | | |
| C2 | 2440 | 33.8% | - | - | 2440 | 31.5% | | |
| C3 | 399 | 5.5% | - | - | 399 | 5.2% | | |
| Category 4 (Female) | - | - | 3 | 0.6% | 3 | * | | |
| Category 3 (Female) | 1 | * | 20 | 3.9% | 21 | 0.3% | | |
| Category 2 (Female) | - | - | 248 | 48.2% | 248 | 3.2% | | |
| Category 1 (Female) | - | - | 24 | 4.7% | 24 | 0.3% | | |
| E1 | 65 | 0.9% | - | - | 65 | 0.8% | | |
| E2 | 404 | 5.6% | 18 | 3.5% | 422 | 5.5% | | |
| Convicted - unclassified | 295 | 4.1% | 45 | 8.7% | 340 | 4.4% | | |
| Unconvicted A2 | 642 | 8.9% | - | - | 642 | 8.3% | | |
| Unconvicted B | 380 | 5.3% | - | - | 380 | 4.9% | | |
| Unconvicted C1 | 215 | 3.0% | - | - | 215 | 2.8% | | |
| Unconvicted E1 | 16 | 0.2% | - | - | 16 | 0.2% | | |
| Unconvicted E2 | 46 | 0.6% | 5 | 1.0% | 51 | 0.7% | | |
| Unconvicted Category 4 | - | - | 1 | 0.2% | 1 | * | | |
| Unconvicted Category 3 | - | - | 34 | 6.6% | 34 | 0.4% | | |
| Unconvicted Category 2 | - | - | 99 | 19.2% | 99 | 1.3% | | |
| Unconvicted - unclassified | 123 | 1.7% | 18 | 3.5% | 141 | 1.8% | | |
| TOTAL | 7220 | 100.0% | 515 | 100.0% | 7735 | 100.0% | | |

Table 2.4: Inmate security classification

less than 0.05%

4. Some convicted inmates may have an "unconvicted" inmate classification if they were facing further and more serious charges or had not been re-classified at the time of the census. Therefore the total number of inmates with "convicted" inmate classifications may not be equal to the total number of convicted inmates.

| | GENDER OF INMATE | | | | TOTAL | | |
|------------------------------------|------------------|--------|-----|------------|-------------|--------|--|
| | Ν | /lale | Fei | male | | | |
| Correctional centre by security ra | ating | | | | | | |
| Maximum security | | | | | | | |
| Cessnock (Maximum) | 94 | 1.3% | - | - | 94 | 1.2% | |
| Goulburn (Main) | 382 | 5.3% | - | - | 382 | 4.9% | |
| Lithgow | 325 | 4.5% | - | - | 325 | 4.2% | |
| Long Bay Hospital | 112 | 1.6% | - | - | 112 | 1.4% | |
| - Metropolitan Medical Transient | | | | | | | |
| Centre | 308 | 4.3% | - | - | 308 | 4.0% | |
| Malabar Special Programs Centre | 253 | 3.5% | - | - | 253 | 3.3% | |
| Metropolitan Remand and | | | | | | | |
| Reception Centre | 856 | 11.9% | - | - | 856 | 11.1% | |
| Parklea - Maximum | 341 | 4.7% | - | - | 341 | 4.4% | |
| Special Purpose Centre | 42 | 0.6% | - | - | 42 | 0.5% | |
| - Developmentally Delayed Unit | 7 | 0.1% | - | - | 7 | 0.1% | |
| Sub-total Maximum security | 2720 | 37.7% | - | - | 2720 | 35.2% | |
| Medium security | | | | | | | |
| Bathurst (Main) | 268 | 3.7% | - | - | 268 | 3.5% | |
| Broken Hill | 41 | 0.6% | _ | - | 41 | 0.5% | |
| Grafton (Main) | 131 | 1.8% | _ | _ | 131 | 1.7% | |
| John Morony 1 | 236 | 3.3% | _ | _ | 236 | 3.1% | |
| Junee - B Units | 481 | 6.7% | _ | | 481 | 6.2% | |
| Mulawa | 401 | 0.770 | 301 | - 58.4% | 301 | 3.9% | |
| Tamworth | 58 | 0.8% | 301 | 30.470 | 58 | 0.8% | |
| Sub-total Medium security | 1215 | 16.8% | 301 | 58.4% | <u>1516</u> | 19.6% | |
| Minimum security | 1210 | 10.070 | 007 | 00.170 | 1010 | 17.070 | |
| - | 100 | 1.7% | | | 100 | 1 / 0/ | |
| Bathurst X-Wing | 123 | | - | - | 123 | 1.6% | |
| Berrima | 63 34 | 0.9% | - | - | 63 | 0.8% | |
| Brewarrina (Yetta Dhinnakkal) | 34 | 0.5% | - | - | 34 | 0.4% | |
| Broken Hill (Minimum) | - | - | 3 | 0.6% | 3 | | |
| Cessnock (Minimum) | 344 | 4.8% | - | - | 344 | 4.4% | |
| Emu Plains | - | - | 192 | 37.3% | 192 | 2.5% | |
| Glen Innes | 122 | 1.7% | - | - | 122 | 1.6% | |
| Goulburn X-Wing | 117 | 1.6% | - | - | 117 | 1.5% | |
| Grafton C-Unit | 110 | 1.5% | 19 | 3.7% | 129 | 1.7% | |
| Ivanhoe (Warakirri) Camp | 27 | 0.4% | - | - | 27 | 0.3% | |
| Malabar Special Programs Centre | 466 | 6.5% | | | 466 | 6.0% | |
| John Morony | 246 | 3.4% | - | - | 246 | 3.2% | |
| Junee - C Units | 97 | 1.3% | - | - | 97 | 1.3% | |
| Kirkconnell | 210 | 2.9% | - | - | 210 | 2.7% | |
| Mannus | 157 | 2.2% | - | - | 157 | 2.0% | |
| Oberon | 92 | 1.3% | - | - | 92 | 1.2% | |
| Parklea (Minimum) | 88 | 1.2% | - | - | 88 | 1.1% | |
| Parramatta | 324 | 4.5% | - | - | 324 | 4.2% | |
| Silverwater | 427 | 5.9% | - | - | 427 | 5.5% | |
| St. Heliers | 238 | 3.3% | - | - | 238 | 3.1% | |
| Sub-total Minimum security | 3285 | 45.5% | 214 | 41.6% | 3499 | 45.2% | |
| Sub-total Full-time custody | 7220 | 100.0% | 515 | 100.0% | 7735 | 100.0% | |

Table 2.5: Location and correctional centre security classification

| | | GENDER | TOTAL | | | |
|-------------------------------------|----------|-----------|--------|-----------|----------|-----------|
| | М | ale | Female | | | |
| Country of birth | | | | | | |
| OCEANIA AND ANTARCTICA | | | | | | |
| AUSTRALIA (incl. ext. territories) | 4987 | 69.1% | 368 | 71.5% | 5355 | 69.2% |
| - New South Wales | 3849 | 53.3% | 277 | 53.8% | 4126 | 53.3% |
| - Victoria | 198 | 2.7% | 10 | 1.9% | 208 | 2.7% |
| - Queensland | 134 | 1.9% | 14 | 2.7% | 148 | 1.9% |
| - South Australia | 46 | 0.6% | 2 | 0.4% | 48 | 0.6% |
| - Western Australia | 31 | 0.4% | 3 | 0.6% | 34 | 0.4% |
| - Tasmania | 30 | 0.4% | 3 | 0.6% | 33 | 0.4% |
| - Northern Territory | 13 | 0.2% | 1 | 0.2% | 14 | 0.2% |
| - Australian Capital Territory | 71 | 1.0% | 4 | 0.8% | 75 | 1.0% |
| - Australian External Territories | 1 | * | - | - | 1 | * |
| - Australia (not further defined) | 614 | 8.5% | 54 | 10.5% | 668 | 8.6% |
| NEW ZEALAND | 205 | 2.8% | 19 | 3.7% | 224 | 2.9% |
| MELANESIA | 10 | 0.1% | 1 | 0.2% | 11 | 0.1% |
| - Papua New Guinea | 8 | 0.1% | 1 | 0.2% | 9 | 0.1% |
| - Solomon Islands | 1 | * | - | - | 1 | * |
| - Vanuatu | 1 | * | - | - | 1 | * |
| POLYNESIA (excl. Hawaii) | 125 | 1.7% | 2 | 0.4% | 127 | 1.6% |
| - Cook Islands | 6 | 0.1% | - | - | 6 | 0.1% |
| - Fiji | 59 | 0.8% | 2 | 0.4% | 61 | 0.8% |
| - Samoa | 9 | 0.1% | - | - | 9 | 0.1% |
| - Samoa, American | 26 | 0.4% | - | - | 26 | 0.3% |
| - Tonga | 24 | 0.3% | - | - | 24 | 0.3% |
| - Tuvalu | 1 | * | - | - | 1 | * |
| Sub-total OCEANIA AND ANTARCTICA | 5327 | 73.8% | 390 | 75.7% | 5717 | 73.9% |
| NORTH-WEST EUROPE | | | | | | |
| UNITED KINGDOM | 160 | 2.2% | 9 | 1.7% | 169 | 2.2% |
| - Channel Islands | 100 | * | - | - | 107 | * |
| - England | 136 | 1.9% | 8 | - 1.6% | 144 | 1.9% |
| - Scotland | 23 | 0.3% | 8 1 | 0.2% | 24 | 0.3% |
| | 23 10 | | 1 | | 24 10 | |
| IRELAND WESTERN EUROPE | | 0.1% | - ว | - | | 0.1% |
| | 46 | 0.6% * | 3 | 0.6% | 49 | 0.6% * |
| - Belgium | 2 | | - | - | 2 | |
| - France | 8 | 0.1% | - | - | 8 | 0.1% |
| - Germany | 23 | 0.3% | - | - | 23 | 0.3% |
| - Netherlands | 11 | 0.2% | 3 | 0.6% | 14 | 0.2% |
| - Switzerland | 2 | * | - | - | 2 | * |

| | | GENDER (| of inmate | | TOTAL | |
|---|--------|----------|-----------|------|-------|------|
| | М | ale | Fe | male | | |
| Country of birth (continued) | | | | | | |
| NORTHERN EUROPE | 3 | * | 1 | 0.2% | 4 | 0.1% |
| - Denmark | 1 | * | - | - | 1 | * |
| - Finland | 1 | * | - | - | 1 | * |
| - Sweden | 1 | * | 1 | 0.2% | 2 | 0.0% |
| Sub-total NORTH-WEST EUROPE | 219 | 3.0% | 13 | 2.5% | 232 | 3.0% |
| SOUTHERN AND EASTERN EUR | OPE | | | | | |
| SOUTHERN EUROPE | 75 | 1.0% | 3 | 0.6% | 78 | 1.0% |
| - Italy | 36 | 0.5% | 1 | 0.2% | 37 | 0.5% |
| - Malta | 17 | 0.2% | - | - | 17 | 0.2% |
| - Portugal | 6 | 0.1% | - | - | 6 | 0.1% |
| - Spain | 16 | 0.2% | 2 | 0.4% | 18 | 0.2% |
| SOUTH EASTERN EUROPE | 119 | 1.6% | 1 | 0.2% | 120 | 1.6% |
| - Albania | 2 | * | - | - | 2 | * |
| - Bulgaria | 1 | * | - | - | 1 | * |
| - Croatia | 11 | 0.2% | - | - | 11 | 0.1% |
| - Cyprus | 2 | * | - | - | 2 | * |
| - Fmr Yugoslav Rep. Of Macedonia | 17 | 0.2% | - | - | 17 | 0.2% |
| - Greece | 28 | 0.4% | - | - | 28 | 0.4% |
| - Romania | 25 | 0.3% | - | - | 25 | 0.3% |
| - Yugoslavia, Federal Republic of | 33 | 0.5% | 1 | 0.2% | 34 | 0.4% |
| EASTERN EUROPE | 34 | 0.5% | 1 | 0.2% | 35 | 0.5% |
| - Belarus | 7 | 0.1% | - | - | 7 | 0.1% |
| - Czech Republic | 5 | 0.1% | - | - | 5 | 0.1% |
| - Hungary | 9 | 0.1% | - | - | 9 | 0.1% |
| - Poland | 10 | 0.1% | - | - | 10 | 0.1% |
| - Russian Federation | 2 | * | 1 | 0.2% | 3 | * |
| - Ukraine | 1 | * | - | - | 1 | * |
| Sub-total SOUTHERN AND EASTERN EUROPE | 228 | 3.2% | 5 | 1.0% | 233 | 3.0% |
| NORTH AFRICA AND THE MIDDI | E EAST | | | | | |
| NORTH AFRICA | 8 | 0.1% | - | - | 8 | 0.1% |
| - Algeria | 1 | * | - | - | 1 | * |
| - Egypt | 3 | * | - | - | 3 | * |
| - Libya | 1 | * | - | - | 1 | * |
| - Morocco | 1 | * | - | - | 1 | * |
| - Sudan | 1 | * | - | - | 1 | * |
| - Tunisia | 1 | * | | - | 1 | * |

| | | GENDER C | TOTAL | | | |
|--|-----|----------|-------|------|-----|------|
| | М | ale | Fe | male | | |
| Country of birth (continued) | | | | | | |
| MIDDLE EAST | 160 | 2.2% | 3 | 0.6% | 163 | 2.1% |
| - Iran | 6 | 0.1% | - | - | 6 | 0.1% |
| - Iraq | 13 | 0.2% | 1 | 0.2% | 14 | 0.2% |
| - Israel | 8 | 0.1% | - | - | 8 | 0.1% |
| - Jordan | 5 | 0.1% | - | - | 5 | 0.1% |
| - Kuwait | 1 | * | - | - | 1 | * |
| - Lebanon | 97 | 1.3% | - | - | 97 | 1.3% |
| - Saudi Arabia | 1 | * | - | - | 1 | * |
| - Syria | 3 | * | - | - | 3 | * |
| - Turkey | 26 | 0.4% | 2 | 0.4% | 28 | 0.4% |
| Sub-total NORTH AFRICA AND THE MIDDLE EAST | 168 | 2.3% | 3 | 0.6% | 171 | 2.2% |
| SOUTH-EAST ASIA | | | | | | |
| MAINLAND SOUTH-EAST ASIA | 320 | 4.4% | 17 | 3.3% | 337 | 4.4% |
| - Burma (Myanmar) | 4 | 0.1% | - | - | 4 | 0.1% |
| - Cambodia | 23 | 0.3% | 2 | 0.4% | 25 | 0.3% |
| - Laos | 19 | 0.3% | 2 | 0.4% | 21 | 0.3% |
| - Thailand | 21 | 0.3% | - | | 21 | 0.3% |
| - Viet Nam | 253 | 3.5% | 13 | 2.5% | 266 | 3.4% |
| MARITIME SOUTH-EAST ASIA | 97 | 1.3% | 9 | 1.7% | 106 | 1.4% |
| - Indonesia | 28 | 0.4% | - | | 28 | 0.4% |
| - Malaysia | 28 | 0.4% | 4 | 0.8% | 32 | 0.4% |
| - Philippines | 19 | 0.3% | 4 | 0.8% | 23 | 0.3% |
| - Singapore | 22 | 0.3% | 1 | 0.2% | 23 | 0.3% |
| Sub-total SOUTHEAST ASIA | 417 | 5.8% | 26 | 5.0% | 443 | 5.7% |
| NORTH-EAST ASIA | | | | | | |
| CHINESE ASIA (inc. Mongolia) | 94 | 1.3% | 2 | 0.4% | 96 | 1.2% |
| - China (excl. SAR's and Taiwan) | 60 | 0.8% | 2 | 0.4% | 62 | 0.8% |
| - Hong Kong (SAR of China) | 34 | 0.5% | - | - | 34 | 0.4% |
| JAPAN AND THE KOREAS | 20 | 0.3% | 2 | 0.4% | 22 | 0.3% |
| - Japan | 7 | 0.1% | 1 | 0.2% | 8 | 0.1% |
| - Korea, Dem. Peoples Republic of | 2 | * | - | - | 2 | * |
| - Korea, Republic of (South) | 11 | 0.2% | 1 | 0.2% | 12 | 0.2% |
| Sub-total NORTH-EAST ASIA | 114 | 1.6% | 4 | 0.8% | 118 | 1.5% |

| | | GENDER C | of inmate | | TOTAL | |
|------------------------------|----|----------|-----------|------|-------|------|
| | N | lale | Fe | male | | |
| Country of birth (continued) | | | | | | |
| SOUTHERN AND CENTRAL ASIA | | | | | | |
| SOUTHERN ASIA | 18 | 0.2% | 1 | 0.2% | 19 | 0.2% |
| - Bangladesh | 1 | * | - | - | 1 | * |
| - India | 5 | 0.1% | 1 | 0.2% | 6 | 0.1% |
| - Nepal | 4 | 0.1% | - | - | 4 | 0.1% |
| - Pakistan | 5 | 0.1% | - | - | 5 | 0.1% |
| - Sri Lanka | 3 | * | - | - | 3 | * |
| CENTRAL ASIA | 6 | 0.1% | - | - | 6 | 0.1% |
| - Afghanistan | 6 | 0.1% | - | - | 6 | 0.1% |
| Sub-total | | | | | | |
| SOUTHERN & CENTRAL ASIA | 24 | 0.3% | 1 | 0.2% | 25 | 0.3% |
| AMERICAS | | | | | | |
| NORTHERN AMERICA | 32 | 0.4% | 4 | 0.8% | 36 | 0.5% |
| - Canada | 11 | 0.1% | - | - | 11 | 0.1% |
| - United States of America | 21 | 0.3% | 4 | 0.8% | 25 | 0.3% |
| SOUTH AMERICA | 45 | 0.6% | 6 | 1.2% | 51 | 0.7% |
| - Argentina | 6 | 0.1% | 1 | 0.2% | 7 | 0.1% |
| - Bolivia | 1 | * | 1 | 0.2% | 2 | * |
| - Brazil | 2 | * | 1 | 0.2% | 3 | * |
| - Chile | 10 | 0.1% | 1 | 0.2% | 11 | 0.1% |
| - Colombia | 12 | 0.2% | 2 | 0.4% | 14 | 0.2% |
| - Peru | 6 | 0.1% | - | - | 6 | 0.1% |
| - Uruguay | 6 | 0.1% | - | - | 6 | 0.1% |
| - Venezuela | 2 | * | - | - | 2 | * |
| CENTRAL AMERICA | 16 | 0.2% | - | - | 16 | 0.2% |
| - Costa Rica | 1 | * | - | - | 1 | * |
| - El Salvador | 8 | 0.1% | - | - | 8 | 0.1% |
| - Guatemala | 1 | * | - | - | 1 | * |
| - Mexico | 4 | 0.1% | - | - | 4 | 0.1% |
| - Nicaragua | 2 | * | - | - | 2 | * |
| CARIBBEAN | 4 | 0.1% | 1 | 0.2% | 5 | 0.1% |
| - Bahamas | 1 | * | - | - | 1 | * |
| - Cuba | 2 | * | - | - | 2 | * |
| - Jamacia | 1 | * | - | - | 1 | * |
| - Puerto Rico | - | - | 1 | 0.2% | 1 | * |
| Sub-total AMERICAS | 97 | 1.3% | 11 | 2.1% | 108 | 1.4% |

| | | GENDER C | | TO | TAL | |
|---------------------------------|------|----------|-----|--------|------|--------|
| | М | ale | Fe | male | | |
| Country of birth | | | | | | |
| SUB-SAHARAN AFRICA | | | | | | |
| CENTRAL & WEST AFRICA | 6 | 0.1% | - | - | 6 | 0.1% |
| - Ghana | 1 | * | - | - | 1 | * |
| - Mauritania | 1 | * | - | - | 1 | * |
| - Nigeria | 3 | * | - | - | 3 | * |
| - Sierra Leone | 1 | * | - | - | 1 | * |
| SOUTHERN & EAST AFRICA | 18 | 0.2% | 3 | 0.6% | 21 | 0.3% |
| - Mauritius | 1 | * | - | - | 1 | * |
| - South Africa | 12 | 0.2% | 3 | 0.6% | 15 | 0.2% |
| - Tanzania | 1 | * | - | - | 1 | * |
| - Uganda | 1 | * | - | - | 1 | * |
| - Zimbabwe | 1 | * | - | - | 1 | * |
| - Southern & East Africa nec | 2 | * | - | - | 2 | * |
| Sub-total SUB-SAHARAN AFRICA | 24 | 0.3% | 3 | 0.6% | 27 | 0.3% |
| UNKNOWN | 602 | 8.3% | 59 | 11.5% | 661 | 8.5% |
| TOTAL | 7220 | 100.0% | 515 | 100.0% | 7735 | 100.0% |

* Less than 0.05%

nfd not further defined

nec not elsewhere classified

| | | GENDER (| of inmate | | TOTAL | |
|--|------|----------|-----------|-------|-------|-------|
| | М | ale | Fei | male | | |
| Statistical subdivision (SSD) | • | | | | | |
| New South Wales | | | | | | |
| Inner Sydney | 576 | 8.0% | 48 | 9.3% | 624 | 8.1% |
| Eastern Suburbs | 141 | 2.0% | 9 | 1.7% | 150 | 1.9% |
| St. George - Sutherland | 258 | 3.6% | 15 | 2.9% | 273 | 3.5% |
| Canterbury - Bankstown | 375 | 5.2% | 22 | 4.3% | 397 | 5.1% |
| Fairfield - Liverpool | 663 | 9.2% | 53 | 10.3% | 716 | 9.3% |
| Outer South Western Sydney | 288 | 4.0% | 30 | 5.8% | 318 | 4.1% |
| Inner Western Sydney | 159 | 2.2% | 7 | 1.4% | 166 | 2.1% |
| Central Western Sydney | 369 | 5.1% | 33 | 6.4% | 402 | 5.2% |
| Outer Western Sydney | 304 | 4.2% | 20 | 3.9% | 324 | 4.2% |
| Blacktown - Baulkham Hills | 460 | 6.4% | 30 | 5.8% | 490 | 6.3% |
| Lower Northern Sydney | 102 | 1.4% | 5 | 1.0% | 107 | 1.4% |
| Hornsby - Ku-ring-gai | 57 | 0.8% | 3 | 0.6% | 60 | 0.8% |
| Northern Beaches | 92 | 1.3% | 5 | 1.0% | 97 | 1.3% |
| Gosford - Wyong | 252 | 3.5% | 24 | 4.7% | 276 | 3.6% |
| Sub-total Sydney Statistical Division | 4096 | 56.7% | 304 | 59.0% | 4400 | 56.9% |
| Newcastle | 464 | 6.4% | 31 | 6.0% | 495 | 6.4% |
| Hunter S.D. balance | 52 | 0.7% | 2 | 0.4% | 54 | 0.7% |
| Wollongong | 194 | 2.7% | 16 | 3.1% | 210 | 2.7% |
| Illawarra S.D. balance | 116 | 1.6% | 8 | 1.6% | 124 | 1.6% |
| Tweed Heads | 28 | 0.4% | 1 | 0.2% | 29 | 0.4% |
| Richmond - Tweed S.D. | 116 | 1.6% | 12 | 2.3% | 128 | 1.7% |
| Clarence | 137 | 1.9% | 6 | 1.2% | 143 | 1.8% |
| Hastings | 136 | 1.9% | 7 | 1.4% | 143 | 1.8% |
| Northern Slopes | 76 | 1.1% | 5 | 1.0% | 81 | 1.0% |
| Northern Tablelands | 61 | 0.8% | 4 | 0.8% | 65 | 0.8% |
| North Central Plain | 59 | 0.8% | 1 | 0.2% | 60 | 0.8% |
| Central Macquarie | 131 | 1.8% | 2 | 0.4% | 133 | 1.7% |
| Macquarie - Barwon | 39 | 0.5% | 5 | 1.0% | 44 | 0.6% |
| Upper Darling | 29 | 0.4% | - | - | 29 | 0.4% |
| Bathurst - Orange | 93 | 1.3% | 14 | 2.7% | 107 | 1.4% |
| Central Tablelands (excl. Bath-Orange) | 35 | 0.5% | 2 | 0.4% | 37 | 0.5% |
| Lachlan | 63 | 0.9% | 6 | 1.2% | 69 | 0.9% |
| Queanbeyan | 39 | 0.5% | 2 | 0.4% | 41 | 0.5% |
| Southern Tablelands (excl. Queanbeyan) | 71 | 1.0% | 3 | 0.6% | 74 | 1.0% |
| Lower South Coast | 46 | 0.6% | 1 | 0.2% | 47 | 0.6% |
| Snowy | 10 | 0.1% | - | - | 10 | 0.1% |
| Central Murrumbidgee | 116 | 1.6% | 7 | 1.4% | 123 | 1.6% |
| Lower Murrumbidgee | 28 | 0.4% | 2 | 0.4% | 30 | 0.4% |

Table 2.7: Statistical subdivision (SSD) of last known address

| | | GENDER C | of inmate | | TOTAL | |
|------------------------------------|------|----------|-----------|--------|-------|--------|
| | М | ale | Fei | male | | |
| Statistical subdivision (SSD) | | | - | | | |
| New South Wales (continued) | _ | | _ | | _ | |
| Albury | 40 | 0.6% | - | - | 40 | 0.5% |
| Upper Murray (excl. Albury) | 8 | 0.1% | - | - | 8 | 0.1% |
| Central Murray | 11 | 0.2% | 1 | 0.2% | 12 | 0.2% |
| Murray - Darling | 13 | 0.2% | - | - | 13 | 0.2% |
| Far West | 30 | 0.4% | 3 | 0.6% | 33 | 0.4% |
| Sub-total NSW excl. Sydney SD | 2241 | 31.0% | 141 | 27.4% | 2382 | 30.8% |
| Sub-total New South Wales | 6337 | 87.8% | 445 | 86.4% | 6782 | 87.7% |
| Other states/territories | | | | | | |
| Victoria | 59 | 0.8% | 2 | 0.4% | 61 | 0.8% |
| Queensland | 73 | 1.0% | 2 | 0.4% | 75 | 1.0% |
| South Australia | 21 | 0.3% | - | - | 21 | 0.3% |
| Western Australia | 15 | 0.2% | - | - | 15 | 0.2% |
| Tasmania | 11 | 0.2% | 2 | 0.4% | 13 | 0.2% |
| Northern Territory | 2 | 0.0% | 2 | 0.4% | 4 | 0.1% |
| Australian Capital Territory | 104 | 1.4% | 11 | 2.1% | 115 | 1.5% |
| Sub-total other states/territories | 285 | 3.9% | 19 | 3.7% | 304 | 3.9% |
| No fixed abode | 237 | 3.3% | 15 | 2.9% | 252 | 3.3% |
| Overseas | 63 | 0.9% | 6 | 1.2% | 69 | 0.9% |
| Unknown | 298 | 4.1% | 30 | 5.8% | 328 | 4.2% |
| TOTAL | 7220 | 100.0% | 515 | 100.0% | 7735 | 100.0% |

Table 2.7: Statistical subdivision (SSD) of last known address (continued)

Section 3

PERIODIC DETAINEES

- inmates held in gazetted periodic detention centres

2

| | PERI Sta | | | | | | |
|--------|---|-------------------|------------------------------|-------------------------------|--|-------------------------------|---|
| 2 | TOTAL NUMBER OF | PERSONS | i | | | 1045 | |
| 2 | GENDER | | Male Female | | 967 78 | (92.5%) (7.5%) | |
| 2 | ABORIGINALITY | | Aborigii Non-Ab Unknov | I | 83 941 21 | (7.9%) (90.0%) (2.0%) | |
| 2 | AGE | | UTIKHUV | VII | | 21 | (2.0%) |
| | | N | lale | Fe | male | Tot | al |
| | 18 - 24 years 25 - 34 years 35 - 44 years | 267 358 217 | 27.6% 37.0% 22.4% | 9 22 29 | 11.5% 28.2% 37.2% | 276 380 246 | 26.4% 36.4% 23.5% |
| | 45 years + Total | 125 967 | 12.9% 100.0% | 18 78 | 23.1% 100.0% | 143 1045 | 13.7% 100.0% |
| 2 2 | Country of Birth | | 633 117 295 633 | (60.6%) (11.2%) (28.2%) | | | |
| 2 | PRIOR ADULT IMPR | ISONMENT | Non-En Unknov | glish speak vn country c | iking country ing country of birth | 41 76 295 563 482 | (3.9%) (7.3%) (28.2%) (53.9%) (46.1%) |
| 2 | Maximum Period (| of Impris | 1 - 20 w 21 - 40 | weeks) weeks | | 143 358 320 224 | (13.7%) (34.3%) (30.6%) (21.4%) |
| 2 | INMATE SECURITY | CLASSIFIC | Periodic | c detention c detention | | 804 241 | (76.9%) (23.1%) |

| | | GENDER | of inmate | | TOTAL | |
|-----------------------------------|-------|--------|-----------|--------|-------|--------|
| | | Male | F€ | emale | | |
| Age at Census date (years) | | | | | | |
| 18 | 8 | 0.8% | - | - | 8 | 0.8% |
| 19 | 26 | 2.7% | 1 | 1.3% | 27 | 2.6% |
| 20 | 48 | 5.0% | 1 | 1.3% | 49 | 4.7% |
| 21-22 | 103 | 10.7% | 4 | 5.1% | 107 | 10.2% |
| 23-24 | 82 | 8.5% | 3 | 3.8% | 85 | 8.1% |
| 25-29 | 207 | 21.4% | 13 | 16.7% | 220 | 21.1% |
| 30-34 | 151 | 15.6% | 9 | 11.5% | 160 | 15.3% |
| 35-39 | 130 | 13.4% | 14 | 17.9% | 144 | 13.8% |
| 40-44 | 87 | 9.0% | 15 | 19.2% | 102 | 9.8% |
| 45-49 | 54 | 5.6% | 12 | 15.4% | 66 | 6.3% |
| 50-54 | 31 | 3.2% | 3 | 3.8% | 34 | 3.3% |
| 55-59 | 26 | 2.7% | 1 | 1.3% | 27 | 2.6% |
| 60-64 | 11 | 1.1% | 1 | 1.3% | 12 | 1.1% |
| 65 + | 3 | 0.3% | 1 | 1.3% | 4 | 0.4% |
| Aboriginality | | | | | | |
| Aboriginal/Torres Strait Is. | 75 | 7.8% | 8 | 10.3% | 83 | 7.9% |
| Non-Aboriginal | 871 | 90.1% | 70 | 89.7% | 941 | 90.0% |
| Unknown | 21 | 2.2% | _ | - | 21 | 2.0% |
| Known prior imprisonment as an | adult | | | | | |
| Known prior imprisonment | 522 | 54.0% | 41 | 52.6% | 563 | 53.9% |
| - full-time custody (convicted) | 248 | 25.6% | 13 | 16.7% | 261 | 25.0% |
| - full-time custody (fines only) | 57 | 5.9% | 3 | 3.8% | 60 | 5.7% |
| - full-time custody (remand only) | 180 | 18.6% | 21 | 26.9% | 201 | 19.2% |
| - periodic detention | 37 | 3.8% | 4 | 5.1% | 41 | 3.9% |
| , No prior imprisonment | 445 | 46.0% | 37 | 47.4% | 482 | 46.1% |
| Marital status at reception | | | | | | |
| Never married | 523 | 54.1% | 25 | 32.1% | 548 | 52.4% |
| Married/de-facto | 327 | 33.8% | 31 | 39.7% | 358 | 34.3% |
| Separated | 46 | 4.8% | 8 | 10.3% | 54 | 5.2% |
| Divorced | 45 | 4.7% | 10 | 12.8% | 55 | 5.3% |
| Widowed | 5 | 0.5% | 3 | 3.8% | 8 | 0.8% |
| Unknown | 21 | 2.2% | 1 | 1.3% | 22 | 2.1% |
| English speaking status of count | | | | | | |
| Australian born | 583 | 60.3% | 50 | 64.1% | 633 | 60.6% |
| Other English speaking | 34 | 3.5% | 7 | 9.0% | 41 | 3.9% |
| Non-English speaking | 72 | 7.4% | 4 | 5.1% | 76 | 7.3% |
| Unknown | 278 | 28.7% | 17 | 21.8% | 295 | 28.2% |
| TOTAL | 967 | 100.0% | 78 | 100.0% | 1045 | 100.0% |

Table 3.1: Demographic characteristics

| | | GENDER C | TOTAL | | | | | |
|--------------------------------|-----------|----------|-------|--------|------|--------|--|--|
| | N | Male | | Female | | | | |
| Legal status | | | | | | | | |
| Under sentence - no appeal | 967 | 100.0% | 78 | 100.0% | 1045 | 100.0% | | |
| Type of sentence ¹ | | | | | | | | |
| Periodic(Sen/Non parole) | 308 | 31.9% | 28 | 35.9% | 336 | 32.2% | | |
| Periodic(Sen/Parole declined) | 659 | 68.1% | 50 | 64.1% | 709 | 67.8% | | |
| Level of Court of most serious | s offence | | | | | | | |
| Supreme | 18 | 1.9% | 3 | 3.8% | 21 | 2.0% | | |
| District | 377 | 39.0% | 38 | 48.7% | 415 | 39.7% | | |
| Local | 572 | 59.2% | 37 | 47.4% | 609 | 58.3% | | |
| State of Court of most serious | offence | | | | | | | |
| New South Wales | 967 | 100.0% | 78 | 100.0% | 1045 | 100.0% | | |
| TOTAL | 967 | 100.0% | 78 | 100.0% | 1045 | 100.0% | | |

Table 3.2: Legal status characteristics

1. New legislation (Periodic Detention of Prisoners Amendment Act 1998 (No. 165) commenced in 1999, introducing new sentencing options for periodic detainees. See explanatory note (g).

| | | GENDER | TOTAL | | | |
|---------------------------------|--------------|-----------------|-------------|--------|------|--------|
| | Ν | <i>l</i> ale | Fe | emale | | |
| Most serious offence | • | | • | | | |
| Manslaughter | 4 | 0.4% | - | - | 4 | 0.4% |
| Major assault | 118 | 12.2% | 6 | 7.7% | 124 | 11.9% |
| Other assault | 61 | 6.3% | 4 | 5.1% | 65 | 6.2% |
| Serious sexual assault | 17 | 1.8% | - | - | 17 | 1.6% |
| Incest/carnal knowledge | 3 | 0.3% | - | - | 3 | 0.3% |
| Indecent assault | 20 | 2.1% | - | - | 20 | 1.9% |
| Buggery/bestiality | 2 | 0.2% | - | - | 2 | 0.2% |
| Robbery with major assault | 24 | 2.5% | 4 | 5.1% | 28 | 2.7% |
| Other robbery | 23 | 2.4% | 2 | 2.6% | 25 | 2.4% |
| Fraud | 78 | 8.1% | 18 | 23.1% | 96 | 9.2% |
| Break, enter and steal | 63 | 6.5% | 5 | 6.4% | 68 | 6.5% |
| Other steal | 83 | 8.6% | 8 | 10.3% | 91 | 8.7% |
| Driving/traffic | 284 | 29.4% | 13 | 16.7% | 297 | 28.4% |
| Offences against order | 72 | 7.4% | 6 | 7.7% | 78 | 7.5% |
| Drug offences | 97 | 10.0% | 12 | 15.4% | 109 | 10.4% |
| Other offences | 18 | 1.9% | - | - | 18 | 1.7% |
| Is any offence a federal offend | ce? | | | | | |
| Yes | 51 | 5.3% | 13 | 16.7% | 64 | 6.1% |
| No | 916 | 94.7% | 65 | 83.3% | 981 | 93.9% |
| Is the most serious offence a | federal offe | nce ? | | | | |
| Yes | 49 | 5.1% | 12 | 15.4% | 61 | 5.8% |
| No | 918 | 94.9% | 66 | 84.6% | 984 | 94.2% |
| Is the detainee serving a term | for breach | of parole, lice | nse or esca | pe? | | |
| No breaches | 967 | 100.0% | 78 | 100.0% | 1045 | 100.0% |
| Periodic detention sentence | | | | | | |
| 1 to 20 weeks | 133 | 13.8% | 10 | 12.8% | 143 | 13.7% |
| 21 to 40 weeks | 338 | 35.0% | 20 | 25.6% | 358 | 34.3% |
| 41 to 60 weeks | 160 | 16.5% | 11 | 14.1% | 171 | 16.4% |
| 61 to 80 weeks | 109 | 11.3% | 14 | 17.9% | 123 | 11.8% |
| 81 to 100 weeks | 24 | 2.5% | 2 | 2.6% | 26 | 2.5% |
| 101 to 120 weeks | 98 | 10.1% | 15 | 19.2% | 113 | 10.8% |
| 121 weeks + | 105 | 10.9% | 6 | 7.7% | 111 | 10.6% |
| TOTAL | 967 | 100.0% | 78 | 100.0% | 1045 | 100.0% |

Table 3.3: Characteristics of offences and sentences

| | | GENDER | OF INMATE | Ξ | T | DTAL |
|-----------------------------------|-----|--------|-----------|--------|------|--------|
| | I | Vale | Fe | emale | | |
| Periodic detainee centres | | | | | | |
| PDC Administration | 43 | 3.9% | 3 | 2.8% | 46 | 3.8% |
| Bathurst PDC | 47 | 4.3% | 6 | 5.6% | 53 | 4.4% |
| Broken Hill PDC | 5 | 0.5% | - | - | 5 | 0.4% |
| Grafton PDC | 38 | 3.5% | - | - | 38 | 3.2% |
| Mannus PDC | 37 | 3.4% | 4 | 3.7% | 41 | 3.4% |
| Metropolitan Mid-Week PDC | 90 | 8.2% | - | - | 90 | 7.5% |
| Metropolitan Weekend PDC | 282 | 25.8% | - | - | 282 | 23.5% |
| Metropolitan PDC - Stage 2 | 116 | 10.6% | - | - | 116 | 9.7% |
| Norma Parker Mid-Week PDC | - | - | 21 | 19.6% | 21 | 1.7% |
| Norma Parker Weekend PDC | - | - | 30 | 28.0% | 30 | 2.5% |
| Parklea PDC | 111 | 10.1% | - | - | 111 | 9.2% |
| Tamworth PDC | 24 | 2.2% | - | - | 24 | 2.0% |
| Tomago PDC | 105 | 9.6% | 5 | 4.7% | 110 | 9.2% |
| Wollongong PDC | 69 | 6.3% | 9 | 8.4% | 78 | 6.5% |
| Security classification of inmate | | | | | | |
| Periodic detention - Stage 1 | 751 | 4.8% | 53 | 49.5% | 804 | 66.9% |
| Periodic detention - Stage 2 | 216 | 2.3% | 25 | 23.4% | 241 | 20.1% |
| Correctional centre security | | | | | | |
| Periodic Detention | 967 | 100.0% | 78 | 100.0% | 1045 | 100.0% |
| TOTAL | 967 | 100.0% | 78 | 100.0% | 1045 | 100.0% |

Table 3.4: Location and classification of detainees

| | | GENDER C | of inmate | | TOTAL | | |
|-------------------------------------|-----|----------|-----------|-------|-------|-------|--|
| | 1 | Male | Fe | male | | | |
| Country of birth | | | | | | | |
| OCEANIA AND ANTARCTICA | | | | | | | |
| AUSTRALIA (incl. ext. territories) | 583 | 60.3% | 50 | 64.1% | 633 | 60.6% | |
| - New South Wales | 394 | 40.7% | 33 | 42.3% | 427 | 40.9% | |
| - Victoria | 7 | 0.7% | 3 | 3.8% | 10 | 1.0% | |
| - Queensland | 12 | 1.2% | - | - | 12 | 1.1% | |
| - South Australia | 4 | 0.4% | - | - | 4 | 0.4% | |
| - Western Australia | 1 | 0.1% | - | - | 1 | 0.1% | |
| - Australian Capital Territory | 4 | 0.4% | 1 | 1.3% | 5 | 0.5% | |
| - Australia (not further defined) | 161 | 16.6% | 13 | 16.7% | 174 | 16.7% | |
| NEW ZEALAND | 18 | 1.9% | 3 | 3.8% | 21 | 2.0% | |
| MELANESIA | 1 | 0.1% | - | - | 1 | 0.1% | |
| - Papua New Guinea | 1 | 0.1% | - | - | 1 | 0.1% | |
| POLYNESIA (excl. Hawaii) | 13 | 1.3% | 2 | 2.6% | 15 | 1.4% | |
| - Cook Islands | 1 | 0.1% | - | - | 1 | 0.1% | |
| - Fiji | 4 | 0.4% | - | - | 4 | 0.4% | |
| - Samoa | 1 | 0.1% | - | - | 1 | 0.1% | |
| - Samoa, American | 1 | 0.1% | 1 | 1.3% | 2 | 0.2% | |
| - Tonga | 6 | 0.6% | 1 | 1.3% | 7 | 0.7% | |
| Sub-total OCEANIA AND ANTARCTICA | 615 | 63.6% | 55 | 70.5% | 670 | 64.1% | |
| NORTH-WEST EUROPE | | | | | | | |
| UNITED KINGDOM | 12 | 1.2% | 3 | 3.8% | 15 | 1.4% | |
| - England | 11 | 1.1% | 1 | 1.3% | 12 | 1.1% | |
| - Northern Ireland | - | - | 1 | 1.3% | 1 | 0.1% | |
| - Scotland | 1 | 0.1% | 1 | 1.3% | 2 | 0.2% | |
| IRELAND | 1 | 0.1% | - | - | 1 | 0.1% | |
| WESTERN EUROPE | 5 | 0.5% | - | - | 5 | 0.5% | |
| - France | 1 | 0.1% | - | - | 1 | 0.1% | |
| - Germany | 3 | 0.3% | - | - | 3 | 0.3% | |
| - Netherlands | 1 | 0.1% | - | - | 1 | 0.1% | |
| Sub-total NORTH-WEST EUROPE | 18 | 1.9% | 3 | 3.8% | 21 | 2.0% | |
| SOUTHERN AND EASTERN EUROP | E | | | | | | |
| SOUTHERN EUROPE | 6 | 0.6% | - | - | 6 | 0.6% | |
| - Italy | 5 | 0.5% | - | - | 5 | 0.5% | |
| - Portugal | 1 | 0.1% | - | - | 1 | 0.1% | |

Table 3.5: Country of birth

| | | GENDER C | of inmate | | TC | TAL |
|--|----------------|----------|-----------|-------|----|------|
| | N | lale | Fe | emale | | |
| Country of birth (continued) | | | | | | |
| SOUTHERN AND EASTERN EURO | PE (continued) | | | | | |
| SOUTH EASTERN EUROPE | 7 | 0.7% | - | - | 7 | 0.6% |
| - Fmr Yugoslav Rep. of Macedonia | 3 | 0.3% | - | - | 3 | 0.3% |
| - Greece | 1 | 0.1% | - | - | 1 | 0.1% |
| - Yugoslavia, Federal Republic of | 3 | 0.3% | - | - | 3 | 0.3% |
| EASTERN EUROPE | 2 | 0.2% | 1 | 1.3% | 3 | 0.3% |
| - Belarus | 1 | 0.1% | 1 | 1.3% | 2 | 0.2% |
| - Poland | 1 | 0.1% | - | - | 1 | 0.1% |
| Sub-total SOUTHERN AND EASTERN EUROPE | 15 | 1.6% | 1 | 1.3% | 16 | 1.3% |
| NORTH AFRICA AND THE MIDDLE | EAST | | - | | - | |
| NORTH AFRICA | - | - | - | - | - | - |
| MIDDLE EAST | 12 | 1.2% | 1 | 1.3% | 13 | 1.1% |
| - Iran | 1 | 0.1% | 1 | 1.3% | 2 | 0.2% |
| - Iraq | 1 | 0.1% | - | - | 1 | 0.1% |
| - Kuwait | 1 | 0.1% | - | - | 1 | 0.1% |
| - Lebanon | 6 | 0.6% | - | - | 6 | 0.5% |
| - Saudi Arabia | 1 | 0.1% | - | - | 1 | 0.1% |
| - Turkey | 2 | 0.2% | - | | 2 | 0.2% |
| Sub-total NORTH AFRICA AND THE MIDDLE EAST | 12 | 1.2% | 1 | 1.3% | 13 | 1.1% |
| SOUTH-EAST ASIA | | | - | | | |
| MAINLAND SOUTH-EAST ASIA | 9 | 0.9% | - | - | 9 | 0.7% |
| - Viet Nam | 9 | 0.9% | - | | 9 | 0.7% |
| MARITIME SOUTH-EAST ASIA | 4 | 0.4% | - | - | 4 | 0.3% |
| - Indonesia | 2 | 0.2% | - | - | 2 | 0.2% |
| - Phillippines | 2 | 0.2% | - | - | 2 | 0.2% |
| Sub-total SOUTH-EAST ASIA | 13 | 1.3% | - | - | 13 | 1.1% |
| NORTH-EAST ASIA | | | | | | |
| CHINA ASIA (incl. Mongolia) | 1 | 0.1% | - | - | 1 | 0.1% |
| - Honh Kong (SAR of China) | 1 | 0.1% | - | - | 1 | 0.1% |

| | | GENDER C | of inmate | | TC | TAL |
|---|-----|----------|-----------|--------|------|--------|
| | N | lale | F€ | emale | | |
| Country of birth (continued) | | | | | | |
| JAPAN AND THE KOREAS | 2 | 0.2% | - | - | 2 | 0.2% |
| - Japan | 1 | 0.1% | - | - | 1 | 0.1% |
| - Korea, Republic of South | 1 | 0.1% | - | - | 1 | 0.1% |
| Sub-total NORTH-EAST ASIA | 3 | 0.3% | - | - | 3 | 0.3% |
| SOUTHERN AND CENTRAL ASIA | | | | | | |
| SOUTHERN ASIA | - | - | - | - | - | - |
| CENTRAL ASIA | 1 | 0.1% | - | - | 1 | 0.1% |
| - Afghanistan | 1 | 0.1% | - | - | 1 | 0.1% |
| Sub-total SOUTHERN AND CENTRAL ASIA | 1 | 0.1% | - | - | 1 | 0.1% |
| AMERICAS | | | | | | |
| NORTHERN AMERICA | 1 | 0.1% | - | - | 1 | 0.1% |
| - United States of America | 1 | 0.1% | - | - | 1 | 0.1% |
| SOUTH AMERICA | 5 | 0.5% | - | - | 5 | 0.5% |
| - Argentina | 1 | 0.1% | - | - | 1 | 0.1% |
| - Brazil | 1 | 0.1% | - | - | 1 | 0.1% |
| - Ecuador | 1 | 0.1% | - | - | 1 | 0.1% |
| - Uruguay | 2 | 0.2% | - | - | 2 | 0.2% |
| CENTRAL AMERICA | 2 | 0.2% | - | - | 2 | 0.2% |
| - El Salvador | 1 | 0.1% | - | - | 1 | 0.1% |
| - Nicaragua | 1 | 0.1% | - | - | 1 | 0.1% |
| Sub-total AMERICAS | 8 | 0.8% | - | - | 8 | 0.8% |
| SUB-SAHARAN AFRICA | | | | | | |
| SOUTHERN AND WEST AFRICA | - | - | - | - | - | - |
| SOUTHERN AND EAST AFRICA | 4 | 0.4% | 1 | 1.3% | 5 | 0.5% |
| - Sierra Leone | 1 | 0.1% | - | - | 1 | 0.1% |
| - South Africa | 2 | 0.2% | 1 | 1.3% | 3 | 0.3% |
| - Zambia | 1 | 0.1% | - | - | 1 | 0.1% |
| Sub-total SUB-SAHARAN AFRICA | 4 | 0.4% | 1 | 1.3% | 5 | 0.5% |
| UNKNOWN | 278 | 28.7% | 17 | 15.9% | 295 | 28.2% |
| TOTAL | 967 | 100.0% | 78 | 100.0% | 1045 | 100.0% |

| | | GENDER C | of inmate | | TO | TAL |
|--|-----|----------|-----------|-------|-----|-------|
| | Μ | ale | Fe | male | | |
| Statistical subdivision (SSD) | | | | | | |
| New South Wales | | | | | | |
| Inner Sydney | 36 | 3.7% | 3 | 3.8% | 39 | 3.7% |
| Eastern Suburbs | 16 | 1.7% | 1 | 1.3% | 17 | 1.6% |
| St. George - Sutherland | 37 | 3.8% | 4 | 5.1% | 41 | 3.9% |
| Canterbury - Bankstown | 51 | 5.3% | 6 | 7.7% | 57 | 5.5% |
| Fairfield - Liverpool | 81 | 8.4% | 8 | 10.3% | 89 | 8.5% |
| Outer South Western Sydney | 78 | 8.1% | 6 | 7.7% | 84 | 8.0% |
| Inner Western Sydney | 13 | 1.3% | 1 | 1.3% | 14 | 1.3% |
| Central Western Sydney | 64 | 6.6% | 2 | 2.6% | 66 | 6.3% |
| Outer Western Sydney | 75 | 7.8% | 4 | 5.1% | 79 | 7.6% |
| Blacktown - Baulkham Hills | 114 | 11.8% | 9 | 11.5% | 123 | 11.8% |
| Lower Northern Sydney | 19 | 2.0% | 4 | 5.1% | 23 | 2.2% |
| Hornsby - Ku-ring-gai | 15 | 1.6% | 1 | 1.3% | 16 | 1.5% |
| Northern Beaches | 17 | 1.8% | 1 | 1.3% | 18 | 1.7% |
| Gosford - Wyong | 44 | 4.6% | 3 | 3.8% | 47 | 4.5% |
| Sub-total Sydney Statistical Division | 660 | 68.3% | 53 | 67.9% | 713 | 68.2% |
| Newcastle | 60 | 6.2% | 3 | 3.8% | 63 | 6.0% |
| Hunter S.D. balance | 9 | 0.9% | 1 | 1.3% | 10 | 1.0% |
| Wollongong | 23 | 2.4% | 3 | 3.8% | 26 | 2.5% |
| Illawarra S. D. balance | 31 | 3.2% | 4 | 5.1% | 35 | 3.3% |
| Tweed Heads | 1 | 0.1% | - | - | 1 | 0.1% |
| Richmond - Tweed S.D. | 7 | 0.7% | - | - | 7 | 0.7% |
| Clarence | 25 | 2.6% | - | - | 25 | 2.4% |
| Hastings | 3 | 0.3% | - | - | 3 | 0.3% |
| Northern Slopes | 19 | 2.0% | 1 | 1.3% | 20 | 1.9% |
| Northern Tablelands | 9 | 0.9% | - | - | 9 | 0.9% |
| North Central Plain | 1 | 0.1% | - | - | 1 | 0.1% |
| Central Macquarie | 6 | 0.6% | - | - | 6 | 0.6% |
| Bathurst - Orange | 21 | 2.2% | 3 | 3.8% | 24 | 2.3% |
| Central Tablelands (excl. Bath-Orange) | 6 | 0.6% | 1 | 1.3% | 7 | 0.7% |
| Lachlan | 10 | 1.0% | 1 | 1.3% | 11 | 1.1% |
| Queanbeyan | 2 | 0.2% | - | - | 2 | 0.2% |
| Southern Tablelands (excl. | 11 | 1.1% | 1 | 1.3% | 12 | 1.1% |
| Lower South Coast | 12 | 1.2% | - | - | 12 | 1.1% |
| Central Murrumbidgee | 17 | 1.8% | 2 | 2.6% | 19 | 1.8% |
| Lower Murrumbidgee | 12 | 1.2% | - | - | 12 | 1.1% |

Table 3.6: Statistical subdivision (SSD) of last known address

| | | GENDER C | of inmate | | TO | TAL |
|------------------------------------|-----|----------|-----------|--------|------|--------|
| | N | lale | Fe | male | | |
| Statistical subdivision (SSD) | | | | | | |
| New South Wales (continued) | | | | | _ | |
| Albury | 2 | 0.2% | 1 | 1.3% | 3 | 0.3% |
| Upper Murray (excl. Albury) | 3 | 0.3% | 1 | 1.3% | 4 | 0.4% |
| Far West | 5 | 0.5% | - | - | 5 | 0.5% |
| Sub-total NSW excl. Sydney SD | 295 | 30.5% | 22 | 28.2% | 317 | 30.3% |
| Sub-total New South Wales | 955 | 98.8% | 75 | 96.2% | 1030 | 98.6% |
| Other states/territories | _ | | _ | | _ | |
| Queensland | 1 | 0.1% | - | - | 1 | 0.1% |
| South Australia | 1 | 0.1% | - | - | 1 | 0.1% |
| Australian Capital Territory | 1 | 0.1% | 2 | 2.6% | 3 | 0.3% |
| Sub-total other states/territories | 3 | 0.3% | 2 | 2.6% | 5 | 0.5% |
| Unknown | 9 | 0.9% | 1 | 1.3% | 10 | 1.0% |
| TOTAL | 967 | 100.0% | 78 | 100.0% | 1045 | 100.0% |

Table 3.6: Statistical subdivision (SSD) of last known address (continued)

Section 4

PARRAMATTA TRANSITIONAL CENTRE



PARRAMATTA TRANSITIONAL CENTRE Statistical Summary

Parramatta Transitional Centre houses inmates serving full-time custodial sentences who have been temporarily released from a correctional centre under s26 of the Crimes (Administration of Sentences) Act, 1999. The centre is designed to house female inmates involved in community based pre-release programs, however, it is not a gazetted correctional centre. Therefore these inmates are not included in totals for inmates held in correctional centres.

| 2 | TOTAL NU | MBER OF PERSONS | 5 | | | 20 | |
|--------|-----------------|-------------------|---|---|---------------------------------------|----------------------------------|---|
| 2 | GENDER | | Fen | nale | | 20 | (100%) |
| 2 2 | ABORIGIN AGE | IALITY | | original/TSI n-Aboriginal/T | SI | nil 20 | (0.0%) (100%) |
| | | Age | Fe | emale | | | |
| | | 18 - 24 years | 5 | 25.0% | | | |
| | | 25 - 34 years | 3 | 15.0% | | | |
| | | 35 - 44 years | 5 | 25.0% | | | |
| | | 45 years + | 7 | 35.0% | | | |
| | | Total | 20 | 100.0% | | | |
| 2 | ENGLISH | OF BIRTH | Ove Unk OF COUN Aus Oth Nor Unk | tralian born er English sp n-English spe known | TH eaking country aking country | 3 10 7 3 4 6 7 | (15.0%) (50.0%) (35.0%) (15.0%) (20.0%) (30.0%) (35.0%) |
| 2 | PRIOR AD | ULT IMPRISONMEN | Γ (includir Yes Νο | | | 5 15 | (25.0%) (75.0%) |
| 2 | MAXIMUM | PERIOD OF IMPRIS | ONMENT | | | | |
| | | | 2 to | s than 2 year 5 years 20 years | S | 1 11 8 | (5.0%) (55.0%) (40.0%) |
| 2 | inmate si | ECURITY CLASSIFIC | | imum securit | у | 20 | (100%) |
| | | | | | | | |

Section 5

POLICE/COURT COMPLEXES

POLICE/COURT COMPLEXES Statistical Summary

The NSW Department of Corrective Services began manning court/police complexes in 1992. The very small number of inmates held overnight in these centres of detention have not consistently been included in previous data collections as the scope of the Census was specifically for inmates held in gazetted correctional centres. In recent years the Department's responsibilities for inmates held in these centres has increased. The centres included here operate on a 24 hours basis. The larger number of court/police complexes manned by Departmental staff during weekdays only (i.e. operate 8 hours per day, Monday to Friday) are not included here. The numbers shown are for inmates held at midnight of the 30th June 2001 and do not represent the number of inmates passing through the centres throughout the day or inmates in temporary police custody held elsewhere. The inmates are included here to represent the total number of persons held in the Department's custody, however, they have been excluded from the totals for inmates held in gazetted correctional centres.

| 2 | TOTAL NUMBER OF | PERSONS | ì | | | 46 | |
|---|--|------------------------------|---|--|--|---|---|
| 2 | GENDER | | Male Female | | | 39 7 | (84.8%) (15.2%) |
| 2 | ABORIGINALITY | | Aborigir Non-Ab Unknov | original/TS | 1 | 12 28 6 | (26.1%) (60.9%) (13.0%) |
| 2 | AGE | Ν | lale | Fe | emale | Το | tal |
| | Under 18 years 18 - 24 years 25 - 34 years 35 - 44 years 45 years + Total | 1 4 26 5 3 39 | 2.6% 10.3% 66.7% 12.8% 7.7% 100.0% | - 3 3 1 7 | - 42.9% 42.9% 14.3% 0.0% 100.0% | 1 7 29 6 3 46 | 2.2% 15.2% 63.0% 13.0% 6.5% 100.0% |
| 2 | PRIOR ADULT IMPR | ISONMENT | (including r e Yes No | emand) | | 28 18 | (60.9%) (39.1%) |
| 2 | MAXIMUM PERIOD (| of Impriso | Unsente | enced an 2 years | | 45 1 | (97.8 %) (2.2%) |
| 2 | INMATE SECURITY | CLASSIFIC | Minimu | m security sified Rema | and | 1 45 | (2.2%) (97.8%) |
| 2 | PLACE OF DETENT | ON | Broken Campbo Dubbo Lismore Moree (Newcas Parram Penrith Port Ma Queant | Hill Court (elltown Cou Police Ceni e Court Cor Court Comp stle Court C atta Court (Court Com | urt Complex tre nplex plex Complex Complex nplex plice Centre e Centre | 2 1 2 2 2 3 10 3 4 - 15 | (4.3%) (2.2%) (4.3%) (4.3%) (4.3%) (4.3%) (6.5%) (21.7%) (6.5%) (8.7%) (-) (32.6%) |

Section 6

MOST SERIOUS OFFENCE:

AGGREGATE SENTENCE (SENTENCED INMATES) AND TIME IN CUSTODY (UNSENTENCED INMATES)

| Most serious offence ¹ | | | | | | | Aggregate | sentence | 9 | | | | | | TOTAL |
|---------------------------------------|--------------|-------------------|-------------------|-------------------|--------------------|------------------|------------------|------------------|------------------|--------------------|--------------------|--------------|------|---------------------|-------|
| | < 1 month | 1 - < 3 months | 3 - < 6 months | 6 - < 9 months | 9 - < 12 months | 1 - < 2 years | 2 - < 5 years | 5 - < 7 years | 7- < 10 years | 10 - < 15 years | 15 - < 20 years | 20+ years | Life | Forensic Patient | |
| Murder | - | - | - | - | - | - | - | - | 1 | 36 | 99 | 142 | 68 | 22 | 368 |
| Attempt murder | - | - | - | - | - | - | 1 | 1 | 4 | 15 | 5 | 1 | 2 | 4 | 33 |
| Conspiracy to murder | - | - | - | - | - | - | 2 | 1 | 5 | 1 | 2 | - | - | - | 11 |
| Manslaughter | - | - | - | - | - | - | 11 | 20 | 29 | 27 | 6 | 4 | 1 | 1 | 99 |
| Major assault | 1 | 5 | 28 | 33 | 72 | 89 | 103 | 41 | 33 | 25 | 6 | 3 | 1 | 14 | 454 |
| Other assault | 3 | 4 | 26 | 52 | 49 | 18 | 18 | 8 | 13 | 3 | 1 | 3 | - | 1 | 199 |
| Rape | - | - | - | - | - | - | 2 | - | 1 | - | - | - | - | - | 3 |
| Serious sexual assault | - | - | - | - | - | 2 | 94 | 89 | 109 | 55 | 12 | 7 | - | 3 | 371 |
| Incest/carnal knowledge | - | - | - | - | - | 1 | 26 | 32 | 21 | 17 | 3 | - | - | - | 100 |
| Indecent assault | - | - | 2 | 4 | 3 | 10 | 25 | 12 | 6 | 1 | - | - | - | - | 63 |
| Buggery/bestiality | - | - | - | - | - | - | 6 | 6 | 12 | 5 | - | - | - | - | 29 |
| Robbery major assault | - | - | 2 | - | 1 | 13 | 235 | 166 | 128 | 69 | 20 | 4 | - | 10 | 648 |
| Other robbery | - | - | 4 | 5 | 3 | 15 | 153 | 69 | 42 | 10 | 3 | - | - | 4 | 308 |
| Fraud | 1 | - | 13 | 22 | 15 | 17 | 56 | 23 | 6 | 2 | - | - | - | - | 155 |
| Break, enter and steal | 2 | 3 | 28 | 70 | 103 | 201 | 211 | 57 | 27 | 9 | 1 | 1 | - | 1 | 714 |
| Other steal | 3 | 16 | 72 | 103 | 112 | 80 | 53 | 12 | 5 | - | - | - | - | 5 | 461 |
| Driving/traffic | 5 | 13 | 48 | 69 | 82 | 93 | 62 | 20 | 8 | 2 | - | - | - | - | 402 |
| Offences against order | 16 | 12 | 36 | 53 | 44 | 55 | 14 | - | 1 | 1 | - | - | - | 1 | 233 |
| Breach of parole/licence ² | - | 13 | 48 | 36 | 42 | 122 | 69 | 2 | 2 | - | - | 1 | 2 | 1 | 338 |
| Drug offences | - | 1 | 7 | 13 | 25 | 82 | 180 | 108 | 151 | 90 | 22 | 22 | 14 | - | 715 |
| Other offences | 1 | - | 4 | 4 | 10 | 14 | 17 | 6 | 2 | - | - | - | - | 5 | 63 |
| TOTAL | 32 | 67 | 318 | 464 | 561 | 812 | 1338 | 673 | 606 | 368 | 180 | 188 | 88 | 72 | 5767 |

Table 6.1.1 Most serious offence by aggregate sentence imposed -Sentenced male inmates in full-time custody

New definition of current episode for "Breach of parole/licence" inmates introduced in 1998. Episodes prior to the most recent reception are now excluded from the current episode.
 New category in 1998. Previously included in "Offences against order".

| Most serious offence ¹ | | | | | | | Aggregate | e sentenc | е | | | | | | TOTAL |
|---------------------------------------|--------------|-------------------|-------------------|-------------------|--------------------|------------------|------------------|------------------|-------------------|--------------------|--------------------|--------------|------|---------------------|-------|
| | < 1 month | 1 - < 3 months | 3 - < 6 months | 6 - < 9 months | 9 - < 12 months | 1 - < 2 years | 2 - < 5 years | 5 - < 7 years | 7 - < 10 years | 10 - < 15 years | 15 - < 20 years | 20+ years | Life | Forensic Patient | |
| Murder | - | - | - | - | - | - | - | - | 1 | 3 | 7 | 2 | - | - | 13 |
| Attempt murder | - | - | - | - | - | - | - | - | - | - | - | - | - | - | - |
| Conspiracy to murder | - | - | - | - | - | - | - | 1 | - | 1 | - | - | - | - | 2 |
| Manslaughter | - | - | - | - | - | - | - | 6 | 5 | 4 | - | - | - | - | 15 |
| Major assault | - | - | 1 | - | 3 | 4 | 2 | 1 | - | 1 | - | - | - | 1 | 13 |
| Other assault | 2 | 1 | 4 | - | 2 | 2 | 1 | 1 | - | - | - | - | - | - | 13 |
| Rape | - | - | - | - | - | - | - | - | - | - | - | - | - | - | - |
| Serious sexual assault | - | - | - | - | - | - | 2 | - | 1 | - | - | - | - | - | 3 |
| Incest/carnal knowledge | - | - | - | - | - | - | - | - | - | - | - | - | - | - | - |
| Indecent assault | - | - | - | - | - | - | - | - | | - | - | - | - | - | - |
| Buggery/bestiality | - | - | - | - | - | - | - | - | - | - | - | - | - | - | - |
| Robbery major assault | - | - | - | 1 | - | 1 | 28 | 4 | 1 | - | - | - | - | - | 35 |
| Other robbery | - | - | - | - | 1 | 1 | 10 | 1 | 1 | - | - | - | - | 1 | 15 |
| Fraud | - | - | 3 | 4 | 4 | 5 | 10 | 1 | - | - | - | - | - | - | 27 |
| Break, enter and steal | - | 1 | 2 | 7 | 10 | 8 | 10 | 1 | - | - | - | - | - | 1 | 40 |
| Other steal | 4 | 4 | 8 | 16 | 10 | 11 | 5 | - | - | - | - | - | - | - | 58 |
| Driving/traffic | 1 | - | 1 | 3 | 4 | 6 | 4 | 1 | 1 | - | - | - | - | - | 21 |
| Offences against order | 1 | - | 3 | 3 | 2 | 5 | 1 | - | - | - | - | - | - | - | 15 |
| Breach of parole/licence ² | - | 2 | 8 | 6 | 4 | 15 | 6 | - | 1 | - | - | - | - | - | 42 |
| Drug offences | - | - | 2 | - | 4 | 12 | 11 | 11 | 5 | 4 | - | 2 | 1 | 1 | 53 |
| Other offences | - | - | - | 2 | - | - | 5 | - | 1 | - | - | - | - | - | 8 |
| TOTAL | 8 | 8 | 32 | 42 | 44 | 70 | 95 | 28 | 17 | 13 | 7 | 4 | 1 | 4 | 373 |

Table 6.1.2Most serious offence by aggregate sentence imposed -
Sentenced female inmates in full-time custody

1. New definition of current episode for "Breach of parole/licence" inmates introduced in 1998. Episodes prior to the most recent reception are now excluded from the current episode.

2. New category in 1998. Previously included in "Offences against order".

Most serious offence by aggregate sentence imposed -All sentenced inmates in full-time custody Table 6.1.3

| Most serious offence ¹ | | | | | | | Aggregate | e sentenc | е | | | | | | TOTAL |
|---------------------------------------|--------------|-------------------|-------------------|-------------------|--------------------|------------------|------------------|------------------|-------------------|--------------------|--------------------|--------------|------|---------------------|-------|
| | < 1 month | 1 - < 3 months | 3 - < 6 months | 6 - < 9 months | 9 - < 12 months | 1 - < 2 years | 2 - < 5 years | 5 - < 7 years | 7 - < 10 years | 10 - < 15 years | 15 - < 20 years | 20+ years | Life | Forensic Patient | |
| Murder | - | - | - | - | - | - | - | - | 2 | 39 | 106 | 144 | 68 | 22 | 381 |
| Attempt murder | - | - | - | - | - | - | 1 | 1 | 4 | 15 | 5 | 1 | 2 | 4 | 33 |
| Conspiracy to murder | - | - | - | - | - | - | 2 | 2 | 5 | 2 | 2 | - | - | - | 13 |
| Manslaughter | - | - | - | - | - | - | 11 | 26 | 34 | 31 | 6 | 4 | 1 | 1 | 114 |
| Major assault | 1 | 5 | 29 | 33 | 75 | 93 | 105 | 42 | 33 | 26 | 6 | 3 | 1 | 15 | 467 |
| Other assault | 5 | 5 | 30 | 52 | 51 | 20 | 19 | 9 | 13 | 3 | 1 | 3 | - | 1 | 212 |
| Rape | - | - | - | - | - | - | 2 | - | 1 | - | - | - | - | - | 3 |
| Serious sexual assault | - | - | - | - | - | 2 | 96 | 89 | 110 | 55 | 12 | 7 | - | 3 | 374 |
| Incest/carnal knowledge | - | - | - | - | - | 1 | 26 | 32 | 21 | 17 | 3 | - | - | - | 100 |
| Indecent assault | - | - | 2 | 4 | 3 | 10 | 25 | 12 | 6 | 1 | - | - | - | - | 63 |
| Buggery/bestiality | - | - | - | - | - | - | 6 | 6 | 12 | 5 | - | - | - | - | 29 |
| Robbery major assault | - | - | 2 | 1 | 1 | 14 | 263 | 170 | 129 | 69 | 20 | 4 | - | 10 | 683 |
| Other robbery | - | - | 4 | 5 | 4 | 16 | 163 | 70 | 43 | 10 | 3 | - | - | 5 | 323 |
| Fraud | 1 | - | 16 | 26 | 19 | 22 | 66 | 24 | 6 | 2 | - | - | - | - | 182 |
| Break, enter and steal | 2 | 4 | 30 | 77 | 113 | 209 | 221 | 58 | 27 | 9 | 1 | 1 | - | 2 | 754 |
| Other steal | 7 | 20 | 80 | 119 | 122 | 91 | 58 | 12 | 5 | - | - | - | - | 5 | 519 |
| Driving/traffic | 6 | 13 | 49 | 72 | 86 | 99 | 66 | 21 | 9 | 2 | - | - | - | - | 423 |
| Offences against order | 17 | 12 | 39 | 56 | 46 | 60 | 15 | - | 1 | 1 | - | - | - | 1 | 248 |
| Breach of parole/licence ² | - | 15 | 56 | 42 | 46 | 137 | 75 | 2 | 3 | - | - | 1 | 2 | 1 | 380 |
| Drug offences | - | 1 | 9 | 13 | 29 | 94 | 191 | 119 | 156 | 94 | 22 | 24 | 15 | 1 | 768 |
| Other offences | 1 | - | 4 | 6 | 10 | 14 | 22 | 6 | 3 | - | - | - | - | 5 | 71 |
| TOTAL | 40 | 75 | 350 | 506 | 605 | 882 | 1433 | 701 | 623 | 381 | 187 | 192 | 89 | 76 | 6140 |

New definition of current episode for "Breach of parole/licence" inmates introduced in 1998. Episodes prior to the most recent reception are now excluded from the current episode.
 New category in 1998. Previously included in "Offences against order".

Most serious offence by aggregate sentence imposed -Sentenced male inmates in full-time custody (percentage) Table 6.2.1

| Most serious offence ¹ | | | | | | | Aggregate | e sentenc | е | | | | | | TOTAL |
|---------------------------------------|--------------|-------------------|-------------------|-------------------|--------------------|------------------|------------------|------------------|-------------------|--------------------|--------------------|--------------|------|---------------------|-------|
| | < 1 month | 1 - < 3 months | 3 - < 6 months | 6 - < 9 months | 9 - < 12 months | 1 - < 2 years | 2 - < 5 years | 5 - < 7 years | 7 - < 10 years | 10 - < 15 years | 15 - < 20 years | 20+ years | Life | Forensic Patient | |
| Murder | - | - | - | - | - | - | - | - | 0.2 | 9.8 | 55.0 | 75.5 | 77.3 | 30.6 | 6.4 |
| Attempt murder | - | - | - | - | - | - | 0.1 | 0.1 | 0.7 | 4.1 | 2.8 | 0.5 | 2.3 | 5.6 | 0.6 |
| Conspiracy to murder | - | - | - | - | - | - | 0.1 | 0.1 | 0.8 | 0.3 | 1.1 | - | - | - | 0.2 |
| Manslaughter | - | - | - | - | - | - | 0.8 | 3.0 | 4.8 | 7.3 | 3.3 | 2.1 | 1.1 | 1.4 | 1.7 |
| Major assault | 3.1 | 7.5 | 8.8 | 7.1 | 12.8 | 11.0 | 7.7 | 6.1 | 5.4 | 6.8 | 3.3 | 1.6 | 1.1 | 19.4 | 7.9 |
| Other assault | 9.3 | 6.0 | 8.2 | 11.2 | 8.7 | 2.2 | 1.3 | 1.2 | 2.1 | 0.8 | 0.6 | 1.6 | - | 1.4 | 3.5 |
| Rape | - | - | - | - | - | - | 0.1 | - | 0.2 | - | - | - | - | - | 0.1 |
| Serious sexual assault | - | - | - | - | - | 0.2 | 7.0 | 13.2 | 18.0 | 14.9 | 6.7 | 3.7 | - | 4.2 | 6.4 |
| Incest/carnal knowledge | - | - | - | - | - | 0.1 | 1.9 | 4.8 | 3.5 | 4.6 | 1.7 | - | - | - | 1.7 |
| Indecent assault | - | - | 0.6 | 0.9 | 0.5 | 1.2 | 1.9 | 1.8 | 1.0 | 0.3 | - | - | - | - | 1.1 |
| Buggery/bestiality | - | - | - | - | - | - | 0.4 | 0.9 | 2.0 | 1.4 | - | - | - | - | 0.5 |
| Robbery major assault | - | - | 0.6 | - | 0.2 | 1.6 | 17.6 | 24.7 | 21.1 | 18.8 | 11.1 | 2.1 | - | 13.9 | 11.2 |
| Other robbery | - | - | 1.3 | 1.1 | 0.5 | 1.8 | 11.4 | 10.3 | 6.9 | 2.7 | 1.7 | - | - | 5.6 | 5.3 |
| Fraud | 3.1 | - | 4.1 | 4.7 | 2.7 | 2.1 | 4.2 | 3.4 | 1.0 | 0.5 | - | - | - | - | 2.7 |
| Break, enter and steal | 6.2 | 4.5 | 8.8 | 15.1 | 18.4 | 24.8 | 15.8 | 8.5 | 4.5 | 2.4 | 0.6 | 0.5 | - | 1.4 | 12.4 |
| Other steal | 9.3 | 23.9 | 22.6 | 22.2 | 20.0 | 9.9 | 4.0 | 1.8 | 0.8 | - | - | - | - | 6.9 | 8.0 |
| Driving/traffic | 15.6 | 19.4 | 15.1 | 14.9 | 14.6 | 11.5 | 4.6 | 3.0 | 1.3 | 0.5 | - | - | - | - | 7.0 |
| Offences against order | 50.0 | 17.9 | 11.3 | 11.4 | 7.8 | 6.8 | 1.0 | - | 0.2 | 0.3 | - | - | - | 1.4 | 4.0 |
| Breach of parole/licence ² | - | 19.4 | 15.1 | 7.8 | 7.5 | 15.0 | 5.2 | 0.3 | 0.3 | - | - | 0.5 | 2.3 | 1.4 | 5.9 |
| Drug offences | - | 1.5 | 2.2 | 2.8 | 4.5 | 10.1 | 13.5 | 16.0 | 24.9 | 24.5 | 12.2 | 11.7 | 15.9 | - | 12.4 |
| Other offences | 3.1 | - | 1.3 | 0.9 | 1.8 | 1.7 | 1.3 | 0.9 | 0.3 | - | - | - | - | 6.9 | 1.1 |
| TOTAL | 100 | 100 | 100 | 100 | 100 | 100 | 100 | 100 | 100 | 100 | 100 | 100 | 100 | 100 | 100 |

New definition of current episode for "Breach of parole/licence" inmates introduced in 1998. Episodes prior to the most recent reception are now excluded from the current episode.
 New category in 1998. Previously included in "Offences against order".

Table 6.2.2Most serious offence by aggregate sentence imposed -
Sentenced female inmates in full-time custody (percentage)

| Most serious offence ¹ | | | | | | | Aggregate | e sentenc | e | | | | | | TOTAL |
|---------------------------------------|--------------|-------------------|-------------------|-------------------|--------------------|------------------|------------------|------------------|-------------------|--------------------|--------------------|--------------|------|---------------------|-------|
| | < 1 month | 1 - < 3 months | 3 - < 6 months | 6 - < 9 months | 9 - < 12 months | 1 - < 2 years | 2 - < 5 years | 5 - < 7 years | 7 - < 10 years | 10 - < 15 years | 15 - < 20 years | 20+ years | Life | Forensic Patient | |
| Murder | - | - | - | - | - | - | - | - | 5.9 | 23.1 | 100.0 | 50.0 | - | - | 3.5 |
| Attempt murder | - | - | - | - | - | - | - | - | - | - | - | - | - | - | - |
| Conspiracy to murder | - | - | - | - | - | - | - | 3.6 | - | 7.7 | - | - | - | - | 0.5 |
| Manslaughter | - | - | - | - | - | - | - | 21.4 | 29.4 | 30.8 | - | - | - | - | 4.0 |
| Major assault | - | - | 3.1 | - | 6.8 | 5.7 | 2.1 | 3.6 | - | 7.7 | - | - | - | 25.0 | 3.5 |
| Other assault | 25.0 | 12.5 | 12.5 | - | 4.5 | 2.9 | 1.1 | 3.6 | - | - | - | - | - | - | 3.5 |
| Rape | - | - | - | - | - | - | - | - | - | - | - | - | - | - | - |
| Serious sexual assault | - | - | - | - | - | - | 2.1 | - | 5.9 | - | - | - | - | - | 0.8 |
| Incest/carnal knowledge | - | - | - | - | - | - | - | - | - | - | - | - | - | - | - |
| Indecent assault | - | - | - | - | - | - | - | - | - | - | - | - | - | - | - |
| Buggery/bestiality | - | - | - | - | - | - | - | - | - | - | - | - | - | - | - |
| Robbery major assault | - | - | - | 2.4 | - | 1.4 | 29.5 | 14.3 | 5.9 | - | - | - | - | - | 9.4 |
| Other robbery | - | - | - | - | 2.3 | 1.4 | 10.5 | 3.6 | 5.9 | - | - | - | - | 25.0 | 4.0 |
| Fraud | - | - | 9.4 | 9.5 | 9.1 | 7.1 | 10.5 | 3.6 | - | - | - | - | - | - | 7.2 |
| Break, enter and steal | - | 12.5 | 6.3 | 16.7 | 22.7 | 11.4 | 10.5 | 3.6 | - | - | - | - | - | 25.0 | 10.7 |
| Other steal | 50.0 | 50.0 | 25.0 | 38.1 | 22.7 | 15.7 | 5.3 | - | - | - | - | - | - | - | 15.5 |
| Driving/traffic | 12.5 | - | 3.1 | 7.1 | 9.1 | 8.6 | 4.2 | 3.6 | 5.9 | - | - | - | - | - | 5.6 |
| Offences against order | 12.5 | - | 9.4 | 7.1 | 4.5 | 7.1 | 1.1 | - | - | - | - | - | - | - | 4.0 |
| Breach of parole/licence ² | - | 25.0 | 25.0 | 14.3 | 9.1 | 21.4 | 6.3 | - | 5.9 | - | - | - | - | - | 11.3 |
| Drug offences | - | - | 6.3 | - | 9.1 | 17.1 | 11.6 | 39.3 | 29.4 | 30.8 | - | 50.0 | 100 | 25.0 | 14.2 |
| Other offences | - | - | - | 4.8 | - | - | 5.3 | - | 5.9 | - | - | - | - | - | 2.1 |
| TOTAL | 100 | 100 | 100 | 100 | 100 | 100 | 100 | 100 | 100 | 100 | 100 | 100 | 100 | 100 | 100 |

1. New definition of current episode for "Breach of parole/licence" inmates introduced in 1998. Episodes prior to the most recent reception are now excluded from the current episode.

2. New category in 1998. Previously included in "Offences against order".

| Most serious offence ¹ | | | | | | | Aggregat | e sentenc | е | | | | | | TOTAL |
|---------------------------------------|--------------|-------------------|-------------------|-------------------|--------------------|------------------|------------------|------------------|-------------------|--------------------|--------------------|--------------|------|---------------------|-------|
| | < 1 month | 1 - < 3 months | 3 - < 6 months | 6 - < 9 months | 9 - < 12 months | 1 - < 2 years | 2 - < 5 years | 5 - < 7 years | 7 - < 10 years | 10 - < 15 years | 15 - < 20 years | 20+ years | Life | Forensic Patient | |
| Murder | - | - | - | - | - | - | - | - | 0.3 | 10.2 | 56.7 | 75.0 | 76.4 | 28.9 | 6.2 |
| Attempt murder | - | - | - | - | - | - | 0.1 | 0.1 | 0.6 | 3.9 | 2.7 | 0.5 | 2.2 | 5.3 | 0.5 |
| Conspiracy to murder | - | - | - | - | - | - | 0.1 | 0.3 | 0.8 | 0.5 | 1.1 | - | - | - | 0.2 |
| Manslaughter | - | - | - | - | - | - | 0.8 | 3.7 | 5.5 | 8.1 | 3.2 | 2.1 | 1.1 | 1.3 | 1.9 |
| Major assault | 2.5 | 6.7 | 8.3 | 6.5 | 12.4 | 10.5 | 7.3 | 6.0 | 5.3 | 6.8 | 3.2 | 1.6 | 1.1 | 19.7 | 7.6 |
| Other assault | 12.5 | 6.7 | 8.6 | 10.3 | 8.4 | 2.3 | 1.3 | 1.3 | 2.1 | 0.8 | 0.5 | 1.6 | - | 1.3 | 3.5 |
| Rape | - | - | - | - | - | - | 0.1 | - | 0.2 | - | - | - | - | - | * |
| Serious sexual assault | - | - | - | - | - | 0.2 | 6.7 | 12.7 | 17.7 | 14.4 | 6.4 | 3.6 | - | 3.9 | 6.1 |
| Incest/carnal knowledge | - | - | - | - | - | 0.1 | 1.8 | 4.6 | 3.4 | 4.5 | 1.6 | - | - | - | 1.6 |
| Indecent assault | - | - | 0.6 | 0.8 | 0.5 | 1.1 | 1.7 | 1.7 | 1.0 | 0.3 | - | - | - | - | 1.0 |
| Buggery/bestiality | - | - | - | - | - | - | 0.4 | 0.9 | 1.9 | 1.3 | - | - | - | - | 0.5 |
| Robbery major assault | - | - | 0.6 | 0.2 | 0.2 | 1.6 | 18.4 | 24.3 | 20.7 | 18.1 | 10.7 | 2.1 | - | 13.2 | 11.1 |
| Other robbery | - | - | 1.1 | 1.0 | 0.7 | 1.8 | 11.4 | 10.0 | 6.9 | 2.6 | 1.6 | - | - | 6.6 | 5.3 |
| Fraud | 2.5 | - | 4.6 | 5.1 | 3.1 | 2.5 | 4.6 | 3.4 | 1.0 | 0.5 | - | - | - | - | 3.0 |
| Break, enter and steal | 5.0 | 5.3 | 8.6 | 15.2 | 18.7 | 23.7 | 15.4 | 8.3 | 4.3 | 2.4 | 0.5 | 0.5 | - | 2.6 | 12.3 |
| Other steal | 17.5 | 26.7 | 22.9 | 23.5 | 20.2 | 10.3 | 4.0 | 1.7 | 0.8 | - | - | - | - | 6.6 | 8.5 |
| Driving/traffic | 15.0 | 17.3 | 14.0 | 14.2 | 14.2 | 11.2 | 4.6 | 3.0 | 1.4 | 0.5 | - | - | - | - | 6.9 |
| Offences against order | 42.5 | 16.0 | 11.1 | 11.1 | 7.6 | 6.8 | 1.0 | - | 0.2 | 0.3 | - | - | - | 1.3 | 4.0 |
| Breach of parole/licence ² | - | 20.0 | 16.0 | 8.3 | 7.6 | 15.5 | 5.2 | 0.3 | 0.5 | - | - | 0.5 | 2.2 | 1.3 | 6.2 |
| Drug offences | - | 1.3 | 2.6 | 2.6 | 4.8 | 10.7 | 13.3 | 17.0 | 25.0 | 24.7 | 11.8 | 12.5 | 16.9 | 1.3 | 12.5 |
| Other offences | 2.5 | - | 1.1 | 1.2 | 1.7 | 1.6 | 1.5 | 0.9 | 0.5 | - | - | - | - | 6.6 | 1.2 |
| TOTAL | 100 | 100 | 100 | 100 | 100 | 100 | 100 | 100 | 100 | 100 | 100 | 100 | 100 | 100 | 100 |

Most serious offence by aggregate sentence imposed -All sentenced inmates in full-time custody (percentage) Table 6.2.3

New definition of current episode for "Breach of parole/licence" inmates introduced in 1998. Episodes prior to the most recent reception are now excluded from the current episode.
 New category in 1998. Previously included in "Offences against order".

| Most serious offence ¹ | | | | | | Aggre | gate sei | ntence (w | /eeks) | | | | | | TO | TAL |
|-----------------------------------|-----|------|-----|------|-----|-------|----------|-----------|--------|------|-----|-------|-----|------|-----|------|
| | 1. | - 20 | 21 | - 40 | 41 | - 60 | 61 | - 80 | 81 - | 100 | 101 | - 120 | 12 | 0 + | | |
| | No. | % | No. | % | No. | % | No. | % | No. | % | No. | % | No. | % | No. | % |
| Murder | - | - | - | - | - | - | - | - | - | - | - | - | - | - | - | - |
| Attempt murder | - | - | - | - | - | - | - | - | - | - | - | - | - | - | - | - |
| Conspiracy to murder | - | - | - | - | - | - | - | - | - | - | - | - | - | - | - | - |
| Manslaughter | - | - | - | - | - | - | - | - | - | - | 1 | 1.0 | 3 | 2.9 | 4 | 0.4 |
| Major assault | 14 | 10.5 | 38 | 11.2 | 23 | 14.4 | 17 | 15.6 | 1 | 4.2 | 13 | 13.3 | 12 | 11.4 | 118 | 12.2 |
| Other assault | 13 | 9.8 | 32 | 9.5 | 9 | 5.6 | 4 | 3.7 | - | - | 1 | 1.0 | 2 | 1.9 | 61 | 6.3 |
| Rape | - | - | - | - | - | - | - | - | - | - | - | - | - | - | - | - |
| Serious sexual assault | - | - | 1 | 0.3 | 1 | 0.6 | 1 | 0.9 | - | - | 8 | 8.2 | 6 | 5.7 | 17 | 1.8 |
| Incest/carnal knowledge | - | - | - | - | - | - | - | - | - | - | 1 | 1.0 | 2 | 1.9 | 3 | 0.3 |
| Indecent assault | 3 | 2.3 | 3 | 0.9 | 3 | 1.9 | 3 | 2.8 | - | - | 4 | 4.1 | 4 | 3.8 | 20 | 2.1 |
| Buggery/bestiality | - | - | - | - | - | - | - | - | - | - | 1 | 1.0 | 1 | 1.0 | 2 | 0.2 |
| Robbery major assault | - | - | 2 | 0.6 | - | - | 3 | 2.8 | 1 | 4.2 | 5 | 5.1 | 13 | 12.4 | 24 | 2.5 |
| Other robbery | 1 | 0.8 | 2 | 0.6 | 3 | 1.9 | 5 | 4.6 | 1 | 4.2 | 3 | 3.1 | 8 | 7.6 | 23 | 2.4 |
| Fraud | 9 | 6.8 | 33 | 9.8 | 8 | 5.0 | 9 | 8.3 | 1 | 4.2 | 7 | 7.1 | 11 | 10.5 | 78 | 8.1 |
| Break, enter and steal | 2 | 1.5 | 23 | 6.8 | 17 | 10.6 | 8 | 7.3 | - | - | 6 | 6.1 | 7 | 6.7 | 63 | 6.5 |
| Other steal | 14 | 10.5 | 27 | 8.0 | 17 | 10.6 | 11 | 10.1 | 3 | 12.5 | 3 | 3.1 | 8 | 7.6 | 83 | 8.6 |
| Driving/traffic | 46 | 34.6 | 130 | 38.5 | 57 | 35.6 | 24 | 22.0 | 7 | 29.2 | 16 | 16.3 | 4 | 3.8 | 284 | 29.4 |
| Offences against order | 25 | 18.8 | 29 | 8.6 | 8 | 5.0 | 3 | 2.8 | 2 | 8.3 | 4 | 4.1 | 1 | 1.0 | 72 | 7.4 |
| Breach of parole/licence | n/a | - | n/a | - | n/a | - | n/a | - | n/a | - | n/a | - | n/a | - | n/a | - |
| Drug offences | 4 | 3.0 | 9 | 2.7 | 11 | 6.9 | 20 | 18.3 | 8 | 33.3 | 23 | 23.5 | 22 | 21.0 | 97 | 10.0 |
| Other offences | 2 | 1.5 | 9 | 2.7 | 3 | 1.9 | 1 | 0.9 | - | - | 2 | 2.0 | 1 | 1.0 | 18 | 1.9 |
| TOTAL | 133 | 100 | 338 | 100 | 160 | 100 | 109 | 100 | 24 | 100 | 98 | 100 | 105 | 100 | 967 | 100 |

Table 6.3.1Most serious offence by aggregate sentence imposed -
Sentenced male inmates in periodic detention

| Most serious offence ¹ | Aggregate sentence (weeks) | | | | | | | | | то | TAL | | | | | |
|-----------------------------------|----------------------------|------|------|------|-----|------|-----|------|-----|-------|-----|-------|-----|------|-----|------|
| | 1- | 20 | 21 - | - 40 | 41 | - 60 | 61 | - 80 | 81 | - 100 | 101 | - 120 | 12 | 20 | | |
| | No. | % | No. | % | No. | % | No. | % | No. | % | No. | % | No. | % | No. | % |
| Murder | - | - | - | - | - | - | - | - | - | - | - | - | - | - | - | - |
| Attempt murder | - | - | - | - | - | - | - | - | - | - | - | - | - | - | - | - |
| Conspiracy to murder | - | - | - | - | - | - | - | - | - | - | - | - | - | - | - | - |
| Manslaughter | - | - | - | - | - | - | - | - | - | - | - | - | - | - | - | - |
| Major assault | 1 | 10.0 | 1 | 5.0 | 1 | 9.1 | 2 | 14.3 | - | - | 1 | 6.7 | - | - | 6 | 7.7 |
| Other assault | 2 | 20.0 | 2 | 10.0 | - | - | - | - | - | - | - | - | - | - | 4 | 5.1 |
| Rape | - | - | - | - | - | - | - | - | - | - | - | - | - | - | - | - |
| Serious sexual assault | - | - | - | - | - | - | - | - | - | - | - | - | - | - | - | - |
| Incest/carnal knowledge | - | - | - | - | - | - | - | - | - | - | - | - | - | - | - | - |
| Indecent assault | - | - | - | - | - | - | - | - | - | - | - | - | - | - | - | - |
| Buggery/bestiality | - | - | - | - | - | - | - | - | - | - | - | - | - | - | - | - |
| Robbery major assault | - | - | - | - | - | - | 1 | 7.1 | - | - | 1 | 6.7 | 2 | 33.3 | 4 | 5.1 |
| Other robbery | - | - | - | - | - | - | - | - | 1 | 50.0 | - | - | 1 | 16.7 | 2 | 2.6 |
| Fraud | - | - | 4 | 20.0 | 5 | 45.5 | 2 | 14.3 | - | - | 6 | 40.0 | 1 | 16.7 | 18 | 23.1 |
| Break, enter and steal | - | - | 2 | 10.0 | 1 | 9.1 | 2 | 14.3 | - | - | - | - | - | - | 5 | 6.4 |
| Other steal | 2 | 20.0 | 2 | 10.0 | 1 | 9.1 | 1 | 7.1 | - | - | 2 | 13.3 | - | - | 8 | 10.3 |
| Driving/traffic | 3 | 30.0 | 6 | 30.0 | 2 | 18.2 | 2 | 14.3 | - | - | - | - | - | - | 13 | 16.7 |
| Offences against order | 2 | 20.0 | 1 | 5.0 | 1 | 9.1 | 1 | 7.1 | - | - | - | - | 1 | 16.7 | 6 | 7.7 |
| Breach of parole/licence | n/a | - | n/a | - | n/a | - | n/a | - | n/a | - | n/a | - | n/a | - | n/a | - |
| Drug offences | - | - | 2 | 10.0 | - | - | 3 | 21.4 | 1 | 50.0 | 5 | 33.3 | 1 | 16.7 | 12 | 15.4 |
| Other offences | - | - | - | - | - | - | - | - | - | - | - | - | - | - | - | - |
| TOTAL | 10 | 100 | 20 | 100 | 11 | 100 | 14 | 100 | 2 | 100 | 15 | 100 | 6 | 100 | 78 | 100 |

Table 6.3.2Most serious offence by aggregate sentence imposed -
Sentenced female inmates in periodic detention

| Most serious offence ¹ | | | | | | Aggre | gate sei | ntence (w | veeks) | | | | | | T0 ⁻ | TAL |
|-----------------------------------|-----|------|-----|------|-----|-------|----------|-----------|--------|------|-----|-------|-----|------|-----------------|------|
| | 1- | - 20 | 21 | - 40 | 41 | - 60 | 61 | - 80 | 81 - | 100 | 101 | - 120 | 12 | 0 + | | |
| | No. | % | No. | % | No. | % | No. | % | No. | % | No. | % | No. | % | No. | % |
| Murder | - | - | - | - | - | - | - | - | - | - | - | - | - | - | - | - |
| Attempt murder | - | - | - | - | - | - | - | - | - | - | - | - | - | - | - | - |
| Conspiracy to murder | - | - | - | - | - | - | - | - | - | - | - | - | - | - | - | - |
| Manslaughter | - | - | - | - | - | - | - | - | - | - | 1 | 0.9 | 3 | 2.7 | 4 | 0.1 |
| Major assault | 15 | 10.5 | 39 | 10.9 | 24 | 14.0 | 19 | 15.4 | 1 | 3.8 | 14 | 12.4 | 12 | 10.8 | 124 | 11.9 |
| Other assault | 15 | 10.5 | 34 | 9.5 | 9 | 5.3 | 4 | 3.3 | - | - | 1 | 0.9 | 2 | 1.8 | 65 | 6.2 |
| Rape | - | - | - | - | - | - | - | - | - | - | - | - | - | - | - | - |
| Serious sexual assault | - | - | 1 | 0.3 | 1 | 0.6 | 1 | 0.8 | - | - | 8 | 7.1 | 6 | 5.4 | 17 | 1.6 |
| Incest/carnal knowledge | - | - | - | - | - | - | - | - | - | - | 1 | 0.9 | 2 | 1.8 | 3 | 0.3 |
| Indecent assault | 3 | 2.1 | 3 | 0.8 | 3 | 1.8 | 3 | 2.4 | - | - | 4 | 3.5 | 4 | 3.6 | 20 | 1.9 |
| Buggery/bestiality | - | - | - | - | - | - | - | - | - | - | 1 | 0.9 | 1 | 0.9 | 2 | 0.2 |
| Robbery major assault | - | - | 2 | 0.6 | - | - | 4 | 3.3 | 1 | 3.8 | 6 | 5.3 | 15 | 13.5 | 28 | 2.7 |
| Other robbery | 1 | 0.7 | 2 | 0.6 | 3 | 1.8 | 5 | 4.1 | 2 | 7.7 | 3 | 2.7 | 9 | 8.1 | 25 | 2.4 |
| Fraud | 9 | 6.3 | 37 | 10.3 | 13 | 7.6 | 11 | 8.9 | 1 | 3.8 | 13 | 11.5 | 12 | 10.8 | 96 | 9.2 |
| Break, enter and steal | 2 | 1.4 | 25 | 7.0 | 18 | 10.5 | 10 | 8.1 | - | - | 6 | 5.3 | 7 | 6.3 | 68 | 6.5 |
| Other steal | 16 | 11.2 | 29 | 8.1 | 18 | 10.5 | 12 | 9.8 | 3 | 11.5 | 5 | 4.4 | 8 | 7.2 | 91 | 8.7 |
| Driving/traffic | 49 | 34.3 | 136 | 38.0 | 59 | 34.5 | 26 | 21.1 | 7 | 26.9 | 16 | 14.2 | 4 | 3.6 | 297 | 28.4 |
| Offences against order | 27 | 18.9 | 30 | 8.4 | 9 | 5.3 | 4 | 3.3 | 2 | 7.7 | 4 | 3.5 | 2 | 1.8 | 78 | 7.5 |
| Breach of parole/licence | n/a | - | n/a | - | n/a | - | n/a | - | n/a | - | n/a | - | n/a | - | n/a | - |
| Drug offences | 4 | 2.8 | 11 | 3.1 | 11 | 6.4 | 23 | 18.7 | 9 | 34.6 | 28 | 24.8 | 23 | 20.7 | 109 | 10.4 |
| Other offences | 2 | 1.4 | 9 | 2.5 | 3 | 1.8 | 1 | 0.8 | - | - | 2 | 1.8 | 1 | 0.9 | 18 | 1.7 |
| TOTAL | 143 | 100 | 358 | 100 | 171 | 100 | 123 | 100 | 26 | 100 | 113 | 100 | 111 | 100 | 1045 | 100 |

Table 6.3.3Most serious offence by aggregate sentence imposed -
All sentenced inmates in periodic detention

MOST SERIOUS OFFENCE

NSW INMATE CENSUS 2001

| Most serious offence | | | | | | | Time in | custody 1 | | | | | | | TO | TAL |
|--------------------------|-------|-------|---------|--------|---------|--------|---------|-----------|----------|--------|---------|---------|---------|-------|------|------|
| | < 1 n | nonth | 1 - < 3 | months | 3 - < 6 | months | 6 - < 9 | months | 9 - < 12 | months | 1 - < 2 | 2 years | 2 - < 5 | years | | |
| | No. | % | No. | % | No. | % | No. | % | No. | % | No. | % | No. | % | No. | % |
| Murder | 7 | 1.7 | 8 | 2.1 | 17 | 5.7 | 24 | 17.3 | 16 | 21.3 | 29 | 26.1 | 11 | 26.2 | 112 | 7.7 |
| Attempt murder | 5 | 1.2 | 7 | 1.8 | 11 | 3.7 | 8 | 5.8 | 7 | 9.3 | 6 | 5.4 | 2 | 4.8 | 46 | 3.2 |
| Conspiracy to murder | - | - | - | - | 4 | 1.4 | - | - | - | - | 2 | 1.8 | 1 | 2.4 | 7 | 0.5 |
| Manslaughter | - | - | 2 | 0.5 | - | - | 1 | 0.7 | - | - | - | - | - | - | 3 | 0.2 |
| Major assault | 49 | 12.2 | 60 | 15.5 | 51 | 17.2 | 20 | 14.4 | 13 | 17.3 | 11 | 9.9 | - | - | 204 | 14.0 |
| Other assault | 52 | 12.9 | 53 | 13.7 | 19 | 6.4 | 8 | 5.8 | 3 | 4.0 | 3 | 2.7 | - | - | 138 | 9.5 |
| Rape | - | - | - | - | - | - | - | - | - | - | 1 | 0.9 | - | - | 1 | 0.1 |
| Serious sexual assault | 7 | 1.7 | 12 | 3.1 | 7 | 2.4 | 2 | 1.4 | 3 | 4.0 | 4 | 3.6 | 1 | 2.4 | 36 | 2.5 |
| Incest/carnal knowledge | 1 | 0.2 | - | - | 2 | 0.7 | 1 | 0.7 | - | - | - | - | - | - | 4 | 0.3 |
| Indecent assault | 2 | 0.5 | 3 | 0.8 | 3 | 1.0 | 1 | 0.7 | - | - | - | - | - | - | 9 | 0.6 |
| Buggery/bestiality | - | - | - | - | - | - | - | - | - | - | - | - | - | - | - | - |
| Robbery major assault | 19 | 4.7 | 44 | 11.3 | 50 | 16.9 | 15 | 10.8 | 8 | 10.7 | 3 | 2.7 | - | - | 139 | 9.6 |
| Other robbery | 26 | 6.5 | 23 | 5.9 | 33 | 11.1 | 10 | 7.2 | 1 | 1.3 | 2 | 1.8 | - | - | 95 | 6.5 |
| Fraud | 19 | 4.7 | 10 | 2.6 | 5 | 1.7 | 4 | 2.9 | 4 | 5.3 | 6 | 5.4 | - | - | 48 | 3.3 |
| Break, enter and steal | 60 | 14.9 | 69 | 17.8 | 38 | 12.8 | 9 | 6.5 | 3 | 4.0 | 1 | 0.9 | - | - | 180 | 12.4 |
| Other steal | 80 | 19.9 | 44 | 11.3 | 23 | 7.8 | 6 | 4.3 | 3 | 4.0 | 3 | 2.7 | 1 | 2.4 | 160 | 11.0 |
| Driving/traffic | 5 | 1.2 | 2 | 0.5 | 3 | 1.0 | - | - | - | - | - | - | - | - | 10 | 0.7 |
| Offences against order | 44 | 10.9 | 7 | 1.8 | 2 | 0.7 | 3 | 2.2 | 1 | 1.3 | 1 | 0.9 | - | - | 58 | 4.0 |
| Breach of parole/licence | n/a | - | n/a | - | n/a | - | n/a | - | n/a | - | n/a | - | n/a | - | n/a | - |
| Drug offences | 17 | 4.2 | 33 | 8.5 | 18 | 6.1 | 19 | 13.7 | 9 | 12.0 | 21 | 18.9 | 6 | 14.3 | 123 | 8.5 |
| Other offences | 9 | 2.2 | 11 | 2.8 | 10 | 3.4 | 8 | 5.8 | 4 | 5.3 | 18 | 16.2 | 20 | 47.6 | 80 | 5.5 |
| TOTAL | 402 | 100% | 388 | 100 | 296 | 100 | 139 | 100 | 75 | 100 | 111 | 100 | 42 | 100 | 1453 | 100 |

Table 6.4.1Most serious offence by time in custody -
Unsentenced male inmates in full-time custody

1. These statistics may include inmates who completed serving a sentence(s) for other offence(s) during the current imprisonment episode but remained in custody as an unsentenced inmate pending the outcome of other charges or awaiting deportation. The time spent in custody therefore includes any time served under sentence in the current episode.

| Most serious offence | | | | | | | Time in | custody 1 | | | | | | | TO | TAL |
|--------------------------|-------|-------|---------|--------|---------|--------|---------|-----------|----------|--------|---------|---------|---------|---------|-----|------|
| | < 1 m | nonth | 1 - < 3 | months | 3 - < 6 | months | 6 - < 9 | months | 9 - < 12 | months | 1 - < 2 | 2 years | 2 - < 5 | i years | | |
| | No. | % | No. | % | No. | % | No. | % | No. | % | No. | % | No. | % | No. | % |
| Murder | 2 | 3.3 | - | - | 2 | 8.3 | 1 | 14.3 | 2 | 66.7 | 2 | 33.3 | - | - | 9 | 6.3 |
| Attempt murder | - | - | - | - | - | - | - | - | - | - | 1 | 16.7 | - | - | 1 | 0.7 |
| Conspiracy to murder | - | - | - | - | - | - | - | - | - | - | - | - | - | - | - | - |
| Manslaughter | - | - | - | - | - | - | - | - | - | - | - | - | - | - | - | - |
| Major assault | 6 | 9.8 | 5 | 12.5 | 3 | 12.5 | - | - | - | - | - | - | - | - | 14 | 9.9 |
| Other assault | 4 | 6.6 | 6 | 15.0 | 3 | 12.5 | - | - | 1 | 33.3 | - | - | 1 | 100.0 | 15 | 10.6 |
| Rape | - | - | - | - | - | - | - | - | - | - | - | - | - | - | - | - |
| Serious sexual assault | - | - | - | - | - | - | - | - | - | - | - | - | - | - | - | - |
| Incest/carnal knowledge | - | - | - | - | - | - | - | - | - | - | - | - | - | - | - | - |
| Indecent assault | - | - | - | - | - | - | - | - | - | - | - | - | - | - | - | - |
| Buggery/bestiality | - | - | - | - | - | - | - | - | - | - | - | - | - | - | - | - |
| Robbery major assault | - | - | 5 | 12.5 | 5 | 20.8 | - | - | - | - | 1 | 16.7 | - | - | 11 | 7.7 |
| Other robbery | 3 | 4.9 | 2 | 5.0 | 2 | 8.3 | 4 | 57.1 | - | - | - | - | - | - | 11 | 7.7 |
| Fraud | 4 | 6.6 | 4 | 10.0 | 2 | 8.3 | 1 | 14.3 | - | - | - | - | - | - | 11 | 7.7 |
| Break, enter and steal | 12 | 19.7 | 5 | 12.5 | 6 | 25.0 | - | - | - | - | - | - | - | - | 23 | 16.2 |
| Other steal | 19 | 31.1 | 4 | 10.0 | - | - | - | - | - | - | - | - | - | - | 23 | 16.2 |
| Driving/traffic | - | - | - | - | - | - | - | - | - | - | - | - | - | - | - | - |
| Offences against order | 4 | 6.6 | 6 | 15.0 | 1 | 4.2 | - | - | - | - | - | - | - | - | 11 | 7.7 |
| Breach of parole/licence | n/a | - | n/a | - | n/a | - | n/a | - | n/a | - | n/a | - | n/a | - | n/a | - |
| Drug offences | 6 | 9.8 | 2 | 5.0 | - | - | 1 | 14.3 | - | - | 1 | 16.7 | - | - | 10 | 7.0 |
| Other offences | 1 | 1.6 | 1 | 2.5 | - | - | - | - | - | - | 1 | 16.7 | - | - | 3 | 2.1 |
| TOTAL | 61 | 100 | 40 | 100 | 24 | 100 | 7 | 100 | 3 | 100 | 6 | 100 | 1 | - | 142 | 100 |

Table 6.4.2Most serious offence by time in custody -
Unsentenced female inmates in full-time custody

1. These statistics may include inmates who completed serving a sentence(s) for other offence(s) during the current imprisonment episode but remained in custody as an unsentenced inmate pending the outcome of other charges or awaiting deportation. The time spent in custody therefore includes any time served under sentence in the current episode.

| Most serious offence | Time in custody 1 | | | | | | | | | TO | TAL | | | | | |
|--------------------------|-------------------|-------|---------|--------|---------|--------|---------|--------|----------|--------|---------|---------|---------|-------|------|------|
| | < 1 n | nonth | 1 - < 3 | months | 3 - < 6 | months | 6 - < 9 | months | 9 - < 12 | months | 1 - < 2 | 2 years | 2 - < 5 | years | | |
| | No. | % | No. | % | No. | % | No. | % | No. | % | No. | % | No. | % | No. | % |
| Murder | 9 | 1.9 | 8 | 1.9 | 19 | 5.9 | 25 | 17.1 | 18 | 23.1 | 31 | 26.5 | 11 | 25.6 | 121 | 7.6 |
| Attempt murder | 5 | 1.1 | 7 | 1.6 | 11 | 3.4 | 8 | 5.5 | 7 | 9.0 | 7 | 6.0 | 2 | 4.7 | 47 | 2.9 |
| Conspiracy to murder | - | - | - | - | 4 | 1.3 | - | - | - | - | 2 | 1.7 | 1 | 2.3 | 7 | 0.4 |
| Manslaughter | - | - | 2 | 0.5 | - | - | 1 | 0.7 | - | - | - | - | - | - | 3 | 0.2 |
| Major assault | 55 | 11.9 | 65 | 15.2 | 54 | 16.9 | 20 | 13.7 | 13 | 16.7 | 11 | 9.4 | - | - | 218 | 13.7 |
| Other assault | 56 | 12.1 | 59 | 13.8 | 22 | 6.9 | 8 | 5.5 | 4 | 5.1 | 3 | 2.6 | 1 | 2.3 | 153 | 9.6 |
| Rape | - | - | - | - | - | - | - | - | - | - | 1 | 0.9 | - | - | 1 | 0.1 |
| Serious sexual assault | 7 | 1.5 | 12 | 2.8 | 7 | 2.2 | 2 | 1.4 | 3 | 3.8 | 4 | 3.4 | 1 | 2.3 | 36 | 2.3 |
| Incest/carnal knowledge | 1 | 0.2 | - | - | 2 | 0.6 | 1 | 0.7 | - | - | - | - | - | - | 4 | 0.3 |
| Indecent assault | 2 | 0.4 | 3 | 0.7 | 3 | 0.9 | 1 | 0.7 | - | - | - | - | - | - | 9 | 0.6 |
| Buggery/bestiality | - | - | - | - | - | - | - | - | - | - | - | - | - | - | - | - |
| Robbery major assault | 19 | 4.1 | 49 | 11.4 | 55 | 17.2 | 15 | 10.3 | 8 | 10.3 | 4 | 3.4 | - | - | 150 | 9.4 |
| Other robbery | 29 | 6.3 | 25 | 5.8 | 35 | 10.9 | 14 | 9.6 | 1 | 1.3 | 2 | 1.7 | | - | 106 | 6.6 |
| Fraud | 23 | 5.0 | 14 | 3.3 | 7 | 2.2 | 5 | 3.4 | 4 | 5.1 | 6 | 5.1 | - | - | 59 | 3.7 |
| Break, enter and steal | 72 | 15.6 | 74 | 17.3 | 44 | 13.8 | 9 | 6.2 | 3 | 3.8 | 1 | 0.9 | - | - | 203 | 12.7 |
| Other steal | 99 | 21.4 | 48 | 11.2 | 23 | 7.2 | 6 | 4.1 | 3 | 3.8 | 3 | 2.6 | 1 | 2.3 | 183 | 11.5 |
| Driving/traffic | 5 | 1.1 | 2 | 0.5 | 3 | 0.9 | - | - | - | - | - | - | - | - | 10 | 0.6 |
| Offences against order | 48 | 10.4 | 13 | 3.0 | 3 | 0.9 | 3 | 2.1 | 1 | 1.3 | 1 | 0.9 | - | - | 69 | 4.3 |
| Breach of parole/licence | n/a | - | n/a | - | n/a | - | n/a | - | n/a | - | n/a | - | n/a | - | n/a | - |
| Drug offences | 23 | 5.0 | 35 | 8.2 | 18 | 5.6 | 20 | 13.7 | 9 | 11.5 | 22 | 18.8 | 6 | 14.0 | 133 | 8.3 |
| Other offences | 10 | 2.2 | 12 | 2.8 | 10 | 3.1 | 8 | 5.5 | 4 | 5.1 | 19 | 16.2 | 20 | 46.5 | 83 | 5.2 |
| TOTAL | 463 | 100 | 428 | 100 | 320 | 100 | 146 | 100 | 78 | 100 | 117 | 100 | 43 | 100 | 1595 | 100 |

Table 6.4.3Most serious offence by time in custody -
All unsentenced inmates in full-time custody

1. These statistics may include inmates who completed serving a sentence(s) for other offence(s) during the current imprisonment episode but remained in custody as an unsentenced inmate pending the outcome of other charges or awaiting deportation. The time spent in custody therefore includes any time served under sentence in the current episode.

Section 7

POPULATION TRENDS

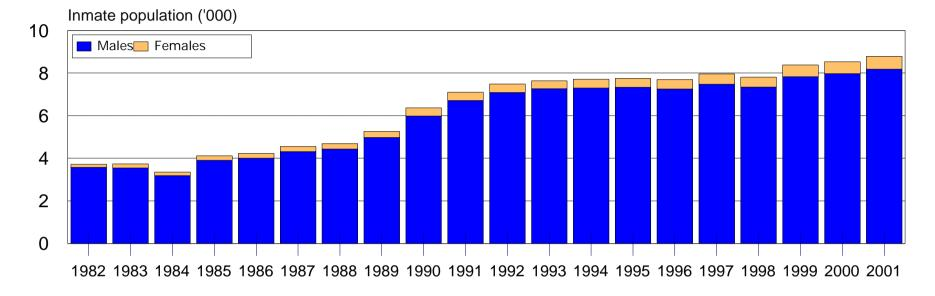
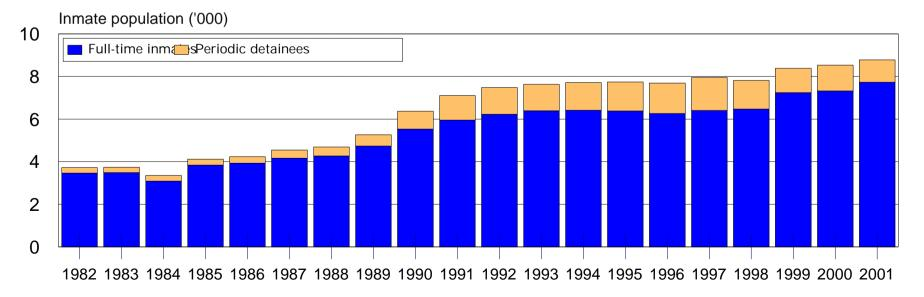


Figure 1: Trends in the gender of the inmate population (includes periodic detainees) as at the 30th June each year

Figure 2: Trends in the inmate custodial program (includes periodic detainees) as at the 30th June each year



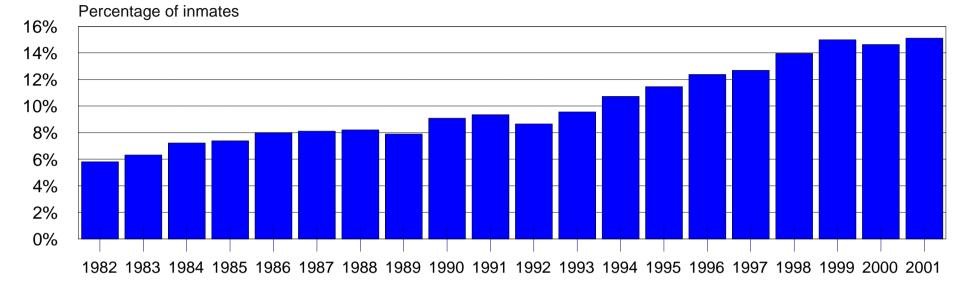
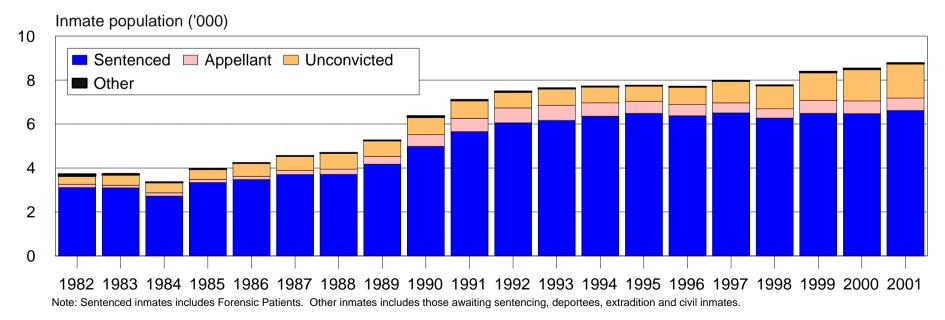


Figure 3: Trends in the Aboriginal/Torres Strait Islander status of inmates (includes periodic detainees) as at the 30th June each year

Figure 4: Trends in the legal status of inmates (includes periodic detainees) as at the 30th June each year



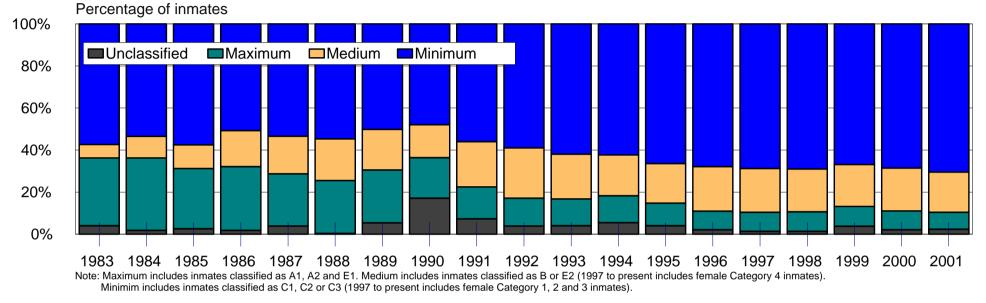
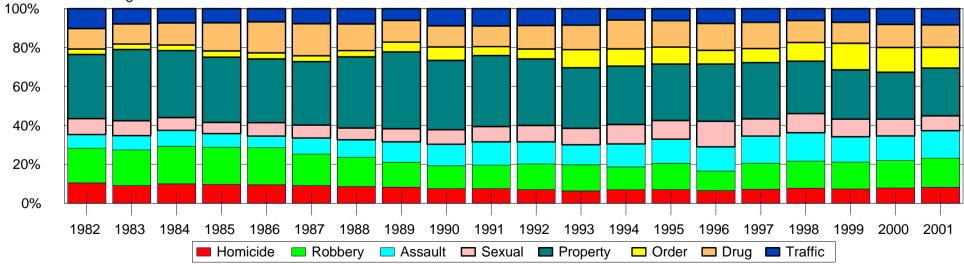


Figure 5: Trends in the security classification of convicted inmates (excludes periodic detainees) as at the 30th June each year

Figure 6: Trends in most serious offence* (includes periodic detainees) as at the 30th June each year



Percentage of inmates

* New counting rule for most serious offence for "breach of parole/licence" inmates was introduced in 1998. See explanatory note (j).

| Year | Non-Ab | original | Aborigi | inal/TSI | Unkr | iown | All inr | nates |
|------|--------|----------|---------|----------|--------|------|---------|-------|
| | Number | % | Number | % | Number | % | Number | % |
| 1982 | 3476 | 93.5% | 216 | 5.8% | 27 | 0.7% | 3719 | 100% |
| 1983 | 3394 | 90.9% | 236 | 6.3% | 103 | 2.8% | 3733 | 100% |
| 1984 | 3047 | 90.8% | 242 | 7.2% | 65 | 1.9% | 3354 | 100% |
| 1985 | 3726 | 90.5% | 304 | 7.4% | 85 | 2.1% | 4115 | 100% |
| 1986 | 3763 | 89.0% | 338 | 8.0% | 129 | 3.1% | 4230 | 100% |
| 1987 | 4105 | 90.2% | 369 | 8.1% | 77 | 1.7% | 4551 | 100% |
| 1988 | 4097 | 87.3% | 385 | 8.2% | 209 | 4.5% | 4691 | 100% |
| 1989 | 4839 | 92.0% | 415 | 7.9% | 7 | 0.1% | 5261 | 100% |
| 1990 | 5510 | 86.5% | 579 | 9.1% | 278 | 4.4% | 6367 | 100% |
| 1991 | 6069 | 85.4% | 664 | 9.3% | 370 | 5.2% | 7103 | 100% |
| 1992 | 6740 | 90.0% | 648 | 8.7% | 97 | 1.3% | 7485 | 100% |
| 1993 | 6809 | 89.2% | 729 | 9.6% | 94 | 1.2% | 7632 | 100% |
| 1994 | 6828 | 88.5% | 827 | 10.7% | 56 | 0.7% | 7711 | 100% |
| 1995 | 6754 | 87.2% | 888 | 11.5% | 107 | 1.4% | 7749 | 100% |
| 1996 | 6598 | 85.8% | 952 | 12.4% | 141 | 1.8% | 7691 | 100% |
| 1997 | 6817 | 85.7% | 1010 | 12.7% | 130 | 1.6% | 7957 | 100% |
| 1998 | 6676 | 85.5% | 1090 | 14.0% | 44 | 0.6% | 7810 | 100% |
| 1999 | 7100 | 84.7% | 1257 | 15.0% | 25 | 0.3% | 8382 | 100% |
| 2000 | 7234 | 84.8% | 1248 | 14.6% | 50 | 0.6% | 8532 | 100% |
| 2001 | 7371 | 84.0% | 1327 | 15.1% | 82 | 0.9% | 8780 | 100% |

Table 7.1Trends in the Aboriginality status of inmates; 1982 to 2001All inmates (including periodic detainees)

| Year | Ма | les | Fem | ales | All inmates | | | |
|------|--------|-------|--------|-------|-------------|------|--|--|
| | Number | % | Number | % | Number | % | | |
| 1982 | 210 | 97.2% | 6 | 2.8% | 216 | 100% | | |
| 1983 | 226 | 95.8% | 10 | 4.2% | 236 | 100% | | |
| 1984 | 234 | 96.7% | 8 | 3.3% | 242 | 100% | | |
| 1985 | 294 | 96.7% | 10 | 3.3% | 304 | 100% | | |
| 1986 | 325 | 96.2% | 13 | 3.8% | 338 | 100% | | |
| 1987 | 350 | 94.9% | 19 | 5.1% | 369 | 100% | | |
| 1988 | 358 | 93.0% | 27 | 7.0% | 385 | 100% | | |
| 1989 | 382 | 92.0% | 33 | 8.0% | 415 | 100% | | |
| 1990 | 543 | 93.8% | 36 | 6.2% | 579 | 100% | | |
| 1991 | 613 | 92.3% | 51 | 7.7% | 664 | 100% | | |
| 1992 | 599 | 92.4% | 49 | 7.6% | 648 | 100% | | |
| 1993 | 685 | 94.0% | 44 | 6.0% | 729 | 100% | | |
| 1994 | 764 | 92.4% | 63 | 7.6% | 827 | 100% | | |
| 1995 | 831 | 93.6% | 57 | 6.4% | 888 | 100% | | |
| 1996 | 878 | 92.2% | 74 | 7.8% | 952 | 100% | | |
| 1997 | 934 | 92.5% | 76 | 7.5% | 1010 | 100% | | |
| 1998 | 994 | 91.2% | 96 | 8.8% | 1090 | 100% | | |
| 1999 | 1145 | 91.1% | 112 | 8.9% | 1257 | 100% | | |
| 2000 | 1139 | 91.3% | 109 | 8.7% | 1248 | 100% | | |
| 2001 | 1189 | 89.6% | 138 | 10.4% | 1327 | 100% | | |

Table 7.2Trends in the Aboriginal and Torres Strait Islander inmate population as at 30th June;1982 to 2001 - All inmates (including periodic detainees)

Note: Does not include inmates with an "unknown" Aboriginality status.

APPENDIX

APPENDIX: MOST SERIOUS OFFENCE CLASSIFICATION

Offence categories and descriptions are based on the New South Wales Classification of Offences and of Care and Protection Orders for Children (Second Revision)

| Category | Description |
|------------------|--|
| MURDER | - Murder, accessory before the fact to murder |
| ATTEMPT MURDER | - Attempted murder |
| CONSPIRACY TO MU | IRDER - Conspire to commit murder |
| MANSLAUGHTER | - Manslaughter (other than by driving) |
| MAJOR ASSAULT | Major assault - eg. malicious wounding, AOABH, GBH Grievous bodily harm with intent to have sexual intercourse with third person, present or nearby Actual bodily harm (ABH) threaten/intent to have sexual intercourse with third person |
| OTHER ASSAULT | Minor assault - eg. assault police / child / female/ common Assault of unspecified nature Endangering person on railways Arson of building or vehicle, person therein Other acts endangering life or likely to cause serious bodily harm Cruelty to or neglect (including abandonment) of children Abduction and kidnapping Procuring an abortion Other assault not elsewhere classified |
| RAPE | - Rape - eg. ravish, carnally know - Attempted rape - eg. assault with intent to rape |
| SERIOUS SEXUAL A | Grievous bodily harm with intent to have sexual intercourse Actual bodily harm (ABH) threaten/intent to have sexual intercourse Sexual intercourse without consent with person 16 years of age or over Sexual intercourse without consent with person under 16 years |

- Incest e.g. carnal knowledge daughter 16-17, attempt
 Under 10 years of age eg. carnal knowledge, assault intent carnal knowledge
 Other carnal knowledge

Description

INDECENT ASSAULT

Category

- Indecent assault on female

- Indecent assault on person or act of indecency (Section 61)
- Indecent assault on or act with male excluding buggery

BUGGERY/BESTIALITY

- Buggery and bestiality
- Procuring or soliciting male for commission of unnatural act
- Other- (including Necrophilia)

ROBBERY WITH MAJOR ASSAULT

- With major assault - e.g. armed robbery

OTHER ROBBERY

- With minor assault eg. assault and rob
- Unspecified whether major or minor assault eg. conspiracy to robbery
- Extortion eg. demand money or property with menace
- Blackmail

FRAUD

- Offences against the currency
- Forgery and uttering, not elsewhere contained
- Passing valueless cheques
- Fraud, not elsewhere contained eg. false pretences, imposition

BREAK, ENTER AND STEAL

- Break, enter and steal

OTHER STEAL

- Misappropriation eg. embezzlement
- Larceny of boats
- Larceny of motor vehicles
- Larceny of other vehicles
- Steal from the person
- Stealing, not elsewhere contained eg. larceny
- Unlawful possession of property eg. goods in custody
- Receiving
- Injury to animals
- Arson (person not therein)
- Other injury to property

DRIVING/ TRAFFIC

- Driving occasioning death
- Driving occasioning injury
- Driving under the influence of alcohol or drugs
- Aid and abet driving under influence of alcohol or drugs
- Refuse breath test for alcohol
- Dangerous driving
- Negligent driving
- Failing to stop after an accident

Category

Description

DRIVING/ TRAFFIC (continued)

- Driving whilst license suspended etc.
- Driving without a license
- Fail to carry licence or otherwise part with license
- Other licence offence including fraudulently applying for or obtaining a licence whilst disqualified
- Offences relating to road-worthiness of vehicle
- Offences relating to transport of goods by road
- Parking offences
- Offences by pedestrians
- Other driving/traffic offences

OFFENCES AGAINST GOOD ORDER

- Accessory after the fact
- Breach of conditions of release or recognizance (excluding parole/licence)
- Bail offences
- Contempt of court including fail to comply with court order / community service order
- Escape lawful custody including fail to report to P.D.C.
- Fail to comply with maintenance order
- Perjury, bribery and like offences
- Resisting arrest or incite thereto
- Treason or sedition
- Trespassing and like offences
- Unlawful assembly and related offences
- Pronounced to be habitual criminal
- Other offences against good order

BREACH OF PAROLE / LICENCE

- Breach of conditions of parole / licence

DRUG OFFENCES

- Use, etc. or possession
- Obtaining by forgery or false representation
- Selling
- Importing or exporting
- Making e.g. cultivate
- Other drug offences

OTHER OFFENCES

- Soliciting or loitering by prostitute
- Procuring
- Other offences relating to prostitution
- Offences relating to sale, possession, etc. of poisons and restricted substances, not elsewhere contained
- Drunkenness
- Language, obscene, threatening or abusive
- Other offensive behaviour offence
- Found with intent to commit an offence, not elsewhere contained
- Consorting
- Vagrancy
- Environmental offences
- Betting and gaming offences
- Bigamy
- Evade fare
- Offences against liquor laws

Description

OTHER OFFENCES (continued)

Category

- Unlawful importation or exportation of goods, not elsewhere contained:
- Pistols and firearms
- Other weapons or dangerous articles
- Other unlawful possession of weapons
- Prohibited migrant
- Other offences not elsewhere classified

OFFENCES RELATED TO THE CARE AND PROTECTION OF CHILDREN

- No fixed place of abode
- Destitute
- Exposed to moral danger
- Improper
- Incompetent
- Orders arising from neglect of child
- Absconding from custody
- Breach of probation conditions
- Truancy
- Uncontrollable
- Drug involvement proceeding under Child Welfare Act
- Other orders arising from the conduct of child
- Offence not known